

TWSE 3055

Annual Report 2022

Spirox Corporation

Publication Date: April 23rd, 2023

Spirox Website: www.spirox.com Taiwan Securities Exchange Market Observation Post System: mops.twse.com.tw

1. Spokesperson and acting spokesperson

Spokesperson: Name: Noelle Ni Title: Special assistant Tel: (03)573-8099 Email:noelle_ni@spirox.com

Acting spokesperson: Name: Neil Chen Title: Senior Manager, Financial Department Tel: (03)573-8099 Email:neil_chen@spirox.com

2. Address and contact number of headquarter, branches and factory

Headquarter : Address: No. 95, Shuiyuan St., East Dist., Hsinchu City Tel: (03)573-8099 Branchs and Factory: None

3. Stock registration agent

Company: Capital Securities Corporation Registrar Agency Department Address: B2 Floor, No. 97, Sec. 2, Dunhua S. Rd., Da'an Dist., Taipei City, Taiwan, R.O.C. Website:https://www.capital.com.tw Tel: (02)2702-3999

4. Certified public accountants for the current fiscal year

Name: Kuan-Chao Lin, Ming-Yu Wen Company: Address:4F, No. 118, Xingshan Rd, Neihu Dist, Taipei City, Taiwan, R.O.C. Website:http://www.pkf.com.tw Tel: (02)8792-2628

5. Exchange Houses where Overseas Securities are Listed: None

6. Company Website: http://www.spirox.com

Spirox Corporation Content Table of 2022 Annual Report

I.	Letter to Shareholders1
II.	Company Profile
	2.1 Date of Incorporation
	2.2 Company History
III.	Corporate Governance Report
	3.1 Organization
	3.2 Information of Directors, President, Vice Presidents, Division Directors and the Heads of
	Branch Units
	3.3 Remuneration of Directors, President and Vice Presidents in the Most Recent Year15
	3.4 Implementation of Corporate Governance
	3.5 Information Regarding the Company's Independent Auditors' Fees
	3.6 Information Regarding Change of Independent Auditors
	3.7 The Chairman, President, Chief Financial or Accounting Officers of the Compeny who Holds
	Position in the Business under the Commissioned CPA Firm or Its Affiliates in the Most Recent
	Year51
	3.8 Change of Transfer and Pledge in Shareholding of Directors, Managerial Officers and
	Shareholders Holding than 10% of The Shares Up to the Date of Publication of the Annual
	Report
	3.9 Information on Shareholders among the Top 10 by Proportion of Shareholding Who Are
	Related Parties to One Another or Spouse, Kindred within 2 nd Degree of Kinship
	3.10 Quantity of Shareholdings of the Same Investee by the Company and Directors, Managerial
	Officers, and Direct or Indirect Subsidiaries in Proportion to the Combined Holdings of All,
	and Combined to Calculate the Proportion of Overall Shareholding
IV.	Capital Overview
	4.1 Capital and Shares
	4.2 Bonds
	4.3 Preferred Stock
	4.4 Global Depository Receipts
	4.5 Employee Stock Options
	4.6 Restricted Stock Awards
	4.7 New Shares Issuance in Connection with Mergers and Acquisitions
	4.8 Financing Plans and Implementation
V.	Operational Highlights
	5.1 Business Activities
	5.2 Market and Sales & Production Overview
	5.3 Human Resourses Information
	5.4 Environmental Protection Expenditure
	5.5 Labor-management Relations
	5.6 Information Security Management
	5.7 Important Contracts

VI. I	Fina	ancial Information
6	5.1	Condensed Balance Sheets and Statements of Comprehensive Income for the Past 5 Fiscal
		Years with the Name of the Certified Public Accountant and Auditor's Opinion Given
		thereby
6	5.2	Financial Analysis for the Past 5 Fiscal Years
		Audit Committee's Review Report for the Most Recent Year
6	5.4	The Most Recent Year's CPA Audited and Certificated Consilidated Financial Reports87
6	5.5	The Most Recent Year's CPA Audited and Certificated Parent Company Only Financial
		Reports
6		The Impact on the Company's Financial Status in Cases Where the Company or Its Affiffiliates
		Have Financial Difficulties
VII.F	Rev	iew of Financial Status, Operating Results, and Risk Management
		Analysis of Financial Status
		Analysis of Operation Results
		Analysis of Cash Flow90
		Impacts of Major Capital Expenditures on Finance and Business in the Most Recent Year90
7		Investment Policy in Recent Year, Main Causes for Profits or Losses, Improvement Plans and
		the Investment Plans for the Coming Year
		Analysis of Risk Management91
7	7.7	Other Important Matters
		ecial Disclosure94
		Summary of Affiliated Companies94
2	8.2	Private Placement Securities in the Most Recent Year and Up to the Date of Publication of the
		Annual Report
2	8.3	Subsidiaries' Holding or Disposal of the Company's Shares in the Most Recent Year and Up to
		the Date of Publication of the Annual Report97
1	8.4	Other Necessary Supplement
1	8.5	Any Matter Which Has a Significant Impact on Shareholders Equity or the Price for the
		Securities Referred to Article 36, Paragraph 3, Subparagraph 2 of Securities and Exchange
		Act

I. Letter to Shareholders

Dear ladies and gentlemen,

In the year 2002, under the impact of the global COVID-19 pandemic, the China–United States trade war, geopolitical tensions, resistance to inflation, and supply chain bottlenecks, to respond to the economic instability caused by the regional economics situation of the demand of semi-conductors and the transformation to local production, Spirox (the Company) has adjusted its operational strategy to expand its revenue and create profit growth according to the change. In the future, Spirox will continuously strive to create competitive advantages to increase revenue, maintain sustainable business development, and protect the interests of shareholders.

In 2022, the consolidated revenue was NTD 1,914,645 thousand, with a net profit after tax of NTD 256,715 thousand. The net profit after tax attributable to the owner of the parent company was NTD 240,156 thousand, with an earnings per share of NTD 2.14.

Spirox has a comprehensive distribution channel and a professional testing application technology team. Under the product line and integrated services, the Company successfully launched a fully automatic IQC inspection system for high-quality image wafer inspection and integrating with SEMICS OPUS prober in the fourth quarter of 2022. In addition, through TASMIT's AOI wafer defect inspection equipment, based on silicon wafer defect inspection foundation, the Company has expanded cooperation with the emerging digital optical brand Southport Co. in the compound semiconductor market field, taking the lead in jointly building an "advanced optical material inspection laboratory" to provide professional optical inspection services, and is expected to launch a wafer defect inspection system in the third quarter of 2023, entering the third-generation semiconductor field. In the field of failure analysis, the Company cooperates with HAMAMATSU to provide semiconductor customers with failure point positioning and has become the largest brand in this field. The Company also cooperates with TESCAN, a globally renowned brand in the electronic microscope analysis industry, to provide customers with a one-stop solution for semiconductor all-round process quality inspection, from electrical parameter measurement analysis, light spots positioning to physical defect observation and analysis. In addition to the complete NI RF testing solution, the Company also actively develops testing solutions, providing a one-stop solution for semiconductor all-round testing which includes logic ICs, mixed-signal ICs, memory IC, display driver IC, MEMS sensor, and IC power modules through integrating SEMICS OPUS serial prober, IC handler, IC test handler with Wintest display driver, and ShibaSoku high-power semiconductor testing system. In December 2022, the Company's subsidiary, Bright Future Cayman Limited, cashed out its entire shareholding of 75.59% in VESP Technology (Hefei) Co., Ltd, which is a capital-intensive IC verification services company, and the subsidiary Spirox Cayman Corporation cashed out its entire shareholding of 44.79% in Maximo Trading (Shanghai) Co., Ltd., which is a fast-moving consumer goods agency, to adjust the operation mode and increase the gross profit contribution of the Company's product and shareholder equity return. In the future, the Company will focus on providing a more complete distribution channels and the service of overall solutions for the semiconductor supply chain.

The emerging application markets such as 5G, AI, high-performance computing, Internet of Things (IoT), automotive electronics, and so on, various cloud storage and metaverse applications continue to flourish. The semiconductor silicon and compound materials contained in related electronic products and modules will continuously increase, injecting momentum into the long-term demand side of the semiconductor packaging and testing industry. According to a survey by TrendForce, a global market research firm, the first quarter of 2023 will be the bottom of the year for the technology industry's operations, and the most severe inventory adjustment period. Subsequently, benefited from the recovery in demand, inventory adjustment will come to an end and there is a chance for sequential quarter growth. Due to the full reopening of the pandemic control measures in China, the Chinese market is expected to recover early after the adjustment period in the first quarter of 2023, which is possibly related to the inventory reduction in the global semiconductor and electronics upstream and downstream supply chain, and accelerates the fall to the bottom. The Company still holds a cautious but optimistic attitude towards the semiconductor market.

Furthermore, Spirox will continuously develop the agency products that meet the Company's operational needs, help customers reduce production costs and improve capacity readiness to enhance the service capabilities in providing total solutions. The Company will provide a more comprehensive distribution channel and higher value-added services on the semiconductor supply chain to demonstrate Spirox team's service and value of "Delivering Smarter Solution."

In the future, Spirox will continue to enhance operational efficiency in response to global political and economic trends and the rapid changes in the semiconductor market to achieve corporate sustainable operations and stable profit growth. Despite the challenges and experiences of changing agency lines, Spirox will continuously grow and thrive to create higher corporate value while fulfilling its corporate responsibility to thank all shareholders for their full support of Spirox.

Wish you good health and all the best.

Chairman Peter Chin

II. Company Profile

2.1 Date of Incorporation The Company was founded on December 11, 1987.

2.2	Company	History

December 1987	The Company was founded with paid-in capital of NTD 5 million.
July 1990	Company's location was moved to 2F., No. 402, Sec. 1, Guangfu Rd., East Dist.,
5	Hsinchu City.
April 1992	Company's location was moved to 6F1, No. 69, Ziyou Rd., East Dist., Hsinchu
-	City.
January 1994	With the purpose of providing clients with test solutions, the test application
	department was founded to provide clients with various consultancy and testing
	program applications, research and development required for integrated circuit
	testing.
September 1994	Kaohsiung office was established.
January 1997	Singapore branch was founded.
January 1999	The subsidiary Fortune Technologies Corporation was founded.
March 1999	Training & Demo Center was established.
January 2000	To provide clients with the total solution and enhance service quality, the
	Company expanded the original test application department into the Test
	Application R&D Center and Testing & Training Center. Moreover, the Testing
	Information R&D Center was established to provide the total solution for the
	semiconductor back-end process, packaging and testing.
August 2000	Chupei R&D Center was established to continuously develop the technologies for
	advanced testing such as the relevant equipment, productivity, yield rate
1 0000	improvement, localization and system.
June 2002	The Investment Commission approved the investment project in China to
Santanahan 2002	establish Spirox Technologies (Shanghai) Corporation.
September 2002 December 2002	The Securities & Futures Institute approved the listing. The Company was officially listed on the Taiwan Stock Exchange.
September 2002	The merger with Spirox Systems Corporation was completed and 5,544,241 new
September 2005	shares for capital increase were issued.
December 2003	Hsinchu Science Park Branch was established and re-allocated the Chupei R&D
Determoer 2003	Center to Hsinchu Science Park Branch.
February 2004	Tainan Science Park Branch was established.
February 2004	IC Verification Center was established.
January 2005	Spirox Educational Foundation was established to sponsor the social welfare and
· ····································	education campaign.
May 2005	The Company moved to No. 95, Shuiyuan St., East Dist., Hsinchu City.
June 2005	The subsidiary Credence-Spirox Integration Corporation (CSIC) was established.
November 2005	Fortune Technologies (Shanghai) Corporation was founded.
December 2006	Malaysia office was established.
December 2007	20th anniversary of the Company, remarked by the host of the industrial forum to
	address "Strategic Value for High-tech Industries".
April 2008	The Investment Commission approved the capital increase in China, USD 2
	million and USD 5 million of capital increase respectively funded to Spirox
	(Shanghai) Corporation and Fortune Technologies (Shanghai) Corporation.
June 2008	To elevate the return on equity, the shareholders' meeting approved the capital
	reduction of NTD 837,516,110.
October 2009	Taipei office was established, to distribute a broad portfolio of Tektronix Test and
	Measurement Instruments in Taiwan.
May 2011	The Chairman and Presidnet, David Hsu, resigned from the Board of Directors on
	April 27, 2011 due to the initiation of inheritance and re-building. The
	Vice-Chairman Chun-Liang, Huang took over the Chairman and President, and
	the general manager of the Semiconductor and Optoelectronics Business Unit
	Chien-Chang, Wu was promoted to Vice-Chairman. Meanwhile, the Board of

	Directors invited David Hsu to serve as the Honorary Chairman and Chief
August 2011	Strategic Investment Officer, which come into effect on May 18, 2011. To protect corporate credit and shareholders' equity and interests, the Board of Directors resolved to repurchase shares.
October 2011	The Company re-invested in the products, introduced by Infinet Technology Ltd.,
December 2011	of Agilent and Fluke, the leading manufacturers of measuring instruments. The Company established the strategic partnership with Delta Design Inc. and Rasco GmbH (Delta–Rasco), the global leading manufacturer of testing
February 2012	equipment. The registration cancellation of treasury stock was completed and the capital reduction was NTD35.06 million. The paid-in capital after capital reduction was NTD 1,305,947,550.
July 2013	The Chairman and general manager Chun-Liang, Huang resigned from the Board of Directors on June 26, 2013 due to personal career planning. Meanwhile, David Hsu was elected as the Chairman and president by the Board of Directors,
November 2013	officially effective on July 1, 2013. To protect corporate credit and shareholders' equity and interests, the Board of Directors resolved to repurchase shares.
February 2014	The registration cancellation of treasury stock was completed and the capital reduction was NTD 7.36 million. The paid-in capital after capital reduction was
March 2014	NTD 1,298,587,550. To protect corporate credit and shareholders' equity and interests, the Board of Directors resolved to repurchase shares
August 2014	The registration cancellation of treasury stock was completed and the capital reduction was NTD 40.27 million. The paid-in capital after capital reduction was NTD 1,258,317,550.
December 2014	To attract and retain the required professional talents and elevate employees' cohesion and sense of belonging for jointly creating Company and shareholders' benefits, 3,000,000 shares of restricted stock awards were issued at the total amount of NTD 30 million.
May 2015	China IC Verification Center was established, to support a full range of reliability and qualification testing in-house.
August 2016	The change registration of capital reduction was completed and the capital reduction was NTD 265,545,310. The paid-in capital after capital reduction was NTD 1,064,647,240.
October 2016	To protect corporate credit and shareholders' equity and interests, the Board of Directors resolved to repurchase shares.
February 2017	The Company proposed the termination of the International Distributor Agreement and supplementary agreement to supplier Xcerra Corporation.
February 2017	The registration cancellation of treasury stock was completed and the capital reduction was NTD 28.33 million. The paid-in capital after capital reduction was NTD 1,035,118,160.
February 2017	To protect corporate credit and shareholders' rights and interests, the Board of Directors resolved to repurchase shares.
March 2017	The Company established a strategic partnership with Japanese manufacturer Hamamatsu.
April 2017	The Company established a strategic partnership with the leading brand of wafer inspection equipment Toray Engineering Co., Ltd.
June 2017	The Company maintained the strategic partnership with significant supplier Xcerra Corporation.
September 2017	The Company segregated and transferred the relevant business of design and integrated service department to the newly founded VESP Technology
July 2018	Corporation which was 100% owned by the Company. The Board of Directors resolved the short form merger of the subsidiaries Hibon Investment Corporation Infinet Technology Ltd. and ATeam Scientific Ltd.
September 2018	Investment Corporation, Infinet Technology Ltd., and ATeam Scientific Ltd. Chairman David Hsu resigned due to personal career planning on September 28, 2018. Jack Chen was elected as the Chairman by the Board of Directors and took

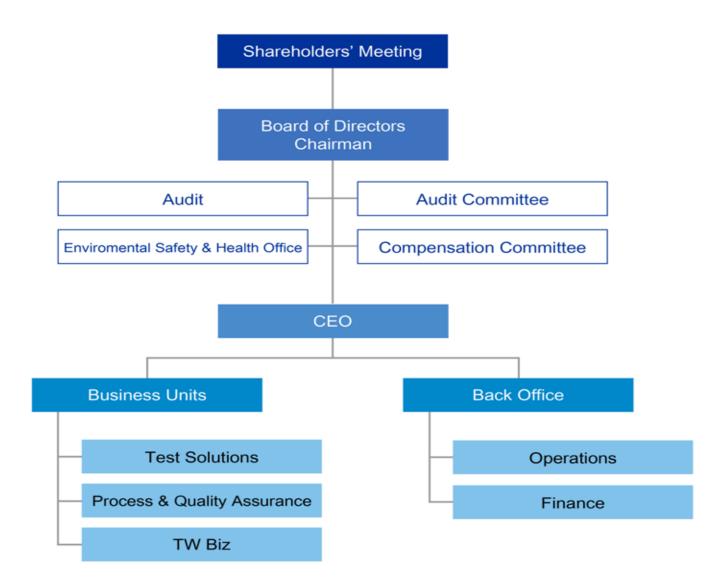
	office on September 29, 2018.
October 2018	To transfer the shares to the employee, the Board of Directors resolved to repurchase shares
November 2018	The Company signed the distribution contract with ERS electronic GmbH, the
	innovation leader in the market of thermal management solutions for
January 2010	semiconductor manufacturing.
January 2019	The Company signed the distribution contract with Korea SEMICS, the leading brand of prober.
January 2019	To protect corporate credit and shareholders' equity and interests, the Board of Directors resolved to repurchase shares.
January 2019	Due to the operation and management requirements, the Board of Directors elected Peter Chin as the Vice Chairman which took office on January 24, 2019.
March 2019	The Company terminated the distribution agreement with supplier Xcerra Corporation.
March 2019	The Company signed the distribution contact with the suppliers ShibaSoku, Northstar, YIKC, Exicon, HANWA, AFORE, Translarity, and so on to introduce their technologies such as the testing equipment, electrostatic discharge analysis (ESD), handler, probe card, and so on.
April 2019	To actively expand the new business, the subsidiary Spirox Cayman Corporation invested Maximo Trading (Shanghai) Co., Ltd. and acquired 51.02% of the shareholding.
April 2019	The subsidiary Hibon Investment Corporation invested Jetek Technology Corporation and acquired 55% of the shareholding.
May 2019	The Company signed the distribution contract with Wintest and National Instruments to introduce the technologies such as LCD Driver IC Test System, RF/CP, FT Testing Solutions, and so on.
June 2019	The Company signed the distribution contract with Osai Automation system and introduced the technologies such as mass production test handler for MEMS, and so on.
June 2019	The registration cancellation of treasury stock was completed and the capital reduction was NTD 10.66 million. The paid-in capital after capital reduction was NTD 1,024,419,160.
July 2019	The Shanghai Jiading Verification Center established by the China IC Verification Center was launched to expand productivity and provide a full range of reliability and quality capability testing service and planning.
October 2019	The Company signed the distribution contract with Carl Zeiss (Shanghai) Co., Ltd to introduce its nano probe technique.
December 2019	The listed operational headquarter "VESP Technology (Hefei) Co., Ltd" was founded in Hefei, China for China IC verification service and was expected to occupy a place in China's chip verification market.
March 2020	The Board of Directors resolved to realize the strategic cooperation and jointly development tester which conforms to the Greater China market with Wintest by mutual intersect holding. The Company planned to acquire 9% of the shareholding of Wintest which acquired 5~6% of private equity capital increase shareholding of the Company. Since this proposal could not be completed within Wintest's time horizon, the Board of Directors resolved to terminate this proposal in June of the same year. However, the direction of long-term strategic cooperation with Wintest remained unchanged.
July 2020	To enhance organizational efficiency and expand the operational performance of the group, Jetek Technology Corporation became the subsidiary indirectly 100% held by the Company after the subsidiary Hibon Investment Corporation acquired the rest 45% of the shareholding of Jetek Technology Corporation.
September 2020	The plant of the listed operational headquarter "VESP Technology Co., Ltd. Headquarter", founded in Hefei, China for China IC verification service, was completely constructed and officially launched.
December 2020	The subsidiary Spirox Corporation invested CNY 85 million in Union Semiconductor Co., Ltd. and acquired its capital CNY 17 million with a capital

November 2021	contribution 3.07%. The Company completed the capital increase private placement of the common stock project, issued a total of 16,300,000 shares and raised a total of NTD 391.2 million with a face value of NTD 10 per share. The paid-in capital after issuing new shares was NTD 1,187,419,180.
January 2022	To focus on semiconductor business operations and improve the financial structure, the subsidiary Spirox Cayman Corporation disposed of partial capital of Maximo Trading (Shanghai) Co., Ltd. and still owned 26.46% of its shareholding.
April 2022	The Company partnered with MesoScope Technology, a world-leading nano probe manufacturer, to be MesoScope's exclusive distributor of nano probe products in China and mutually expanded the product and technical service cooperation to promote the German brand Kleindiek Nanotechnik's nano probing station of and MesoScope's Nanoprobing Service.
June 2022	The Company jointly promoted digital optics and 5D microscopy with South Corporation to assist the creative development and industrialization of the advanced material.
July 2022	The Company stepped into the field of direct material packaging and collaborated with Taiwan's emerging brand Geckos Technology Corporation to provide cross-strait semiconductor assembly houses nano conductive copper paste which has great performance and high thermal transmission as another high-quality option in addition to silver paste.
November 2022	The Company signed the comprehensive cooperation agreement with the world-known electron microscope manufacturer TESCAN and became its distributor in China.
November 2022	The Company launched a fully automatic IQC inspection system for high-quality image wafer inspection and integrating with SEMICS OPUS prober
December 2022	Chairman Jack Chen resigned from the position of Chairman on November 25, 2022 due to personal retirement and career planning and served until the date of Chairman re-election. The Board of Directors elected Vice Chairman Peter Chin on December 5, 2022 and re-assigned him as Chairman on December 6, 2022.
December 2022	To focus on the semiconductor business operation, the subsidiary Spirox Cayman Corporation disposed of all shareholdings of Maximo Trading (Shanghai) Co., Ltd.
December 2022	To focus on the semiconductor business operation, the subsidiary Bright Future Cayman Limited disposed of all shareholdings of VESP Technology (Hefei) Co.,
January 2023	Ltd. The Company announced to expand the cooperation with digital optics emerging brand Southport Corporation and formed a three-party alliance with SCube Technologies Corporation to jointly build an "Advanced Optical Material Testing Laboratory" to provide professional optical testing service.
February 2023	To transfer the shares to the employee, the Board of Directors resolved to repurchase shares.

III. Corporate Governance Report

3.1 Organization

(1) Organization chart



(2) Department functions

(2) Department functions Department	Main functions
Test Solutions	 Sales and service of semiconductor testing machinery such as testing machine and handler Development, sales and service of automation engineering for semiconductor testing plant Testing technique training and consultancy center for semiconductor with providing technique training and consultancy of advanced equipment Customer support and repair of components of testing equipment/ instruments for semiconductor equipment and peripheral products Sales and service of semiconductor testing equipment such as fully automated prober, related jig, components and interface Sales and service of semiconductor advanced packing equipment Sales and service of semiconductor advanced packing equipment Sales and service of automatus mobile robot manufactured with semiconductor
Process & Quality Assurance	 Sales and technological service of semiconductor failure analysis equipment such as EMMI/OBIRCH, Nano Prober, FIB, etc. Sales and technological service of semiconductor (Wafer/Panel) fully automated optical inspection (AOI) equipment Sales and technological service of optical inspection equipment for semiconductor packaging devices (QFN, QFP, BGA, etc.) Testing equipment and technological service for the electrostatic testing of semiconductor device (ESD) such as HMB/MM/CDM/TLP/ LATCH UP
Taiwan Business	• Sales and service of the products listed above in Taiwan market
Operations	 Matters related to human resources such as recruitment, configuration, learning and development, performance assessment, and employee relations, etc. Related construction of corporate administration, general affairs, office and factory Legal affairs Product marketing and promotion for various businesses Investor relationship Procurement, import /export and warehouse management affairs Development, maintenance and integration of information management system
Finance	 Establishment and operation of financial and accounting system Preparation and management of financial statements, managerial report and budget Plan and management of funds ,investment and financing activities Tax plan and execution Board meeting procedures Stockholder service affairs

3.2 Information of Directors, President, Vice Presidents, Division Dicrctors and the Heads of Branch Units (1) Information of Directors

(1)	1111011114		neeu	JI 5												Ар	ril 23	, 2023	
Job title	Nationality or place of	Name	Gender,	Date of election to	Term of	Commenc ement date		No. of shares held at time of election				Shares currently held by spouse and minor children		es held ough ninees	Principal work experience and	Positions held concurrently in the Company	Other offic director(s supervisor(s) spouse or relati the second do kinshi		er(s),), or) with a ves within egree of
	registration		Age	current term	office	of first term	No. of shares	Sharehold ing ratio	No. of shares	Sharehold ing ratio	No. of shares	Sharehold ing ratio	No. of shares	Sharehold ing ratio	academic qualifications	and/or in any other company	Job title	Name	Relation ship
Chairman	Republic of China	Peter Chin (Note 1)	Male 41-50	August 13, 2021	3 years	December 13, 2018	12,092,000	11.80%	12,479,000	10.51%	0	0	0	0	Vice Chairman of Spirox Corporation Master of Finance, Yuan Ze University	Chairman of Hibon Investment Corporation Chairman of Beyond Engineering Corporation Chairman of Jetek Technology Corporation Chairman of Hefei Spirox Technology Co., Ltd. Chairman of Spirox Technology (Shanghai) Co., Ltd. Director of Shanghai Infinet Technology Co., Ltd. Director of Spirox Cayman Corp. Director of Spirox International Limited Director of Spirox International Limited Director of Bright Future Cayman Limited Chairman of Jun Yle Investment Co., Ltd. Director of Silicon-Based Molecular Sensoring Technology Co., Director of Yeuan Yeou Enterprise Co., Ltd. Director of Nada Holdings Corporation Director of Lebledor F&B Co., Ltd. Director of Long Bun Brewing Co., Ltd. Director of Universe Circular Technology Co. Ltd. Supervisor of Probright Technology Inc.	None	None	None
Director	Republic of China	Jack Chen (Note 1)	Male 61-70	August 13, 2021	3 years	December 11, 1987	3,040,193	2.97%	3,040,193	2.56%	0	0	0	0	Chairman of Spirox Corporation Bachelor of Electrical Engineering, National Taiwan University	Director of Hibon Investment Corporation Director of Beyond Engineering Corporation Director of Jetek Technology Corporation Director of Spirox Technology (Shanghai) Co., Ltd. Director of Spirox Corp.USA Director of RDC Semiconductor Co., Ltd. Director of Browave Corporation Director of Oasis Technology Co., Ltd. Independent director of Wistron Corporation	None	None	None
		Jun Yle Investment Co., Ltd.	-	August 13, 2021	3 years	December 13, 2018	8,835,000	8.62%	9,703,000	8.17%	0	0	0	0	-	-	-	-	-
Director	Republic of China	Representat ive: Henry Kao (Note 2)	Male 51-60	August 13, 2021	3 years	December 13, 2018	0	0	0	0	0	0	0	0	President of Spirox Corporation Engineering Science of National Cheng Kung University	Chairman of Shanghai Infinet Technology Co., Ltd. Director of Silicon-Based Molecular Sensoring Technology Co.,	None	None	None

Job title	Nationality or place of	Name	Gender,	Date of election to		Commenc ement date	No. of share time of ele		No. of sl currently		curren by spo m	ares tly held ouse and inor ldren	thre	es held ough ninees	Principal work experience and	Positions held concurrently in the Company and/or in any other company		ther offic lirector(s ervisor(s) or relati- second de kinshi	s), or) with a ves within egree of
	registration		Age	current term	office	of first term	No. of shares	Sharehold ing ratio	No. of shares	Sharehold ing ratio	No. of shares	Sharehold ing ratio	No. of shares	Sharehold ing ratio	academic qualifications			Name	Relation ship
		Representat ive: Vicky Lin (Note 2)	Female 51-60	February 10, 2023	3 years	February 10, 2023	0	0	2,000	0.00%	6,000	0.00%	0	0	Chairman special assistant of Junfu Logistics Co., Ltd. Master of Commercial Automation and Management, National Taipei University of Technology	Director of Glaciwaker Entertainment Inc. Director of RC Education Foundation Supervisor of Shun-Hsin Warehousing Co., Ltd. Supervisor of A*Sociate Co., Ltd. Supervisor of Wei-Yun Co., Ltd.	None	None	None
		Hsi-Wei Investment Co., Ltd.	-	August 13, 2021	3 years	December 13, 2018	8,330,000	8.13%	8,330,000	7.02%	0	0	0	0	-	-	-	-	-
Director	Republic of China	Representat ive: Pei-Cheng Yeh	Male 61-70	August 13, 2021	3 years	December 13, 2018	0	0	0	0	0	0	0	0	Chairman of GIGA-BYTE Technology Co., Ltd. EMBA of National Chengchi University	Chairman and president of GIGA-BYTE Technology Co., Ltd. Chairman of Giga Investment Co. Chairman of Gigabyte Communications Inc. Chairman of Hsi-Wei Investment Co., Ltd. Chairman of Hsi-Wei Construction Co., Ltd Chairman of PG Union Corporation Investment Co., Ltd. Chairman of PG Union Corporation Chairman of PG Union Development Corporation Chairman of PG Automobile Rental Corporation Chairman of PG Rental Corporation Chairman of PG Investment Holding Corporation Chairman of PG Investment Holding Corporation Chairman of Chu Chen Enterprise Co., Ltd. Chairman of Giga Computing Technology Co., Ltd. Director of Walsin Technology Corporation	None	None	None
Independent Director	Republic of China	Chia-Jung Wu	Female 41-50	August 13, 2021	3 years	June 11, 2018	0	0	0	0	0	0	0	0	Lawyer of C.Chuang Attorneys at Law Bachelor of Law, National Taiwan University	Lawyer of C.Chuang Attorneys at Law Director of ATrack Technology Inc. Independent director of National Petroleum Corporation	None	None	None
Independent Director	Republic of China	Yi-Ying Wu	Female 41-50	August 13, 2021	3 years	December 13, 2018	0	0	0	0	0	0	0	0	Lecturer of International Trade, Chih Lee University of Technology PhD of Economics, National Chengchi University	Member of Audit Committee and Remuneration Committee of Spirox Corporation	None	None	None
Independent Director	Republic of China	Shu-Tzu Chen	Female 51-60	November 2,2021	3 years	November 2, 2021	0	0	0	0	0	0	0	0	Assurance partner of Hsin-Yeh Certified Public Accountants' Firm Department of accounting, National Taiwan University	Assurance partner of Hsin-Yeh Certified Public Accountants' Firm Representative legal director of Big Sunshine Co., Ltd. Member of Remuneration Committee of Mayer Steel Pipe Corporation was assigned to be the chairman on December		None	None

Note 1: Chairman Jack Chen submitted resignation from the post of chairman on November 25, 2022 and his service ended on December 5, 2022; Vice Chairman Peter Chin was assigned to be the chairman on December 6, 2022.

Jack Chen, Peter Chin and president (the highest-level manager) Paul Yang of the Company are not the same person, spouses, or relatives within the first degree of kinship. Note 2: Jun Yle Investment Co., Ltd. assigned Vicky Lin as the juridical Director representative on February 10, 2023 and Henry Kao was dismissed at the same day.

Main shareholders of juristic-person shareholder

April 23, 2023

Name of juristic-person shareholder	Main shareholders of juristic-person shareholder	Shareholding ratio
	Yu-Chang Yeh	28.2%
	Yu-Ting Yeh	28.2%
Hsi-Wei Investment Co., Ltd.	Yu-Jen Yeh	28.2%
	Pei-Cheng Yeh	7.7%
	Li-Yun Tsai	7.7%
	Gold Yu Co., Ltd	41.79%
Jun Yle Investment Co., Ltd.	Ho-Shin Investment Co., Ltd.	11.10%
	Atlas Corporation	11.10%

Main shareholders of juristic-person shareholder who is listed in the above table

April 23, 2023

		11pm 25, 2025
Name of juristic-person shareholder	Main shareholders of juristic-person shareholder	Shareholding ratio
Cold Vy Co. Ltd	Ming-Chin Chen	24.44%
Gold Yu Co., Ltd	Tsang-Hai Tsai	19.44%
He Shin Investment Co. Ltd	Chi-Kuo Lin	42.80%
Ho-Shin Investment Co., Ltd.	Yu-Luan Fu	35.77%
Ho-Shin Investment Co., Ltd.	SHARING GROUP INC.	71.62%

(2) Disclosure of information regarding the professional qualifications and experience of Directors and the independence of Independent Directors:

		April 23, 202	.3
Qualification	Professional qualifications and experience	Independence analysis of Independent Directors	No. of other public companies at which the person concurrently serves as an independent director
Peter Chin	Job title: Chairman Expertise:Merger and acquisition and investment management, international market and operational management Main position in group:Please refer to page 8 Other main position:Please refer to page 8 Note:None of the circumstances in the subparagraphs of Article 30 of the Company Act	Not applicable	None
Jack Chen	Job title: Director Expertise:Semiconductor market experience, leadership and decision-making and operational management, objection handling, and so on Main position in group:Please refer to page 8 Other main position:Please refer to page 8 Note:None of the circumstances in the subparagraphs of Article 30 of the Company Act	Not applicable	1
Jun Yle Investment Co., Ltd. Representative:Vicky Lin	Job title: Director Expertise:logistics market experience, leadership and decision making and operation management. Main position in group:none. Other main position:Please refer to page 9 Note:None of the circumstances in the subparagraphs of Article 30 of the Company Act	Not applicable	None
Hsi-Wei Investment Co., Ltd. Representative:Pei-Cheng, Yeh	Job title: Director Expertise:International market, leadership, decision-making and operational management Main position in group:none. Other main position:Please refer to page 9 Note:None of the circumstances in the subparagraphs of Article 30 of the Company Act	Not applicable	None
Chia-Jung Wu	Job title: Independent director Expertise:Law (with lawyer qualification) and experience of Board of Directors and functional committee Main position in group:Member of Audit Committee and remuneration committe of the Company Other main position:Please refer to page 9 Note:None of the circumstances in the subparagraphs of Article 30 of the Company Act	 All Independent Directors conform to the below circumstances: 1. The principals, their spouses, and their relatives with second degree of kinship are not the directors, supervisors or employees of the Company and of its subsidiaries. 2. The principals, their spouses, and their 	1
Yi-Ying Wu	Job title: Independent director Expertise:Lecturer of colleges and universities, ecnomics teaching and international trade and market; member experience of the Board of Directors and functional committee Main position in group:Member of Audit Committee and remuneration committee of the Company Other main position:None Note:None of the circumstances in the subparagraphs of Article 30 of the Company Act	 relatives with second degree of kinship do not hold (or through nominees) any shares of the Company. 3. The principals do not serve as the Directors, supervisors or employees which have specified relationship with the Company. 4. Acquiring remuneration through providing 	None
Shu-Tzu Chen	Job title: Independent director Expertise:Accounting and financial analysis capability (with accountant qualification), member experience of the Board of Director and functional committee Main position in group:Member of Audit Committee and remuneration committee of the Company Other main position:Please refer to page 9 Note:None of the circumstances in the subparagraphs of Article 30 of the Company Act	 the Company or its affiliates with commercial, legal, financial, accounting and related service within 2 years. 5. Conform the other independence regulations stated in Article 3 of "Regulations Governing Appointment of Independent Directors and Compliance Matters for Public Companies". 	None

(3) Diversity and independence of the Board of Directors:

The Company advocates and respects the board diversity policy, and pays attention to gender equality in the composition of the board of directors, and aims to account for one-third (33%) of the seats of male and female directors, to strengthen corporate governance, promote the comprehensive development of the board structure and further elevate the overall corporate performance. The member selection and appointment of the Board of Directors is based on the principle of meritocracy that the members are equipped with diverse and complementary capabilities across the industries, including the basic components (such as age, gender, and so on), various industrial experience and expertise (technology, investment, accounting, law, international trade, and so on), and the abilities such as operational management, business judgment, leadership, crisis management, and so on. To enhance the functions of the Board of Directors so as to achieve the ideal target of corporate governance, Article 20 of the Company's "Corporate Governance Operation" states the Board of Directors shall equip with the below capabilities: 1. Business judgment ability; 2. Accounting and financial analysis ability; 3. Operational management ability; 4. Crisis handling ability; 5. Industrial knowledge; 6. International market perspectives; 7. Leadership; 8. Decision making capacity.

Diversity				Basic co	mponent				I	ndustr	ial exp	erience	e	Profe	ssional e	expertise
	ality	ler	oyee		Age		Indep	re of endent ctors	rate ess	lce	ating	ercial	al	ating	~	of and ies
Name of director	Nationality	Gender	Emple	41-50 years old	51-60 years old	61-70 years old	Under 3 years	3-6 years	Corporate business	Finance	Accounting	Commerc	Legal	Accounting	Law	Lecturer of colleges and universities
Peter Chin	Taiwan	Male		√					✓	✓		✓				
Jack Chen	Taiwan	Male				√			✓	✓		✓				
Vicky Lin	Taiwan	Female			✓				<			✓				
Pei-Cheng Yeh	Taiwan	Male				✓			<	✓		✓				
Chia-Jung Wu	Taiwan	Female		✓				✓					✓		✓	
Yi-Ying Wu	Taiwan	Female		✓				✓			~					✓
Shu-Tzu Chen	Taiwan	Female			✓		~			~	~			✓		

The implementation of the board diversity policy in the current Board of Directors is as below:

Diverse core expertise items of current individual Directors is as below, and the Company sets the goal of having at least two directors in each item :

0	υ							
Name	Business judgement	Accounting and financial analysis	Operation management	Crisis management	Industrial knowledge	International market perspective	Leadership	Decision making
Peter Chin	✓	✓	✓	√	✓	✓	✓	✓
Jack Chen	✓	✓	✓	√	✓	✓	✓	✓
Vicky Lin			✓		✓	✓	✓	
Pei-Cheng Yeh	✓		√	√	✓	✓	✓	✓
Chia-Jung Wu			√	√			✓	✓
Yi-Ying Wu			✓	✓		✓		✓
Shu-Tzu Chen		1	1	~			1	✓

The composition proportions of the Board of Directors of the Company are: 100% Native, 43% of Independent Directors, and 57% of female directors. The age of directors ranges widely that 3 directors are aged 41-50 years old, 2 directors are aged 51-60 years old and 2 directors are aged 61-70 years old. The above surrent situation is in line with the Company's goals on gender's ratio (33%) and the diversity of core expertise (at least two directors in each item).

The diversification, complementarity and implementation of the Company's directors have included the standards stated in Article 20 of the Company's Corporate Governance Operation. The diversity policy will be updated timely according to the future needs of the Board of Director's operation and corporate business development, including but not limited to the standards of two directions which are basic conditions and values and professional knowledge and expertise to ensure the board members have the required knowledge, skills and qualities to perform their duty.

(4) Information on the management team

April 23, 2023

Title	Nationality	Name	Gender	Date of appointment to position	Shares held	(Note 2)	Shares curre by their spo minor ch (Not	ouses and aildren	Shares held nominees (0	Main working (education) experience	Position(s) held concurrently in the Company and/or in any other company	Other m with whi relation	anagerial of ch the pers nship of sp within the degree	officer(s) son has a ouse or
					Number	%	Number	%	Number	%			Title	Name	Relation ship
President (Noe 1)	Republic of China	Henry Kao (Note 3)	Male	September 29, 2018	0	0	0	0	0	0	Bachelor of Engineering Science, National Cheng Kung University Vice president of mainboard business group of GIGABYTE Technology	Chairman of Shanghai Infinet Technology Co., Ltd. Director of Silicon-Based Molecular Sensoring Technology Co.,	None	None	None
President (Noe 1)	Republic of China	Paul Yang (Note 3)	Male	July 1, 2022	200,000	0.17%	0	0	0	0	Master of Electrical Engineering, National Cheng Kung University General manager of semiconductor business in China and Korea of Agilent Technologies President of Global Testing Corporation Limited President of ChipMOS TECHNOLOGIES INC.	Director of Hibon Investment Corporation Director of Beyond Engineering Corporation Director of Shanghai Infinet Technology Co., Ltd. Director of Jetek Technology Corporation Director of Hefei Spirox Technology Co., Ltd.	None	None	None
Vice President	Republic of China	Alex Huang	Male	January 1, 2000	719,139	0.61%	2,297	0.00%	0	0	Bachelor of Electrical Engineering, Kun Shan Industry Junior College Vice president of Spirox Corporation	Director of Hefei Spirox Technology Co., Ltd.	None	None	None
Vice President	Republic of China	Charles Ma	Male	September 13, 2022	98,438	0.08%	40,000	0.03%	0	0	Bachelor of Marine Engineering, National Taiwan Ocean University Vice president of Spirox Corporation, Ever Team International Corp., Denmos Technology Inc., and Phytek Corporation	None	None	None	None
Vice President	Republic of China	Max Chen (Note 3)	Male	December 2, 2015	35,000	0.03%	0	0	0	0	Bachelor of International Business, Ming Chuan University Philips Electronic Appliances, Mentor Graphics, Magellan Discovery Corporation, Ling Xu Technology, Sky Mobile Media	None	None	None	None
Vice President	Republic of China	Dawson Chu (Note 3)	Male	July 8, 2017	150,118	0.13%	0	0	0	0	Master of Control Engineering, Yang Ming Chiao Tung University Loop Telecom	None	None	None	None
Vice President	Republic of China	Richard Lin (Note 3)	Male	February 18, 2019	584,000	0.49%	0	0	0	0	Master of Electrical Engineering, National Cheng Kung University Synergy Integration Technology Inc.	Chairman and president of Hefei Spirox Technology Co., Ltd.	None	None	None
Vice President	Republic of China	Ken Yu (Note 3)	Male	August 21, 2020	60,000	0.05%	1,788	0.00%	0	0	Master of Business Administration, National Yunlin University of Science & Technology Sales vice president of Spirox Corporation	None	None	None	None
Senior Director	Republic of China	Jeffrey Hsiao (Note 3)	Male	February 18, 2019	0	0	0	0	0	0	Bachelor of Electronic and Computing Engineering, National Taiwan Institute of Technology OSE Corporation, United Microelectronics Corporation	None	None	None	None
Special Assistant	Republic of China	Roger Lao (Note 3)	Male	March 11, 2019	0	0	0	0	0	0	Bachelor of Electrical Engineering, Kuang Wu Industry Junior College Nanometrics, Rudolph Technology, August Technology	None	None	None	None
Special Assistant	Republic of China	Noelle Ni	Female	February 18, 2019	600	0.00%	0	0	0	0	Bachelor of English, National Central University UNITED INTERNET INFORMATION INC., Delicacy Integrated Marketing Inc., Ltd	None	None	None	None
Special Assistant	Republic of China	Charles Lin	Male	March 13, 2023	0	0	0	0	0	0	Texas A&M, Bachelor of Electrical Engineering Senior project manager of Agilent Technologies, president of Infinet Technology Ltd. and senior manager of Good Will Instrument Co., Ltd.	None	None	None	None
Director	Republic of China	Daniel Chu	Male	March 18, 2019	0	0	1,000	0.00%	0	0	Master of Management, Yuan Ze University E Dot Technology Inc., Pao Chiang Chu Ke Technology	None	None	None	None

Title	Nationality	Name	Gender	Date of appointment to position	Shares held	(Note 2)	Shares curre by their spo minor ch (Not	ouses and nildren	Shares held nominees (Main working (education) experience	Position(s) held concurrently in the Company and/or in any other company	with whi relation	anagerial o ich the pers nship of sp within the degree	son has a
					Number	%	Number	%	Number	%			Title	Name	Relation ship
Director	Republic of China	Bradley Hsu	Male	March 18, 2019	98,618	0.08%	805	0.00%	0	0	Master of Electrical Engineering, National Taiwan University of Science and Technology FORMOSA ADVANCED TECHNOLOGIES CO., LTD., TAIWAN TELECOMMUNICATION INDUSTRY CO., LTD.	None	None	None	None
Director	Republic of China	Ethan Chen (Note 3)	Male	March 18, 2019	0	0	0	0	0	0	Master of Electronic and Computer Engineering/ Electro-optical Semiconductor, National Taiwan University of Science and Technology Novatek Microelectronics Corp., Lo Ta Technology	None	None	None	None
Director	Republic of China	Jason Chen (Note 3)	Male	March 18, 2019	125,017	0.11%	45,314	0.04%	0	0	Master of Electrical Engineering, Chung-Yuan Christian University Director of Spirox Corporation	None	None	None	None
Director	Republic of China	Chiung-Ch ang Huang (Note 3)	Male	October 19, 2020	0	0	0	0	0	0	Master of Industrial Engineering, Tunghai University Spirox Systems Corporation, Synergy Integration Technology Inc.	None	None	None	None
Director	Republic of China	Yen-Ping Kuan(Note 3)	Male	December 1, 2020	0	0	0	0	0	0	Master of Material Engineering, Tatung University, Master of Electrical Engineering, National Central University Allied Material Technology Corp., KLA, Userjoy Technology Co., Ltd.	None	None	None	None
Chief Finance Officer	Republic of China	Neil Chen	Male	March 23, 2022	14,000	0.01%	0	0	0	0	EMBA, National Chung Hsing University Financial department manager of Chain Logic International Corp., Yangtze CPAs and Co.	CFO of Hefei Spirox Technology Co., Ltd.	None	None	None
Chief Finance Officer	Republic of China	Maggie Yang (Note 3)	Female	October 31, 2018	0	0	0	0	0	0	Master of Accounting, Tamkang University Accounting executive of TTY Biopharm Company Limited, director of general office of Hantech Co., Ltd., Special assistant of general manager of Chou Chin Industrial Co., Ltd., manager of KPMG Taiwan	None	None	None	None
Chief Accounting Officer	Republic of China	Jasmine Ku	Female	July 1, 2022	0	0	0	0	0	0	Bachelor of Accounting, Chinese Culture University Assistant manager of EY Taiwan	None	None	None	None
Chief Accounting Officer	Republic of China	Pinion Cheng (Note 3)	Male	August 11, 2021	176	0.00%	0	0	0	0	Bachelor of Accounting, National Chung Cheng University Internal audit executive of Spirox, chief accounting officer of Spirox Technologies (Shanghai) Corporation, team leader of Diwan & Company	None	None	None	None
Chief Corporate Governance Officer	Republic of China	Adele Lin	Female	March 23, 2023	0	0	0	0	0	0	Master of Business Administration, National Yang Ming Chiao Tung University Assistant project manager of Global Unichip Corp., section manager of Z-Com Inc., internal audit executive of Springsoft Inc.	None	None	None	None

Note 1 : The Company's president or person of an equivalent post (the highest level manager) and the Chairman are the same person, spouses, or relatives within the first degree of kinship.

Note 2: The shareholding of the dismissed employees (including shares currently held by their spouses and minor children and through nominees) implies the shareholding on the date of dismissal.

Note 3 : Henry Kao was dismissed on June 30, 2022. Pual Yang was appointed as vie president on February 7, 2022 and transferred to president on July 1, 2022. Max Chen was dismissed on September 15, 2022. Dawson Chu was dismissed on April 8, 2022. Richard Lin was dismissed on March 1, 2022. Ken Yu was dismissed on January 31, 2023. Jeffrey Hsiao was dismissed on April 8, 2022. Roger Lao was dismissed on March 31, 2022. Ethan Chen was dismissed on April 29, 2022. Jason Chen was dismissed on March 1, 2022. Chiung-Chang, Huang was dismissed on March 1, 2022. Yen-Ping, Kuan was dismissed on March 1, 2022. Maggie Yang was dismissed on March 14, 2022. Pinion Cheng was dismissed on June 30, 2022.

3.3 Remuneration to Directors, President and Vice Presidents in the Most Recent Year

(1) Details of 2022 remuneration to Directors

Unit: NTD Thousand

																					· NID II	
					Directors' r	emuneration				Percent of A	$\mathbf{X} \cdot \mathbf{B} \cdot \mathbf{C}$ and		Releva	nt remunerat	ion of part-ti	me pers	onnel			Percent of A		
			sation (A) te 3)		t allowance B)	distribution	ation from of earnings C) te 4)	expens	execution ses (D) te 5)	D to net in	acome after Note 9)			Retiremen (t allowance F)		yee prof ings dist (Not	ributior		after t	to net profit ax (%) te 9)	Any remuneratio n from
Title	Name	The Company	All companies within the consolidatio n financial	The Co	ompany	withi consol		The Company	All companies within the consolidatio n financial	other invested business apart from subsidiaries (Note 10)												
			statement (Note 8)	Cash divide nds	Stock divide nds	Cash divide nds			statement (Note 8)													
Chairman	Peter Chin (Note 1)	1,296	1,296	0	0	0	0	36	36	0.55%	0.55%	0	0	0	0	0	0	0	0	0.55%	0.55%	None
	Jack Chen (Note 1)	2,400	2,400	0	0	0	0	42	42	1.02%	1.02%	0	0	0	0	0	0	0	0	1.02%	1.02%	None
Director	Representative of Jun Yle Investment Co., Ltd.: Henry Kao(Note 2)	300	300	0	0	0	0	12	12	0.13%	0.13%	2,313	2,313	0	0	0	0	0	0	1.09%	1.09%	None
	Representative of Hsi Wei Investment Co., Ltd.: Yeh, Pei-Cheng	300	300	0	0	0	0	21	21	0.13%	0.13%	0	0	0	0	0	0	0	0	0.13%	0.13%	None
	Wu, Chia-Jung	504	504	0	0	0	0	18	18	0.22%	0.22%	0	0	0	0	0	0	0	0	0.22%	0.22%	None
Independe nt Director	Wu, Yi-Ying	504	504	0	0	0	0	39	39	0.23%	0.23%	0	0	0	0	0	0	0	0	0.23%	0.23%	None
	Chen, Shu-Tzu	504	504	0	0	0	0	33	33	0.22%	0.22%	0	0	0	0	0	0	0	0	0.22%	0.22%	None

1. Please describe the remuneration policy, system, standard and structure for Directors and Independent Directors, and the relation between the factors such as duty, risk, invested time, and so on and the amount of paid remuneration :

(1) In accordance with Article 17 of the Company's "Articles of Incorporation", the Board of Directors is authorized to determine the directors' remuneration with the reference of the proposal from Remuneration Committee, according to the involvement to the Company's operations as well as value of the contribution of the Directors.

(2) Pursuant to Article 22 of the Company's "Articles of Incorporation", when the Company is determined to have earnings in the year, no more than 5% of the earnings shall be appropriated as the directors' remuneration. In addition, in accordance with the "Rules for Performance Evaluation of Board of Directors" of the Company, the individual director's remuneration may be adjusted subject to the performance evaluation results.

(3) The remuneration structure for directors, as stipulated in the Company's "Rules for Performance Evaluation of Board of Directors", is consistent with the provisions of directors' remuneration, as set forth in the "Regulations Governing Information to be Published in Annual Reports of Public Companies". The policy, system, structure, and standard of the directors' remuneration is established by referred to the industry standard and shall be reviewed regularly according to the long-term and short-term development plans of the Company.

In conclusion, the amount of compensation paid by the Company to directors and independent directors has a positive correlation with the operation performance of the Company and the director's individual performance (including the involvement to the Company's operations and value of contribution).

2. In addition to the preceding disclosed table, the remuneration received by the Directors for providing the service to all companies within the consolidation financial statement (for example: serve as the consultant which is not considered the employee in the parent company/ all companies within the consolidation financial statement/ reinvested business) in the most year : None.

Note 1: Chairman Jack Chen submitted resignation from the post of chairman on November 25, 2022 and his service ended on December 5, 2022; Vice Chairman Peter Chin was assigned to be the chairman on December 6, 2022.

Note2: Jun Yle Investment Co., Ltd. re-appointed Vicky Lin as its representative on February 10, 2023; Henry Kao resigned from the post of president on June 30, 2022, and was dismissed from the representative of director of the Company on February 10, 2023.

Note 3: This refers to director compensation in the most recent year (including salary, allowances, severance pay, rewards and incentives).

Note 4: This refers to the proposed amount of director remuneration from distribution of earnings approved by the Board of Directors for the recent shareholders' meeting.

Note 5: This refers to director expenses and business execution expenses in the most recent year (including travelling allowances, special allowances, various subsidies, housing, company car, and other benefits in kind provided).

Note 6: This refers to any remuneration, including salary, job allowances, severance pay, various rewards, incentives, travelling allowances, special allowances, various subsidies, housing, company car, and other benefits in kind provided received by a director for concurrent service as an employee in the most recent year (including concurrent service as president, vice president, other officer or non-managerial employee).

Note 7: This refers to employee compensation (including stocks and cash) received by a director for concurrent service as an employee in the most recent year (including concurrent service as president, other officer or

non-managerial employee). To disclose the amount of the proposed amount of compensation from distribution of earnings approved by the Board of Directors for the recent shareholders' meeting.

Note 8: To disclose the total amount of remuneration paid to the directors of the Company by all companies in the consolidated financial report (including the Company).

Note 9: It means the net income after tax in the most recent year.

Note 10:It means relevant remuneration such as compensation, remuneration, employee dividend, and business execution expense, received by directors of the Company who serve as in capacities such as director, supervisor, or managerial officer in reinvested business other than subsidiaries.

Unit: NTD thousand

(2) Details of 2022 remuneration to President and Vice Presidents

		Comr	ensation (A)				and special	Remunera	ation from d	istribution of	earnings	Percent of A	B C and D to	2
		1	Note 2)	Retiremen	nt allowance (B)		ce (C)		(I	·		-	it after tax	remuneratio
			1(0(0 2)			(No	te 3)		(Not	/		(%)(Note 8)	n from
T1	N T		All companies		All companies		All companies			All compan			All companies	other
Title	Name	The	within the		within the		within the	The Co	mpany	the conso financial s			within the	mestea
			consolidation financial	The	consolidation financial	The Company	consolidation financial			(Note		The	consolidation	business apart from
		Company	statement	Company	statement		statement	Cash	Stock	Cash	Stock	Company	financial	subsidiaries
			(Note 5)		(Note 5)		(Note 5)		dividends				statement	(Note 9)
President	Paul Yang (Note 1)													
President	Henry Kao (Note 1)													
Vice President	Charles Ma (Note 1)													
Vice President	Alex Huang	17,255	17,255	4,328	4.328	5,098	5,098	880	0	880	0	11.48%	11.48%	None
Vice President	Max Chen (Note 1)	17,235	17,235	4,320	4,328	5,098	5,098	880	0	880	0	11.40%	11.4070	None
Vice President	Dawson Chu (Note 1)													
Vice President	Richard Lin (Note 1)]												
Vice President	Ken Yu (Note 1)													

Range of Remuneration

	Name of preside	ent and vice president
Range of remunerations paid to president and vice president	The Company (Note 6)	All companies within the consolidation financial statement (Note 7)
Under NTD1,000,000	Charles Ma, Richard Lin	Charles Ma, Richard Lin
NTD1,000,000 (included) \sim NTD2,000,000 (excluded)		
NTD2,000,000 (included) \sim NTD3,500,000 (excluded)	Henry Kao	Henry Kao
NTD3,500,000 (included) \sim NTD5,000,000 (excluded)	Paul Yang, Alex Huang, Max Chen	Paul Yang, Alex Huang, Max Chen
NTD5,000,000 (included) \sim NTD10,000,000 (excluded)	Ken Yu, Dawson Chu	Ken Yu, Dawson Chu
NTD10,000,000 (included) \sim NTD15,000,000 (excluded)		
NTD15,000,000 (included) \sim NTD30,000,000 (excluded)		
NTD30,000,000 (included) \sim NTD50,000,000 (excluded)		
NTD50,000,000 (included) \sim NTD100,000,000 (excluded)		
Over NTD100,000,000		
Total	8	8

Note 1 : Richard Lin was dismissed on March 1, 2022. Dawson Chu was dismissed on April 8, 2022. Henry Kao was dismissed on June 30, 2022. Paul Yang assumed the vice president on February 7, 2022 and transferred to president on July 1, 2022. Charles Ma assumed the new tenure on September 13, 2022. Max Chen was dismissed on September 15, 2022. Ken Yu was dismissed on January 31, 2023.

Note 2 : It implies the salary, job allowance and service pay in the most recent year.

Note 3 : It implies the amounts of all kinds of bonuses, incentives, travelling allowance, special allowance, various subsidies, housing, company cars, and other benefits in kind in the most recent year.

Note 4: It implies the proposed employees' remuneration for 2022 which was approved by the Board of Director on March 23, 2023 prior to the 2023 Shareholders' Meeting.

Note 5 : Shall disclose the total amount of each remuneration paid to the Company's president and vice president by all companies within the consolidation financial statement (including the Company).

Note 6: It is for each remuneration paid by the Company, the name of president and vice president shall be disclosed in the corresponding level of range.

Note 7: For each remuneration paid by all companies within the consolidation financial statement (including the Company), the name of the president and vice president of the Company shall be disclosed in the

corresponding level of range.

Note 8 : The net income after tax refers to it in the most recent year.

Note 9 : Remuneration refers to the related remuneration such as the compensation, remuneration, employee dividend, and business execution expense received by the Company's president and vice president who serve as Directors, supervisors, or managers of reinvested business in addition to the subsidiaries.

Names and Distributions of Employee Profit-sharing Compensation to Managerial Officers

Unit: NTD thousand

							Unit ·	N I D ulousaliu
	Title	Name	Title	Name	Shares amount	Cash amount (Note 2)		Total amount to net profit after tax (%)
М	President	Paul Yang (Note 1)	Director	Ethan Chen (Note 1)				
Ла	President	Henry Kao (Note 1)	Director	Chiung-Chang, Huang (Note 1)				
n	Vice President	Alex Huang	Director	Yen-Ping, Kuan (Note 1)				
89	Vice President	Charles Ma (Note 1)	Special assistant	Noelle Ni				
e	Vice President	Ken Yu (Note 1)	Special assistant	Roger Lao (Note 1)				
r .	Vice President	Max Chen (Note 1)	Special assistant	Charles Lin (Note 1)				
a l	Vice President	Dawson Chu (Note 1)	CFO	Neil Chen (Note 1)	0	2,360	2,360	0.98%
	Vice President	Richard Lin (Note 1)	CFO	Maggie Yang (Note 1)				
o f	Senior Director	Jeffrey Hsiao (Note 1)	Chief Accounting Officer	Jasmine Ku (Note 1)				
fi	Director	Daniel Chu	Chief Accounting Officer	Pinion Cheng (Note 1)				
cer	Director	Bradley Hsu	Chief Corporate Governance Officer	Adele Lin (Note 1)				
s	Director	Jason Chen (Note 1)						

Note 1 : Richard Lin, Jason Chen, Chiung-Chang Huang and Yen-Ping Kuan were dismissed on March 1, 2022. Maggie Yang was dismissed on March 14, 2022. Neil Chen assumed the tenure on March 23, 2022. Roger Lao was dismissed on March 31, 2022. Dawson Chu and Jeffrey Hsiao were dismissed on April 8, 2022. Ethan Chen was dismissed on April 29, 2022. Henry Kao and Pinion Cheng were dismissed on June 30, 2022. Paul Yang assumed vice president on February 7, 2022 and transferred to president on July 1, 2022. Jasmine Ku assumed the tenure on July 1, 2022. Charles Ma assumed the new tenure on September 13, 2022. Max Chen was dismissed on September 15, 2022.Ken Yu was dismissed on January 31, 2023. Adele Lin assumed the tenure on March 23, 2023.

Note 2 : The amount implies the proposed employees' remuneration for 2022 which was approved by the Board of Director on March 23, 2023 prior to the 2023 Shareholders' Meeting.

(3) The detail of the remuneration of Top 5 highiest paid managerial officers

			1 8	I			-						Unit : N	TD thousand				
	Compensation (A) (Note 2) All comp			Retirement a	llowance (B)	special all	rds and owance (C) te 3)	Emplo	yees' remun	eration(D) (N	Note 4)	Percent of A net profit af	Any remuneration from other					
Title	Name	The Company	All companies within the consolidation financial	The Company	All companies within the consolidation financial	The Company	All companies within the consolidation financial	The Company				within the consolidation The Co		All companies within the consolidation financial statement (Note 5)		The Company	All companies within the consolidation	invested businesses apart from
		company	statement (Note 5)	company	statement (Note 5)	company	statement (Note 5)	Cash dividends	Stock dividends	Cash dividends	Stock dividends	company	financial statement	subsidiaries (Note 7)				
Vice President	Ken Yu (Note 1)	3,448	3,448	0	0	2,971	2,971	0	0	0	0	2.67%	2.67%	None				
Vice President	Dawson Chu (Note 1)	720	720	4,328	4,328	0	0	0	0	0	0	2.10%	2.10%	None				
Senior Director	Jeffrey Hsiao (Note 1)	666	666	4,057	4,057	222	222	0	0	0	0	1.97%	1.97%	None				
President	Paul Yang (Note 1)	3,825	3,825	0	0	630	630	500	0	500	0	2.06%	2.06%	None				
Vice President	Alex Huang	2,892	2,892	0	0	664	664	260	0	260	0	1.59%	1.59%	None				

Note 1 : Dawson Chu and Jeffrey Hsiao were dismissed on April 8, 2022. Paul Yang assumed vice president on February 7, 2022 and transferred to president on July 1, 2022. Ken Yu was dismissed on January 31, 2023. Note 2 : Implies the salaries, job allowance and service pay in the most recent year.

Note 3 : Implies the amounts of all kinds of bonuses, incentives, travelling allowance, special allowance, various subsidies, housing, company cars, and other benefits in kind and other remuneration provided, including employee stock option certificates, restricted employee awards, and participation in cash capital increase, etc.

Note 4: It implies the proposed employees' remuneration for 2022 which was approved by the Board of Director on March 23, 2023 prior to the 2023 Shareholders' Meeting.

Note 5: It shall disclose the total remuneration amount of each item paid by all companies within the consolidation financial statement (including the Company).

Note 6: The net income after tax refers to it in the most recent year.

Note 7 : The Remuneration refers to the related remuneration such as the compensation, remuneration (including compensation for employees, Directors, and supervisor), employee dividend, and business execution expense received by the top 5 highiest paid managerial officers who serve as Directors, supervisors, or managers of reinvested business in addition to the subsidiaries.

- (4) Separately compare and describe total remuneration, as a percentage of net income stated in the parent company only financial reports or individual financial reports, as paid by the Company and by each other company included in the consolidated financial statements during the past 2 years to Directors, President, and Vice President, and analyze and describe remuneration policies, standards, and packages, the procedure for determining remuneration, and its linkage to operating performance and future risk exposure
 - 1. Separately compare and describe total remuneration, as a percentage of net income stated in the parent company only financial reports or individual financial reports, as paid by the Company and by each other company included in the consolidated financial statements during the past 2 years to Directors, President, and Vice President :

Total remuneration, as a percentage of net income stated in the parent company only financial reports, as paid by the Company and by each other company included in the consolidated financial statements during the past 2 years to Directors are 3.47% and -1.60% respectively for 2022 and 2021 according to the remuneration policies, standards, packages, and the procedure for determining remuneration, stipulated in the Company's Rules for Performance Evaluation of Board of Directors. Total remuneration, as a percentage of net income stated in the parent company only financial reports, as paid by the Company and by each other company included in the consolidated financial statements during the past 2 years to President and Vice President are 11.48% and -7.1% respectively for 2022 and 2021.

2. Remuneration policies, standards, and packages, the procedure for determining remuneration, and its linkage to operating performance and future risk exposure :

Please refer to the page 15 of the Annual Report for the remuneration policies to the Directors.

The remuneration policy for President and Vice President of the Company is based on the "Rules for Performance Evaluation of Managerial officers" of our company, the general salary level of the position in the industry, the scope of responsibilities of the position within the Company, and the contribution to the Company's operational objectives.

The procedure for determining the remuneration conforms to the Company's "Rules for Performance Evaluation of Directors" for the evaluation. In addition to considering the Company's overall operational performance, future business risks and development trends in the industry, the individual performance rates and contributions to the Company's performance shall also be taken into account to provide reasonable compensation. The relevant performance assessments and remuneration rationality are reviewed by the Compensation Committee and the Board of Directors, and the remuneration system is reviewed timely according to the actual business situation and relevant laws and regulations to balance sustainable business and risk management for the Company.

3.4 Implementation of Corporate Governance

(1) Implementation of Board of Directors

Seven (A) meetings were held by the Board of Directors in the most recent year (2022) with their attendance shown as follows:

Title	Name	Attendance in person (B)	Attendance by proxy	Attendance rate in person (%) (B/A)	Remarks
Chairman	Peter Chin	7	0	100%	Re-assigned to serve as Chairman from Vice Chairman on December 6, 2022.
Director	Jack Chen	7	0	100%	Retiring from the Chairman on November 25, 2022, effective on December 6, 2022.
Director	Hsi-Wei Investment Co., Ltd. Representative: Pei-Cheng, Yeh	7	0	100%	
Director	Jun Yle Investment Co., Ltd. Representative: Henry Kao	7	0	100%	
Independent director	Chia-Jung Wu	6	1	86%	
Independent director	Yi-Ying Wu	7	0	100%	
Independent director	Shu-Tzu Chen	7	0	100%	

Other noteworthy matters:

A. the Board Meeting's date, session, proposal contents, all Independent Directors' opinions and the Company's actions in response to the opinions if any of the following occurred:

(a) Matters specified in Article 14-3 of Taiwan's Securities and Exchange Act: Please refer to the below table.

(b) Other matters apart from the aforementioned where an independent director has a dissenting opinion or qualified opinion: None. Please refer to the below table.

B. The resolutions of Board of Directors in 2022 and up to the publication date of the Annual Report, and the effort made by directors in preventing Conflict of Interests when required: Please refer to the below table.

Date of Board Meeting	Term	Motions	Particulars described in Article 14-3 of the Securities and Exchange Act	All Independent Directors' opinions and the Company's actions in response to the opinions	Effort made by directors in preventing Conflict of Interests when required
January 20, 2022	1 st Meeting in 2022	2022 Corporate business plan.		Approved by all present Independent Directors without objection.	
January 20, 2022	1 st Meeting in 2022	The matters of the subsidiary Sprirox Cayman Corporation which the Company directly and indirectly owns 100% shareholding disposing of its subsidiary Maximo Trading (Shanghai) Co., Ltd.	V	Approved by all present Independent Directors without objection.	
January 20, 2022	1 st Meeting in 2022	The Company proposed to handle the capital reduction USD 4,156,823 of the subsidiary Spirox Cayman Corporation.	V	Approved by all present Independent Directors without objection.	
January 20, 2022	1 st Meeting in 2022	The Company proposed to invest the indirectly held subsidiary VESP Technology (Hefei) Co., Ltd by debt for equity swap through the subsidiary Hibon Investment Corporation with the limit of USD 3.6 million.	V	Approved by all present Independent Directors without objection.	
January 20, 2022	1 st Meeting in 2022	The Company proposed to lend USD 1.5 million to the subsidiary Global Future Investment Limited.	V	Approved by all present Independent Directors without objection.	
January 20, 2022	1 st Meeting in 2022	The Company proposed to reduce the endorsement/ guarantee USD 2 million for the subsidiary Global Future Investment Limited.	V	Approved by all present Independent Directors without objection.	
January 20, 2022	1 st Meeting in 2022	The Company complemented the purpose of endorsement/ guarantee for the subsidiary VESP Technology Corporation.	V	Approved by all present Independent Directors without objection.	

Date of Board Meeting	Term	Motions	Particulars described in Article 14-3 of the Securities and Exchange Act	All Independent Directors' opinions and the Company's actions in response to the opinions	Effort made by directors in preventing Conflict of Interests when required
January 20, 2022	1 st Meeting in 2022	Whether the Company's receivables which exceed the normal credit period by 3 months and are the significant amount belongs to the loan lending.	V	Approved by all present Independent Directors without objection.	
January 20, 2022	1 st Meeting in 2022	The 5 th transferring of the 6 th re-purchased treasury stock of the Company to employees.		Approved by all present Independent Directors without objection.	
January 20, 2022	1 st Meeting in 2022	The transferring of the6 th re-purchased treasury stock of the Company to the managers.		Approved by all present Independent Directors without objection.	
January 20, 2022	1 st Meeting in 2022	Reviewed the remuneration of the newly-appointed managers.		Approved by all present Independent Directors without objection.	
January 20, 2022	1 st Meeting in 2022	Reviewed the distribution of year-end bonus for the managers.	v	Approved by all present Independent Directors without objection.	Name of director: Henry Kao Avoidance reason: This director is the managerial officer of the Company involving in the personal remuneration interest. Voting participation: This director did not participate in the discussion and voting.
March 23, 2022	2 nd Meeting in 2022	Adoption of the Company's 2021 Business Report, Consolidated Financial Statement and Stand-alone Financial statement.		Approved by all present Independent Directors without objection.	
March 23, 2022	2 nd Meeting in 2022	The Company's 2021 earning distribution.		Approved by all present Independent Directors without objection.	
March 23, 2022	2 nd Meeting in 2022	The Company planned to distribute the cash by capital reserves.		Approved by all present Independent Directors without objection.	
March 23, 2022	2 nd Meeting in 2022	Approved the Company's Internal Control System Effectiveness and 2021 Internal Control System Statements.		Approved by all present Independent Directors without objection.	
March 23, 2022	2 nd Meeting in 2022	The Company proposed to loan NTD 100 million to VESP Technology Corporation.	V	Approved by all present Independent Directors without objection.	
March 23, 2022		Amendment made to partial Articles of the Company's "Articles of Incorporation".		Approved by all present Independent Directors without objection.	
March 23, 2022	2 nd Meeting in 2022	Amendment made to partial Articles of the Company's "Procedures for Acquiring or Disposing of Assets".	V	Approved by all present Independent Directors without objection.	
March 23, 2022	2 nd Meeting in	Amendment made to partial Articles of the Company's "Rules of Procedure for Shareholders' Meetings".		Approved by all present Independent Directors without objection.	
March 23, 2022		Stipulation of the convening date, location and purpose of 2022 general meeting of shareholders		Approved by all present Independent Directors without objection.	
March 23, 2022	2 nd Meeting in	The relevant matters of the general meeting of shareholders accepting the right of shareholder proposal.		Approved by all present Independent Directors without objection.	
March 23, 2022	2 nd Meeting in 2022	The 6 th transferring of the 6 th re-purchased treasury stock of the Company to the employees.		Approved by all present Independent Directors without objection.	
March 23, 2022	2 nd Meeting in 2022	Change of chief finance officer of the Company.	V	Approved by all present Independent Directors without objection.	
March 23, 2022	2 nd Meeting in 2022	Reviewed the remuneration of the newly-appointed managers.		Approved by all present Independent Directors without objection.	

Date of Board Meeting	Term	Motions	Particulars described in Article 14-3 of the Securities and Exchange Act	response to the opinions	Effort made by directors in preventing Conflict of Interests when required
March 23, 2022	2 nd Meeting in 2022	Distribution of special bonus to the managers.		Approved by all present Independent Directors without objection.	
May 11, 2022	3 rd Meeting in 2022	The Company proposed to reduce the amount of endorsement/ guarantee to Maximo Trading (Shanghai) Co., Ltd.	V	Approved by all present Independent Directors without objection.	
May 11, 2022		The Company proposed to adjust the amount of endorsement/ guarantee to Spirox Technologies (Shanghai) Corporation.	V	Approved by all present Independent Directors without objection.	
May 11, 2022	3 rd Meeting in 2022	The Company proposed to reduce the amount of endorsement/ guarantee to VESP Technology Corporation.	V	Approved by all present Independent Directors without objection.	
May 11, 2022		Whether the Company's receivables which exceed the normal credit period by 3 months and are the significant amount belongs to the loan lending.	V	Approved by all present Independent Directors without objection.	
May 11, 2022	3 rd Meeting in 2022	The Company proposed to transfer the total shares of indirect held subsidiary Beyond Engineering Corporation to the indirect held subsidiary Excellent Future Limited.	V	Approved by all present Independent Directors without objection.	
May 11, 2022	3 rd Meeting in 2022	The Company proposed to cancel the debt for equity swap to VESP Technology (Hefei) Co., Ltd through the subsidiary Hibon Investment Corporation.		Approved by all present Independent Directors without objection.	
May 11, 2022	3 rd Meeting in 2022	The indirectly held subsidiary Bright Future Cayman Limited by the Company proposed to increase the capital of the indirectly held subsidiary VESP Technology (Hefei) Co., Ltd.		Approved by all present Independent Directors without objection.	
May 11, 2022	3 rd Meeting in 2022	The Company proposed to increase the capital of the indirectly held Bright Future Cayman Limited through the subsidiary Spirox Cayman Corporation.	V	Approved by all present Independent Directors without objection.	
May 11, 2022	3 rd Meeting in 2022	The Company proposed to cancel the 2021 issuance of common stock for capital increase		Approved by all present Independent Directors without objection.	
May 11, 2022	3 rd Meeting in 2022	The Company proposed to renew the annual credit with the bank.		Approved by all present Independent Directors without objection.	
May 11, 2022	3 rd Meeting in 2022	Amendment made to partial Articles of the Company's "Corporate Governance Operation".		Approved by all present Independent Directors without objection.	
May 11, 2022	3 rd Meeting in 2022	Amendment made to partial Articles of the Company's "2018 Regulations Governing the First Share Repurchase and Transferring to Employees"		Approved by all present Independent Directors without objection.	
May 11, 2022		The Company proposed to transfer the shares to the employees at the price lower than the actual re-purchased price.		Approved by all present Independent Directors without objection.	
May 11, 2022	3 rd Meeting in 2022	To revise the announcement of the convening purpose of 2022 general meeting of shareholders of the Company.		Approved by all present Independent Directors without objection.	
May 11, 2022	3 rd Meeting in 2022	The remuneration for CPAs of the Company.	V	Approved by all present Independent Directors without objection.	
June 30, 2022	1 th Mosting in	Change of the chief accounting officer of the Company.	V	Approved by all present Independent Directors without objection.	
June 30, 2022	th · ·	Change of the internal auditor of the Company.	V	Approved by all present Independent Directors without objection.	
June 30, 2022	4 th Meeting in 2022	Change of the presidentof the Company.		Approved by all present Independent Directors without objection.	
August 10, 2022	5 th Meeting in 2022	The Company renewed the annual credit with the bank.		Approved by all present Independent Directors without objection.	
August 10, 2022	5 th Meeting in 2022	The Company complemented the purpose of the endorsement/ guarantee for the subsidiary Spirox Technologies (Shanghai) Corporation.	V	Approved by all present Independent Directors without objection.	

Date of Board Meeting	Term	Motions	Particulars described in Article 14-3 of the Securities and Exchange Act	All Independent Directors' opinions and the Company's actions in response to the opinions	Effort made by directors in preventing Conflict of Interests when required
August 10, 2022	5 th Meeting in 2022	Whether the Company's receivables which exceed the normal credit period by 3 months and are the significant amount belongs to the loan lending.	v	Approved by all present Independent Directors without objection.	
August 10, 2022	5 th Meeting in 2022	The Company proposed to terminate the proposal of "The subsidiary VESP Technology (Hefei) Co., Ltd. or its appointed related parties provide VESP Technology Corporation services such as technologies, managerial business strategy and consultancy, and so on and acquire its equity control through agreement control mode" approved on October 12, 2020 by the Board of Directors.	V	Approved by all present Independent Directors without objection.	
August 10, 2022	5 th Meeting in 2022	The 7 th transferring of the 6 th re-purchased treasury stock of the Company to the employees.		Approved by all present Independent Directors without objection.	
August 10, 2022	5 th Meeting in 2022	The transferring of the 6 th re-purchased treasury stock of the Company to the manager.		Approved by all present Independent Directors without objection.	
August 10, 2022	5 th Meeting in 2022	Reviewed the remuneration of the president.		Approved by all present Independent Directors without objection.	
August 10, 2022	5 th Meeting in 2022	Reviewed the remuneration of the new-appointed managers.		Approved by all present Independent Directors without objection.	
August 10, 2022	5 th Meeting in 2022	Reviewed the remuneration adjustment of the managers.		Approved by all present Independent Directors without objection.	
August 10, 2022	5 th Meeting in 2022	Distribution of special bonus for the managers.		Approved by all present Independent Directors without objection.	
November 8, 2022	2022	The subsidiary Spirox Cayman Corporation proposed to dispose of all the shareholding of Maximo Trading (Shanghai) Co., Ltd.	V	Approved by all present Independent Directors without objection.	
November 8, 2022	6 th Meeting in 2022	The subsidiary Spirox Cayman Corporation disposed of the convertible bond of Golden Faith Limited.	V	Approved by all present Independent Directors without objection.	
November 8, 2022	6 th Meeting in 2022	The subsidiary Bright Future Cayman Limited proposed to dispose all of shareholding of VESP Technology (Hefei) Co., Ltd. in which Bright Future Cayman Limited held 75.59% shareholding.	V	Approved by all present Independent Directors without objection.	
November 8, 2022	6 th Meeting in 2022	The Company proposed to reduce the amount of endorsement/ guarantee to Maximo Trading (Shanghai) Co., Ltd.	V	Approved by all present Independent Directors without objection.	
November 8, 2022	2022	The Company proposed to replenish the applications of NTD 25 million of endorsement/ guarantee to the subsidiary Jetek Technology Corporation.	V	Approved by all present Independent Directors without objection.	
November 8, 2022	6 th Meeting in 2022	The Company renewed the annual credit with the bank.		Approved by all present Independent Directors without objection.	
November 8, 2022	2022	The assessment of independence and eligibility and appointment of the CPAs of the Company.	V	Approved by all present Independent Directors without objection.	
November 8, 2022	2022	Amendment made to partial Articles of the Company's "Rules and Procedures of Board Meetings".		Approved by all present Independent Directors without objection.	
November 8, 2022	6 th Meeting in 2022	Amendment made to partial Articles of the Company's "Procedures for Handling Material Inside Information and Guard against Insider Trading Operation".		Approved by all present Independent Directors without objection.	
November 8, 2022	6 th Meeting in 2022	Stipulation of "Managerial Procedures for Preparation of Financial Statements"		Approved by all present Independent Directors without objection.	
November 8, 2022	6 th Meeting in 2022	Amendment made to the Company's "Internal Control System".	V	Approved by all present Independent Directors without objection.	

Date of Board Meeting	Term	Motions	Particulars described in Article 14-3 of the Securities and Exchange Act	response to the opinions	Effort made by directors in preventing Conflict of Interests when required
November 8,		Amendment made to the subsidiary's "Procedures for Acquiring or Disposing of	V	Approved by all present Independent	
2022	2022	Assets".	¥	Directors without objection.	
November 8,	6 th Meeting in	Stipulation of the Company's 2023 Audit Plan.		Approved by all present Independent	
2022	2022			Directors without objection.	
November 8,	6 th Meeting in	The 8 th Transferring of the 6 th re-purchased treasury stock of the Company to the		Approved by all present Independent	
2022	2022	employees.		Directors without objection.	
November 8, 2022	6 th Meeting in 2022	Transferring 6 th re-purchased treasury stock of the Company to the manager.		Approved by all present Independent Directors without objection.	
November 8, 2022	6 th Meeting in 2022	Reviewed the remuneration of the new-appointed managers.		Approved by all present Independent Directors without objection.	
November 8, 2022	6 th Meeting in 2022	Distribution of special bonus for the managers.		Approved by all present Independent Directors without objection.	
December 5, 2022	7 th Meeting in 2022	The subsidiary Shanghai Infinet Technology Co., Ltd. proposed to acquire 6.4% of shares of its subsidiary Hefei Spirox Technology Co., Ltd. in which it held 91.73% of shareholding.	V	Approved by all present Independent Directors without objection.	
December 5, 2022	7 th Meeting in 2022	Amendment made to the attachment "List of Authority Scope and Level" in "Rules for Authority Management" of the Company.		Approved by all present Independent Directors without objection.	
December 5, 2022	7 th Meeting in 2022	Elect Chairman of the Company.		Approved by all present Independent Directors without objection.	
January 11, 2023	1 st Meeting in 2023	2023 Business plan.		Approved by all present Independent Directors without objection.	
January 11, 2023	1 st Meeting in 2023	The Company proposed to retrieve CNY 30 million of endorsement/ guarantee to Maximo Trading (Shanghai) Co., Ltd.	V	Approved by all present Independent Directors without objection.	
January 11, 2023	1 st Meeting in 2023	The Company proposed to lend USD 3 million to the subsidiary Spirox International Limited.	V	Approved by all present Independent Directors without objection.	
January 11, 2023	1 st Meeting in 2023	Amendment made to partial Articles of "Board of Directors Evaluation Method" of the Company.		Approved by all present Independent Directors without objection.	
January 11, 2023	1 st Meeting in 2023	Amendment made to partial Articles of "Corporate Governance Operation" of the Company.		Approved by all present Independent Directors without objection.	
January 11, 2023	1 st Meeting in 2023	Amendment made to partial Articles of "Codes of Ethical Conduct" of the Company.		Approved by all present Independent Directors without objection.	
January 11, 2023	1 st Meeting in 2023	Amendment made to partial Articles of "Sustainable Development Best Practice Principles" (originally called Corporate Social Responsibility Best Practice Principles)" of the Company.		Approved by all present Independent Directors without objection.	
January 11, 2023	1 st Meeting in 2023	Amendment made to partial Articles of "Procedures for Ethical Management and Guidelines for Conduct" of the Company and its affiliates.		Approved by all present Independent Directors without objection.	
January 11, 2023	1 st Meeting in 2023	Release of the prohibition on managers from participation in competitive business		Approved by all present Independent Directors without objection.	
January 11, 2023	1 st Meeting in 2023	The 9 th and 10 th transferring of the 6 th re-purchased treasury stock of the Company to the employees.		Approved by all present Independent Directors without objection.	
January 11, 2023	1 st Meeting in 2023	Transferring 6th re-purchased treasury stock of the Company to the manager.		Approved by all present Independent Directors without objection.	
January 11, 2023	1 st Meeting in 2023	Reviewed the numeration adjustment of managers.		Approved by all present Independent Directors without objection.	

Date of Board Meeting	Term	Motions	Particulars described in Article 14-3 of the Securities and Exchange Act	response to the opinions	Effort made by directors in preventing Conflict of Interests when required
January 11, 2023	2025	Reviewed the distribution of year-end bonus for the managers.		Approved by all present Independent Directors without objection.	
February 21, 2023	2 nd Meeting in 2023	The Compnay proposed to repurchase stocks for transferring to the employees.		Approved by all present Independent Directors without objection.	
March 23, 2023	3 rd Meeting in 2023	Adoption of the Company's 2022 Business Report, Consolidated Financial Statements and Stand-alone Financial Statements.		Approved by all present Independent Directors without objection.	
March 23, 2023	3 rd Meeting in 2023	2022 Earnings distribution.		Approved by all present Independent Directors without objection.	
March 23, 2023	3 rd Meeting in 2023	The Company proposed to distribute cash by capital reverse.		Approved by all present Independent Directors without objection.	
March 23, 2023	3 rd Meeting in 2023	Stipulated the 2022 remuneration amount for the Directors and employees.		Approved by all present Independent Directors without objection.	
March 23, 2023	2023	Approved the Company's Internal Control System Effectiveness and 2022 Internal Control System Statements.		Approved by all present Independent Directors without objection.	
March 23, 2023	2023	The Company proposed to transfer the treasury stock to the employees at the price lower than the average re-purchase price.		Approved by all present Independent Directors without objection.	
March 23, 2023	2023	Stipulated the date, location and convening purpose of the 2023 Shareholders' Meeting.		Approved by all present Independent Directors without objection.	
March 23, 2023	3 rd Meeting in 2023	The Shareholders' Meeting accepted the related matters of shareholders' proposals.		Approved by all present Independent Directors without objection.	
March 23, 2023	2023	Whether the Company's receivables which exceed the normal credit period by 3 months and are the significant amount belongs to the loan lending.	V	Approved by all present Independent Directors without objection.	
March 23, 2023	2023	Withdraw the guarantee/ endorsement amount for VESP Technology (Hefei) Co., Ltd.	V	Approved by all present Independent Directors without objection.	
March 23, 2023	3 rd Meeting in 2023	Withdraw the guarantee/ endorsement amount for VESP Technology Corporation.	v	Approved by all present Independent Directors without objection.	
March 23, 2023	2023	Provide the guarantee/ endorsement amount for the subsidiary Jetek Technology Corp.	V	Approved by all present Independent Directors without objection.	
March 23, 2023	3 rd Meeting in 2023	Set up the Chief corporate governance officer.		Approved by all present Independent Directors without objection.	
March 23, 2023		Amendment made to the partial articles of the Company's "Standard Rules and Procedures of Handling Directors' Requirements".		Approved by all present Independent Directors without objection.	
March 23, 2023	3 rd Meeting in 2023	Stipulated the Company's "Rules Governing Financial and Business Matters Between this Corporation and its Affiliated Enterprises" and terminated the Company's "Rules Governing Financial and Business Matters Between this Corporation and Group Corporation and Particular Corporation".		Approved by all present Independent Directors without objection.	
March 23, 2023	2023	Amendment made to the partial articles of the Company's "Rules for Performance Evaluation and remuneration of Directors"		Approved by all present Independent Directors without objection.	
March 23, 2023	3 rd Meeting in 2023	Reviewed the remuneration adjustment for the managerial officers.		Approved by all present Independent Directors without objection.	
March 23, 2023	3 rd Meeting in 2023	Reviewed the remuneration for the newly-appointed managerial officers' remuneration.		Approved by all present Independent Directors without objection.	

Date of Board Meeting	Term	Motions	Particulars described in Article 14-3 of the Securities and Exchange Act	All Independent Directors' opinions and the Company's actions in response to the opinions	Effort made by directors in preventing Conflict of Interests when required
March 23, 2023	3 rd Meeting in 2023	Reviewed the Directors' special remuneration.		Approved by all present Independent Directors without objection.	Name of Director : Jack Chen Reason for avoidance : It involves the individual remuneration interest of this Director. Participation in voting: The Director did not participate in the discussion and voting.
March 23, 2023	3 rd Meeting in 2023	Distribution of special bonuses for the managerial officers.		Approved by all present Independent Directors without objection.	

C. Information of evaluation frequency and period, scope, method and content of self-evaluation (or peers) by the board members, and the implementation of the Board of Directors evaluation:

Γ	No.	Evaluation scope	Evaluation method	Evaluation period and frequency	Evaluation content
	1	Entire Board of Directors	Performance evaluation by external professional institution	From: January 1, 2022 To: December 31, 2022 Frequency: Once a year	Involvement degree of corporate business, decision making quality of Board of Directors, composition and structure of Board of Director, election and continuous advanced studies of directors and internal control.
	2	Functional committee	Performance evaluation by external professional institution	From: January 1, 2022 To: December 31, 2022 Frequency: Once a year	Involvement degree of corporate business, functional committee member's duty cognition, enhancement of decision-making quality of functional committee, composition and member election of functional committee and internal control.
	3	Individual board member	Self-evaluation by director members	From: January 1, 2022 To: December 31, 2022 Frequency: Once a year	Control of corporate targets and missions, directors' duty cognition, involvement degree of corporate business, internal relationship management and communication, profession and continuous advanced studies of directors and internal control.

Implementation of evaluations of the Board of Directors for 2022:

External evaluation institution				
	Name	Professional certificate	Expertise	Current title
	Tsung-Lin Kuo	CPA/CSIA	Planning and counseling for stock public offerings and listing on stock exchanges Fundraising, financing, and capital market strategies Application of auditing and accounting theory and practice Tax planning and consultation Investor relations (IR/PR)	Chairman of Taiwan Investor Relations Institute
Professional team members and expertise	Ya-Hui Lin	Accountant/ internal auditor	Planning and counseling for stock public offerings and listing on stock exchanges Consulting and counseling for mergers and acquisitions projects, and special project audits Planning and counseling for corporate investment structure and transaction models and processes Consulting for corporate organizational structure adjustment and financial planning Consulting services for internal control systems Financial statement audits and declaration of business tax settlements	CPA of the audit service department of PwC Taiwan
	Hui-Yi Cheng	Passed the bar examination/ civil service examination of law /license of professional procurement personnel of the Public Construction Commission	Disputes over management rights, consultation on corporate laws and regulations, Securities Exchange Act disputes, Securities and Futures Commission disputes, criminal lawsuits related to securities laws and regulations, disputes related to securities trading, insurance disputes	Lawyer of Chien Yeh Law Offices
Expert independence statement		he page 27 of the Annual Repo		
Evaluation method and standard	Listed Compan incorporation of questionnaires evaluated comp	ies and Article 3 of the Sam of the Corporate Governance for the overall Board of Dire anies, self-evaluation question	s to Article 37 of the Corporate Governance Best Practi- nel Template of "Rules for Performance Evaluation of 3.0-Sustainable Development Roadmap Guidelines to ectors (including functional committees). Combining the naires, and on-site interviews. a performance evaluation	f Board of Directors with the p plan and design evaluation be documents provided by the
Suggestion	 to the evaluation result. 1. Set up the functional committee of "Sustainable Development Committee". 2. Prepare the sustainability report according to the GRI standards published by the Global Re porting Initiatives (GRI). 3. Stipulate the succession plan of Board members and important managerial levels. 4. Stipulate the "Policies and Procedures of Risk Management" approved by the Board of Directors. 5. Stipulate the intellectual property management plan and introduce the Taiwan Intellectual Property Management System (TIPS). 6. Set up the dedicated corporate governance executive. 7. Evaluate the independence and competence of the CPAs with the reference of audit quality indicator (AQI). 8. The interim financial report shall be approved by the CPAs shall be published in two months after the end of the accounting year. 10. Hold the institutional investors' conference at least twice annually. 11. Prepare the English version of "Handbook for the Annual Meeting of Shareholders and Meeting Supplementary Information", "Annual Report", and "Annual Financial Report". 			

D. An evaluation of targets for strengthening of the functions of the board during the current and immediately preceding fiscal years, and measures taken toward achievement thereof

- (a)The election of the Company has adopted a candidate's nomination system since 2015 and the Audit Committee was established on June 11, 2015. According to Securities and Exchange Act, the significant proposal will be submitted to the Audit Committee first and then to the Board of Directors for resolution.
- (b)The authorization and duty of the Chairman and general manager which shall be served by different person were clearly divided in September 2018.
- (c)The Company stipulated "Board of Directors Remuneration and Evaluation Method" on November 13, 2018 for the stipulation of the Directors' remuneration according to the law to fully reflect personal performance and corporate long-term operation performance and comprehensively take the corporate operational risk into account.
- (d)The Company stipulated "Board of Directors Evaluation Method" on January 9, 2010 to practically implement the self-evaluation of the Board of Directors.
- (e)The incumbent members of Audit and Remuneration Committee are all the Independent Directors of the Company. The numbers of Independent Directors account for 43% of the Board of Directors, achieving the supervision and enhancing corporate governance.
- (f) The advanced study hour of every director all reaches 6 hours of 2022 which is better than the standard of 3 hours required by the competent authority.
- (g)In response to the Taiwan Investor Relations Institute's suggestions for improving the Board of Directors' performance evaluation, starting from the first quarter of 2023, the interim financial report will be approved by the Audit Committee and submitted to the Board of Directors for discussion and resolution.

Statement of Independence

The execution members are responsible for evaluating the performance of the Board of Directors (including its functional committees) of Spirox (hereinafter referred to as the "Evaluated Company"), and maintains a fair and objective attitude without any influence on independence. The statement is as follows :

- I. Neither the execution members nor their spouses and dependent relatives have any of the following :
 - 1. Significant financial interests directly or indirectly related to the Evaluated Company.
 - 2. Business relationships with the Evaluated Company or its Directors that would affect independence.
 - 3. Gifts or presents of significant value (not exceeding the general social etiquette standard) from the Evaluated Company, its directors, managerial officers, or major shareholders.
- II. The execution members have no relationships of spouse, direct blood relatives, direct in-laws, or second-degree relatives with blood ties with the Evaluated Company's Directors or managerial officers.
- III. Neither the execution members nor their spouse and dependent relatives hold any position as a director, managerial officers, or a position that directly and significantly affects the evaluation of the Evaluated Company.

Member : Tsung-Lin Kuo

- Member : Ya-Hui Lin
- Member : Hui-Yi Cheng

(2) Information on operation of Audit Committee

Job title	Name	Attendance in person (B)	Attendance By proxy	Attendance rate in person (%) (B/A)	Remarks
Independent director	Chia-Jung Wu	6	1	86%	None
Independent director	Yi-Ying Wu	7	0	100%	None
Independent director	Shu-Tzu Chen	7	0	100%	None

In most recent year, the Audit Committee held 7 (A) meetings, and the attendance of Independent Directors is as follows:

Other noteworthy matters:

A. When one of the following situations occurred to the operations of the Audit Committee, state the date, period, proposal contents, Independent Directors opinion, opinion with reservations or significant recommendation and resolutions of the Audit Committee, and the Company's actions in response to the opinions of the Audit Committee:

(a) Matters specified in Article 14-5 of the Taiwan's Securities and Exchange Act: Please refer to following table.

(b) In addition to the preceding matters, any matter that has not been passed by the audit committee, but has been adopted with the approval of two-thirds or more of all Board Directors : None. Please refer to the below table.

Date of Audit Committee meeting	Term	Proposal content	Independent Directors opinion, opinion with reservations or significant recommendation	Resolutions of the Audit Committee, and the Company's actions in response to the opinions of the Audit Committee
January 20, 2022	2022 1 st Meeting	The matters of the subsidiary Sprirox Cayman Corporation in which the Company directly and indirectly owns 100% shareholding disposing of its subsidiary Maximo Trading (Shanghai) Co., Ltd.	None	Approved by all present Independent Directors without objection.
January 20, 2022	2022 1 st Meeting	The Company proposed to handle the capital reduction USD 4,156,823 of the subsidiary Spirox Cayman Corporation.	None	Approved by all present Independent Directors without objection.
January 20, 2022	2022 1 st Meeting	The Company proposed to invest the indirectly held subsidiary VESP Technology (Hefei) Co., Ltd by debt for equity swap through the subsidiary Hibon Investment Corporation with the limit of USD 3.6 million.	None	Approved by all present Independent Directors without objection.
January 20, 2022	2022 1 st Meeting	The Company proposed to lend USD 1.5 million to the subsidiary Global Future Investment Limited.	None	Approved by all present Independent Directors without objection.
January 20, 2022	2022 1 st Meeting	The Company proposed to reduce the endorsement/ guarantee USD 2 million for the subsidiary Global Future Investment Limited.	None	Approved by all present Independent Directors without objection.
January 20, 2022	2022 1 st Meeting	The Company complemented the purpose of endorsement/ guarantee for the subsidiary VESP Technology Corporation.	None	Approved by all present Independent Directors without objection.
January 20, 2022	2022 1 st Meeting	Whether the Company's receivables which exceed the normal credit period by 3 months and are the significant amount belongs to the loan lending.	None	Approved by all present Independent Directors without objection.
March 23, 2022	2022 2 nd Meeting	Adoption the Company's 2021 Business Report, Consolidated Financial Statements and the Accompanying Financial Statements.	None	Approved by all present Independent Directors without objection.
March 23, 2022	2022 2 nd Meeting	Approved the Company's Internal Control System Effectiveness and 2021 Internal Control System Statements.	None	Approved by all present Independent Directors without objection.
March 23, 2022	2022 2 nd Meeting	The Company proposed to loan NTD 100 million to VESP Technology Corporation.	None	Approved by all present Independent Directors without objection.

			Independent	
Date of			Directors opinion,	Resolutions of the Audit Committee, and
Audit	Term	Proposal content	opinion with	the Company's actions in response to the
Committee		- ···F ·····	reservations or	opinions of the Audit Committee
meeting			significant	opinions of the Fudit Committee
			recommendation	
March 23,	2022 2 nd	Amendment made to partial Articles of the Company's "Procedures for Acquiring or Disposing of Assets".	None	Approved by all present Independent
2022	Meeting	Amenument made to partial Articles of the Company's Procedures for Acquiring of Disposing of Assets.	None	Directors without objection.
March 23,	2022 2 nd	Change of Chief Finance Officer of the Company.	None	Approved by all present Independent
2022	Meeting	Charge of Chief Finance Officer of the Company.	INOILE	Directors without objection.
May 11,	2022 3 rd	The Company proposed to reduce the amount of endorsement/ guarantee to Maximo Trading (Shanghai) Co., Ltd.	None	Approved by all present Independent
2022	Meeting	The company proposed to reduce the amount of endorsement, guarantee to waxing (shanghar) co., Ed.	None	Directors without objection.
May 11,	2022 3 rd	The Company proposed to adjust the amount of endorsement/ guarantee to Spirox Technologies (Shanghai) Corporation.	None	Approved by all present Independent
2022	Meeting	The Company proposed to adjust the amount of endorsement/guarantee to spirox recimologies (shanghar) Corporation.	None	Directors without objection.
May 11,	2022 3 rd	The Company proposed to reduce the amount of endorsement/ guarantee to VESP Technology Corporation.	None	Approved by all present Independent
2022	Meeting		INOILE	Directors without objection.
May 11,	2022 3 rd	Whether the Company's receivables which exceed the normal credit period by 3 months and are the significant amount belongs	Nama	Approved by all present Independent
2022	Meeting	to the loan lending.	None	Directors without objection.
May 11,	2022 3 rd	The Company proposed to transfer the total shares of indirect held subsidiary Beyond Engineering Corporation to the indirect	N	Approved by all present Independent
2022	Meeting	held subsidiary Excellent Future Limited.	None	Directors without objection.
May 11,	2022 3 rd	The Company proposed to cancel the debt for equity swap to VESP Technology (Hefei) Co., Ltd through the subsidiary Hibon	Ŋ	Approved by all present Independent
2022	Meeting	Investment Corporation.	None	Directors without objection.
May 11,	2022 3 rd	The indirectly held subsidiary Bright Future Cayman Limited by the Company proposed to increase the capital of the indirectly		Approved by all present Independent
2022	Meeting	held subsidiary VESP Technology (Hefei) Co., Ltd.	None	Directors without objection.
May 11,	2022 3 rd	The Company proposed to increase the capital of the indirectly held Bright Future Cayman Limited through the subsidiary		Approved by all present Independent
2022	Meeting	Spirox Cayman Corporation.	None	Directors without objection.
May 11,	2022 3 rd			Approved by all present Independent
2022	Meeting	The remuneration for CPAs of the Company.	None	Directors without objection.
June 30,	2022 4 th			Approved by all present Independent
2022	Meeting	Change of Chief Accounting officer of the Company.	None	Directors without objection.
June 30,	2022 4 th		Ŋ	Approved by all present Independent
2022	Meeting	Change of the internal auditor of the Company.	None	Directors without objection.
August 10,	2022 5 th		Ŋ	Approved by all present Independent
2022	Meeting	Review the 2022 Q2 Financial Statements.	None	Directors without objection.
August 10,	2022 5 th	The Company complemented the purpose of the endorsement/ guarantee for the subsidiary Spirox Technologies (Shanghai)	N	Approved by all present Independent
2022	Meeting	Corporation.	None	Directors without objection.
August 10,	2022 5 th	Whether the Company's receivables which exceed the normal credit period by 3 months and are the significant amount belongs	N	Approved by all present Independent
2022	Meeting	to the loan lending.	None	Directors without objection.
	<i>U</i>	The Company proposed to terminate the proposal of "The subsidiary VESP Technology (Hefei) Co., Ltd. or its appointed		Approved by all present Independent
August 10,	2022 5 th	related parties provide VESP Technology Corporation services such as technologies, managerial business strategy and	N	Directors without objection.
2022	Meeting	consultancy, and so on and acquire its equity control through agreement control mode" approved on October 12, 2020 by the	None	
	U	Board of Directors.		
November 8,	2022 6 th	The subsidiary Spirox Cayman Corporation proposed to dispose of all the shareholding of Maximo Trading (Shanghai) Co.,	N	Approved by all present Independent
2022	Meeting	Ltd.	None	Directors without objection.
November 8,	2022 6 th		N	Approved by all present Independent
2022	Meeting	The subsidiary Spirox Cayman Corporation disposed of the convertible bond of Golden Faith Limited.	None	Directors without objection.
November 8,	2022 6 th	The subsidiary Bright Future Cayman Limited proposed to dispose of all of shareholding of VESP Technology (Hefei) Co., Ltd.	N	Approved by all present Independent
2022	Meeting	in which Bright Future Cayman Limited held 75.59% shareholding.	None	Directors without objection.
November 8,	2022 6 th		N	Approved by all present Independent
2022	Meeting	The Company proposed to reduce the amount of endorsement/ guarantee to Maximo Trading (Shanghai) Co., Ltd.	None	Directors without objection.

Date of Audit Committee meeting	Term	Proposal content	Independent Directors opinion, opinion with reservations or significant recommendation	Resolutions of the Audit Committee, and the Company's actions in response to the opinions of the Audit Committee
November 8, 2022	2022 6 th Meeting	The Company proposed to replenish the applications of NTD 25 million of endorsement/ guarantee to the subsidiary Jetek Technology Corporation.		Approved by all present Independent Directors without objection.
November 8, 2022	ų	The assessment of independence and eligibility and appointment of the CPAs of the Company.	None	Approved by all present Independent Directors without objection.
November 8, 2022	2022 6 th Meeting	Amendment made to the Company's "Internal Control System".	None	Approved by all present Independent Directors without objection.
November 8, 2022	2022 6 th Meeting	Amendment made to the subsidiary's "Procedures for Acquiring or Disposing of Assets".	None	Approved by all present Independent Directors without objection.
November 8, 2022	2022 6 th Meeting	8 th Transferring 6 th re-purchased treasury stock of the Company to the employees.	None	Approved by all present Independent Directors without objection.
December 5, 2022	2022 7 th Meeting	The subsidiary Shanghai Infinet Technology Co., Ltd. proposed to acquire 6.4% of shares of its subsidiary Hefei Spirox Technology Co., Ltd. in which it held 91.73% of shareholding.	None	Approved by all present Independent Directors without objection.

- **B.** Implementation of recusals of Independent Directors with respect to any motions with which they may have a conflict of interest: specify the independent director's name, the content of the motion, the cause for recusal, and whether and how the independent director voted: None.
- C. Communication between the Independent Directors and the chief internal audit officer and the CPAs that serve as external auditor (including any significant matters communicated about with respect to the state of the Company's finance and business and the method(s) and outcomes of the communication):
 - (a) Communication between Independent Director and Internal Auditor:

The Audit Committee is composed of the entire Independent Directors. In 2022, the internal auditors, attending the Audit Committee Meeting, reported the audit implementation situation, including audit implementation situation, internal control deficiencies and improvement tracking, and corporate governance topics associated to Independent Directors. The communication meeting shall be convened at any time in case encountering significant abnormal matters.

The major matters of the communications between Independent Directors and internal auditor in 2022 :

Date	Communication highlight	Suggestion and corporate execution status	
March 23, 2022	 Audit work inspection, improvement plan, and initial implementation progress tracking thereof from October 2021 to February 2022. Audit operations planned and conducted from March to May 2022. Review of the effectiveness of the Company's Internal Control System and the Internal Control System Statement for 2021. 	No opinion from Independent Directors. (The 2021 Internal Control System Statement was submitted to the Board of Directors for the resolution after approved.)	
May 11, 2022	 Audit work inspection, improvement plan, and initial implementation progress tracking thereof from February to April 2022. Audit operations planned and conducted from May to August 2022. 	No opinion from Independent Directors.	
August 10, 2022	1. Audit work inspection, improvement plan, and initial implementation progress tracking thereof from May to July 2022.	No opinion from Independent Directors.	

Date	Communication highlight	Suggestion and corporate execution status
	2. Audit operations planned and conducted from August to November 2022.	
November 8, 2022	 Audit work inspection, improvement plan, and initial implementation progress tracking thereof from August to October 2022. Audit operations planned and conducted from November 2022 to January 2023. 2023 Audit plan. 	No opinion from Independent Directors. (The "2023 Audit Plan" was submitted to the Board of Directors for the resolution after approved.)

(b) Communication between Independent Directors and CPAs :

Independent Directors can communicate with the CPAs at any time regarding the financial and business status of the Company. Additionally, the CPAs attended the Board Meeting on March 23, 2022 to report on the annual audit report and on August 10, 2022 to report on the interim review report, having the fully discussion for the financial and business status of the Company as well as corporate governance issues with the Directors and Independent Directors.

(3) The state of the Company's implementation of corporate governance, any deviation from the Corporate Governance Best-Practice Principles for TWSE/TPEx Listed Companies, and the reason for any such deviation

Item			Difference from	
		No	Description	corporate governance practice principles for TWSE/GTSM Listed companies and reasons
1. Does the Company set and disclose corporate governance code of practice according to corporate governance practice principles for TWSE/GTSM-Listed companies?	1		The stipulated "Corporate Governance Best Practice Principles" has been published on the Company's website and uploaded to MOPS.	Not applicable.
2. Equity structure and shareholder right(1)Has the Company set internal operating procedures to deal with shareholder proposals, doubts, disputes and litigation matters, and does it implement these in accordance with its procedures?			The Company has stipulated "Rules of Procedure for Shareholders' meetings" and "Corporate Governance Best Practice Principles" and the spokesperson is responsible for properly handling shareholders' doubts, etc.	Not applicable.
(2)Does the Company have a list of those who ultimately control the major shareholders of the Company?	1		The Company controls the major shareholders and the ultimate controlling parties thereof through the register of shareholders provided by stock registration agent.	Not applicable.
(3)How does the Company establish its risk management mechanism and firewalls involving related enterprises?			The relevant regulations are stated in "Corporate Governance Best Practice Principles", "Rules of Procedure for the Supervision on the Subsidiaries", "Rules Governing Financial and Business Matters Between this Corporation, Group Corporation, and Particular Corporation", "Regulations Governing the Acquisition and Disposal of Assets", "Operational Procedures for Loaning Funds to Others" and "Operating Procedures of Endorsement/ Guarantees".	
(4)Has the Company set internal standards to prohibit the use of undisclosed insider information to trade securities on the market?			The relevant regulations are stated in "Procedures for Ethical Management and Guidelines for Conduct", "Codes of Ethical Conduct" and "Procedures for Handling Material Inside Information and Prevention of Insider Trading Management".	

	Implementation status			Difference from
Item		No	Description	corporate governance practice principles for TWSE/GTSM Listed companies and reasons
 3. Organization and responsibilities of the Board of Directors (1)Has the Company established a diversification policy or specific goal for the composition of its Board of Directors and has it been implemented accordingly? (2)Has the Company established other Functional Committee besides the Remuneration Committee and Audit Committee? 	~		Please refer to page 11-12. Not applicable.	Not applicable. Considering the operational practice, the Company has no plan of establishing other functional committee.
(3)Has the Company set performance assessment rules and methods for the Board of Directors and does it perform this evaluation every year?(4)Does the Company regularly evaluate the independence of the CPAs?	\$ \$		In January 2020, The Company established the "Rules for Performance Evaluation of Board of Directors" which stipulated that an external evaluation shall be conducted at least once every three years. In February 2023, the Company commissioned the Taiwan Investor Relations Institute to conduct a performance evaluation of the Board of Directors and submitted the results to the Board of Directors on March 23, 2023. The Audit Committee evaluates the independence of the CPAs in the fourth quarter every year and proposes the evaluation results to the Board of Directors for discussion. The evaluation process includes verifying whether the CPA has served the Company for seven years consecutively, whether the CPA receives any punishment, and whether there are any matters that may affect the independence in relation to the interaction with the Company.	Not applicable.
4. Does the Company appoint competent and appropriate corporate governance personnel and corporate governance officer to be in charge of corporate governance affairs (including but not limited to furnishing information required for business execution by Directors, assisting Directors' compliance of law, handling matters related to Board meetings and Shareholders' Meetings according to law, and recording minutes of Board meetings and Shareholders' Meetings?			On March 23, 2023, the Board of Directors resolved to appoint the manager of the finance department, the handling unit of Board of Directors, as the chief corporate governance officer to be responsible for corporate governance-related matters.	

				Implementa	ation status	Difference from
Item	Yes	No		J	Description	corporate governance practice principles for TWSE/GTSM Listed companies and reasons
5. Has the Company established communication channels with stakeholders (including but not limited to			The operation of Company is as f		nnels with different stakeholders of the	Not applicable.
shareholders, employees, customers, and suppliers) and set up a stakeholder section on the company's website to			Stakeholder	Concern issues	Communication channel and reply methods and frequency	
properly respond to important corporate social responsibility issues raised by stakeholders?			Competent authority	Regulation compliance, corporate governance, shareholders' rights	Regular promotional meetings, occasional Taiwan Stock Exchange questionnaire surveys. A dedicated contact person at the Stock Exchange with Mr. Cheng at extension 1062.	
			Shareholders and investors	Corporate governance, sustainable development, risk management, shareholders involvement, operation performance	Regular and irregular announcements on MOPS, media news, Shareholders' Meetings, and routine institutional investors' conference. Contact person: spokesperson Ms. Ni at extension 1079 and deputy spokesperson Mr. Chen at extension 7106.	
			Employees	Operation performance, career development, learning development, working environment, evaluation system, employee welfare, labor relations	Regular monthly meetings and department meetings: operational directions and updates; Email announcements every six months: performance management procedures; irregular email announcements: employee benefits, event information, educational training activities, and various management systems. Employee feedback is collected through department representatives on the Welfare Committee. Contact person: chairperson of Welfare Committee Ms. Lin at extension 6503.	

				Imple	mentation status	Difference from
Item	Yes	No			Description	corporate governance practice principles for TWSE/GTSM Listed companies and reasons
5. Has the Company established communication channels with stakeholders (including but not limited to shareholders, employees, customers, and suppliers) and set up a stakeholder section on the company's website to properly respond to important corporate social responsibility issues raised by stakeholders?			The operatio Company is Stake- holder Customer		n channels with different stakeholders of the Communication channel and reply methods and frequency The website regularly updates information on products and services. The Company participates in semiconductor trade shows and conferences to collaborate with manufacturers to showcase new product information and service offerings every year. Provide a customer service hotline and a call center email account. Set up advanced equipment display and training centers to provide the most efficient local services. Regularly visit customers to understand their needs and integrates the best solutions by discussing with manufacturers via email/phone/meetings. Sign the confidentiality agreements with customers. Contact person is Ms. Chen of business department at extension 2901. Sign the honest commitment clause with suppliers and follow the corporate self-discipline norms; evaluation of suppliers leads time, service, and quality; hold periodic communication and review meetings. Contact person: engineering service department Mr. Huang for the manufacturer at extension 2201, and purchasing department Ms. Weng for non-manufacturer suppliers at extension 7564.	companies and reasons Not applicable.
6. Has the Company appointed a professional stock affairs agency for shareholders affairs?	1		The Compar shareholders		Securities Corporation stock agency department for	Not applicable.

ItemYesNoDescription7. Disclosure of information (1)Does the Company set up website to disclose financial operations and corporate governance information? (2)Has the Company adopted other measures (such as English website, a designated person responsible for the collection and disclosure of information, implementation of the spokesman system, the legal entities announcements uploaded to website, etc.) to disclose information? (3)Does the Company announce and report the first, second, and third quarter financial statements as well as the operating status of each month before the prescribed deadline?✓The Company has a website that introduces various bus the disclosure of financial and corporate governance in out in accordance with relevant laws and regulations." The Company has established an English website to activities, and has assigned a dedicated person to col information, established and implemented a spokespersor Not applicable.(3)Does the Company have other important information for✓8.Does the Company have other important information for✓	nformation has been carried introduce various business llect and disclose company on system. Considering the operational practice,
 (1)Does the Company set up website to disclose financial operations and corporate governance information? (2)Has the Company adopted other measures (such as English website, a designated person responsible for the collection and disclosure of information, implementation of the spokesman system, the legal entities announcements uploaded to website, etc.) to disclose information? (3)Does the Company announce and report the annual financial statements within two months after the end of the fiscal year, and announce and report the first, second, and third quarter financial statements as well as the operating status of each month before the prescribed deadline? (3)Does the Company have other important information for (4) (5)Does the Company have other important information for (6) (7) (7) (8)Does the Company have other important information for (7) (7) (8)Does the Company have other important information for (7) (7) (8)Does the Company have other important information for (7) (7) (8)Does the Company have other important information for 	nformation has been carried introduce various business llect and disclose company on system. Considering the operational practice,
	the Company has no plan of announcement and report in advance.
 better understanding the Company's corporate governance system (including but not limited to interests and rights of employees, care for employees, relation with investors, relation with interested parties, continuing education of directors and supervisors, execution of risk management policies, liability insurance for the Company's directors and supervisors)? Committee in accordance with the law, and allocation of pension in Standards Act, the Company also listens to our emplotes and risk measuring standards, execution of customer policies, liability insurance for the Company's directors and supervisors)? Company's directors and supervisors)? Company's directors and supervisors)? Company also establishes handle shareholder proposals, doubts, or disputes, har report of relevant information with compliance of authority, and timely provides information that may af 3. Rights of stakeholders: The Company maintains smoothing with shareholders, customers, suppliers, employees, a protects their legal rights and interests. Matters regarding the advanced study of Directors and insurance are publicly disclosed on the MOPS according Stakeholders, "Procedures for Ethical Management and "Code of Ethical Conduct" to ensure proper risk context. 	ated the employee welfare accordance with the Labor loyees' voices to understand th labor and management. ders' Meetings annually in sonable discussion time for or shareholders to speak or s a spokesperson system to ndles the announcement and f regulations of competent ffect investors' decisions. oth communication channels and banks, and respects and and the purchase of liability ing to the regulations. asures such as the "Customer re for the Supervision on the and Guidelines for Conduct"

			Implementation status	Difference from
				corporate governance
Item	Yes	No	Description	practice principles for
			t	TWSE/GTSM Listed
(1) D $(1)^{1}$ $(1)^{1$				companies and reasons
(1) Partial items which were not scored, and improvement n			•	
			the Board of Directors, the specific management objectives and implementation sta	itus of the diversification
policy shall be disclosed on the Company's website and a				
2. At least two Independent Directors shall personally attend 3. The evaluation and remuneration of the internal auditors l			mitted to the Board Meeting on January 11, 2023 and the improvement was completed	ad
(2) Partial items which were not scored shall be improved p				
· · · ·		•	Disclosure of Material Information of Companies with Listed Securities", the signi-	ficant information will be
simultaneously released since 2024.	incatio	ii anu	Disclosure of Material information of companies with Listed Securities, the signi-	incant information will be
2. Board of Directors resolution items have been added to th	e Englis	h cor	npany website.	
3. The interim financial report has been approved by the Au	lit Com	mittee	and submitted to the Board of Directors for discussion.	
			members, with majority of the members being Independent Directors, and at least or	
	all be e	stablis	shed. The composition, responsibilities, and operation of the committee shall be dis	closed on the Company's
website, Annual Report, and the MOPS.				
	be resp	onsib	le for corporate governance-related matters, and the scope of duties and advanced	study situation have been
explained on the Company's website and Annual Report.	. 1	1		
operational situation, and are reported to the Board of Dir			h approval of Board of Directors, disclosing the scope of risk management, orga	anizational structure, and
• •			, including the percentage (which can be a fixed amount, fixed rate, or a reasonab	le range) of distributable
profits (or annual earnings), as well as the distribution rat		•		ie runge) of distributable

Policies shall be formulated to reflect operational performance or results appropriately in employee compensation, and disclosed on the Company's website or Annual Report.
 Policies shall be formulated for greenhouse gas reduction, water conservation, or other waste management, including reduction targets, promotion measures, and achievement status.

(4) Organization, responsibilities, and operation status of the Remuneration Committee : 1. Information on members of the Remuneration Committee

				April 23, 2023
Identity	Condition Name	Professional qualification and experience	Status of independence	Concurrently serve as the member of Remuneration Committee in other public company
Independent Director (Convener)	Yi-Ying Wu	The Compensation Committee is composed of all Independent	 The Independent Director themselves, their spouse, and relatives within the second degree of kinship do not serve as Directors, supervisors, or employees of the Company or any other affiliated companies, do not 	None
Independent Director	Chia-Jung Wu	Directors. Please refer to pages 8-12 of the Annual Report for the "professional qualifications and experience" of the committee members.	hold any shares of the Company, and do not serve as Directors, supervisors, or employees of any companies which have specific relationships to the Company.	1
Independent Director	Shu-Tzu Chen		1	• They have not provided any compensation for business, legal, financial, accounting, or other services to the Company or its affiliated companies in the most recent 2 years.

April 23 2023

2. Operation of the Remuneration Committee

(1) There are 3 members in the Company's Remuneration Committee.

(2) Current tenor : August 13, 2021 to August 12, 2024. The Remuneration Committee held 4 (A) meetings

in the recent year (2022) and attendance of the members is shown as below \vdots

Title	Name	Attendance in person (B)	Attendance By proxy	Attendance rate in person (%) (B/A)	Remark
Convenor	Yi-Ying Wu	4	0	100%	None
Member	Chia-Jung Wu	3	1	75%	None
Member	Shu-Tzu Chen	4	0	100%	None

Other noteworthy matters :

1. If the Board of Directors does not accept, or amends, any recommendation of the Remuneration Committee, specify the Board Meeting date, meeting session number, content of the recommendation(s), the outcome of the resolution(s) of the Board of Directors, and the measures taken by the Company with respect to the opinions given by of the remuneration committee (e.g., if the salary/compensation approved by the board is higher than the recommendation of the Remuneration Committee, specify the difference(s) and the reasons) : None.

- 2. With respect to any matter for resolution by the Remuneration Committee, if there is any dissenting or qualified opinion of a committee member that is on record or stated in writing, specify the Remuneration Committee meeting date, meeting session number, content of the motion, the opinions of all members, and the measures taken by the Company with respect to the members' opinion : None.
- 3. The Remuneration Committee meeting date, meeting session number, content of the motion, the opinions of all members, and the measures taken by the Company : Please refer to the below table.

Remuneration Committee	Major matters	Resolution result	The Company's action regarding the opinion of Remuneration Committee
2022 1 st Meeting January 20, 2022	 To Transfer the re-purchased stock of the Company to the managerial officers. To review the remuneration of newly-appointed managerial officers. To review the year-end bonus distribution for the managerial officers. 	Approved by all committee members	Submitted to Board of Directors and passed by all attending Directors
2022 2 nd Meeting March 23, 2022	 To review the special bonus distribution for the managerial officers. To review the remuneration of newly-appointed managerial officers. 	Approved by all committee members	Submitted to Board of Directors and passed by all attending Directors
2022 3 rd Meeting August 10, 2022	 To Transfer the re-purchased stock of the Company to the managerial officers. To review the remuneration of General Manager To review the remuneration of newly-appointed managerial officer To review the remuneration adjustment for the managerial officers To review the special bonus distribution for the managerial officers 	Approved by all committee members	Submitted to Board of Directors and passed by all attending Directors
2022 4 th Meeting November 8, 2022	 To transfer the re-purchased stock of the Company to the managerial officers To review the remuneration of newly-appointed managerial officers To review the special bonus distribution for the managerial officers 	Approved by all committee members	Submitted to Board of Directors and passed by all attending Directors

(3)Regular review of remuneration

The purpose of establishing the Remuneration Committee is to assist the Board of Directors in formulating policies, systems, standards, and structures for performance evaluation and compensation of Directors, supervisors, and managerial officers in accordance with the Company's corporate culture, in order to achieve the objective of sustainable operation. The Remuneration Committee shall convene at least two meetings each year and may convene meetings as necessary to make suggestions to the Board of Directors for its decision-making reference.

The responsibilities and duties of the Company's Remuneration Committee are as follows:

- A. To establish and periodically review policies, systems, standards, and structures for the performance evaluation and compensation of Directors and managerial officers.
- B. Regularly evaluate and determine the compensation of Directors and managerial officers.
- C. In case the Board of Directors does not adopt or amend the recommendations of the Remuneration Committee, it shall be implemented by the present of more than two-thirds of all Directors with the consent of majority of attending Directors, and shall specifically explain whether the approved compensation is better than the recommendation of the Remuneration Committee.
- D. If the compensation approved by the Board of Directors is better than the recommendation of the Remuneration Committee, in addition to the differences and reasons which shall be recorded in the minutes of the Board Meeting, the information shall be disclosed in accordance with the regulations from the date of occurrence.
- The Committee shall execute the preceding responsibilities and duties in accordance with the below principles :
- A.The performance evaluation and compensation of Directors, supervisors, and managerial officers shall refer to the general level of industry and take the rationality of the relationship with individual performance, company performance, and future risks.
- B. Directors and managerial officers shall not be guided to engage in risk-taking behavior to pursue compensation.
- C. The proportion of short-term performance-based bonuses and the distribution timing of variable compensation payments for Directors and senior managerial officers shall be determined in consideration of industry characteristics and the nature of the Company's business.

(5) The implementation of the Company's promotion of sustainable development, any deviation from the Sustainable Development Best Practice Principles for TWSE/TPEx Listed Companies, and the reason for any such deviation :

			Difference from Sustainable	
Item	Yes	No	Description	Development Best Practice Principles for TWSE/TPEx Listed Companies
 Does the Company establish a governance structure to achieve sustainable development, and set up a dedicated (part-time) unit to promoted sustainable development, which is authorized by the Board of Directors to handle senior management, and supervised by the Board of Directors? 		1	The dedicated (concurrent) sustainable development unit has not been established yet. The future relevant affairs are planned to be integrated the contact person of each stakeholder by the handling unit of the Board of Directors and the practical operation information will be submitted to the Board of Directors.	The Company has not established the dedicated (concurrently) sustainable development unit
2. Does the Company conduct risk assessments on environmental, social and corporate governance issues related to company operations according to the principle of materiality, and formulate relevant risk management policies or strategies ?		~	The risk evaluation of the Company includes the subsidiaries in the consolidated financial statements. However, the policies or strategies have not established for the practical risk management operations. The Company plans to assign dedicated personnel for the contact person of stakeholders. In the future, the Board of Directors' handling unit will consider the practical experience of stakeholder contact person to understand their concerns about various issues and set or revise risk management policies or strategies which will be submitted to the Board of Directors' for approval and then reported to the Shareholders' Meeting.	The Company has not stipulated the policies or strategies for the operation of risk management practice
 3. Environmental issues (1) Does the Company establish proper environmental management systems based on the characteristics of their industries ? 	1		The Company operates in the electronic distribution industry and has established the "Greenhouse Gas Examination Management Procedures" and "Business Waste Management Procedures" in our manufacturing units. The Company complies with environmental regulations in conducting the related affairs.	Not applicable.
(2) Does the Company endeavor to utilize all resources more efficiently and use renewable materials which have low impact on the environment ?	1		The Company practices energy conservation and emission reduction, replace all lighting with more energy-efficient LED lights, implements waste classification and recycling to reduce the environmental impact and pollution.	Not applicable.
(3) Does the Company assess the potential risks and opportunities of climate change on its present and future operation, and take measures to respond to climate-related issues ?	•		The manufacturing unit has stipulated the "Greenhouse Gas Examination Management Procedures", representing the senior managerial level to promise the construction of greenhouse gas examination team for carrying out the relevant missions.	Not applicable.

				Difference from Sustainable					
Item	Yes	No		Development Best Practice Principles for TWSE/TPEx Listed Companies					
(4)Does the Company conduct assessment on greenhouse gas, water consumption and waste for the last two years, and establish company strategies for energy conservation and carbon reduction, greenhouse gas reduction, water saving	~		and "Business Waste M water-saving, and green % The Company's work or wastewater. The elec self-management statist	anagement Procedures" and house gas reduction on the C ting environment is mainly in tricity carbon emissions mak ical greenhouse gas emissior 2, the Company set the targe :	has disclosed the policies of ene Company website. In office buildings which do not e up the majority of the environ as examination is in category 1,	Examination Management Procedures" ergy-saving, carbon reduction, produce a large amount of air pollution umental impact. The Company's negligible; therefore, it is disclosed as 0. ared with 2022, and the implementation	Not applicable.		
and waste management?			Examination period	Greenhouse gas emission (ton/CO2e/year)	ç	nd accomplishment situation			
			2022	1,839	Target was to reduce 3% in 202 reduction is 0.65%.	22 compared with 2021. The actual			
			2021	1,851					
			complies with govern	ment water conservation pol	er level information provided by licies, reviewing the water level l washing faucets by one-third.	the Water Resources Agency and indicators to make corresponding			
			Examination period	Water consumption (ton/year)	Reduction target an	nd accomplishment situation			
			2022	10,497	Target was to reduce 3% in 202 reduction is 13%.	compared with 2021. The actual			
					2021	12,045			
			resource utilization e for documents, etc. The main business of S of hazardous waste is fr	fficiency such as recycling a pirox is the machinery agenc om its subsidiary (VESP Tec he statistics for the past two	nd re-using of packaging materi y without the production lines a chnology) using chemical substa	to reduce paper usage; Improving als and carton, double-sided use of paper and manufacturing processes. The source nces to grind chips, resulting in waste hnology was no longer to be a subsidiary			
			Examination period	Hazardous waste (ton)	Non-hazardous waste (ton)				
			2022	1.484	4.18				
			2021	1.56	5.00				
			order to reduce green 1. Set up a main power leaving work to save 2. Choose energy-savin loading. 3. Set the air conditionit 4. Use energy-saving ar protect employees' vi 5. Encourage employee	house gas emissions : switch for the lighting syster energy. g refrigerators, air conditione ng temperature to 26 degrees Id environmentally friendly I sion.	n and air conditioning, so that e ers, and water dispensers with n Celsius to reduce power loadin	h does not flash to save energy and			

			Implement status	Difference from Sustainable
Item	Yes	No	Description	Development Best Practice Principles for TWSE/TPEx Listed Companies
 4. Social issues (1) Does the Company formulate appropriate management policies and procedures according to relevant regulations and the International Bill of Human Rights ? 	5		The Company follows the local regulations of each operational location, obeying the internationally recognized human right standard such as "International. Bill of Rights", "International Labor Organization-Declaration of Fundamental Principles and Rights at Work", "Universal Declaration of Human Rights", "International Labor Convention", etc., adopts the action which conforms to "Responsible Business Alliance Code of Conduct", stipulates the human rights policy and regularly assesses human rights risks, treating all employees, contractors, temporary workers, and interns, etc. with dignity and respect. The human rights policy covers all employees, affiliated companies, suppliers/outsourcers/distributors/agents/contractors, and other contractual partners, customers, and communities. In terms of policies, Spirox has the internal regulations for "attendance management", "prevention of sexual harassment", "recruitment and employment management", etc., clearly stating the protection of employees' rights in terms of age, working hours, leave, gender, and other aspects to ensure that the colleagues receive proper care. The Company has established mitigating measures and supervision mechanisms in various evaluation aspects through a human rights risk framework to safeguard employees' human rights.	Not applicable.
(2) Does the Company formulate and implement reasonable employee benefits measures (including remuneration, vacation and other benefits, etc.), and appropriately reflect operating performance or results in employee remuneration ?	•			Not applicable.

			Implement status	Difference from Sustainable
Item	Yes	No	Description	Development Best Practice Principles for TWSE/TPEx Listed Companies
(3) Does the Company provide a healthy and safe working environment and organize training on health and safety for its employees on a regular basis ?	1		Occupational Safety and Health Policy The Company stipulates the policies with the compliance of the core concept of disaster prevention and disaster mitigation, the regulations of the Occupational Safety and Health Act and the regulations of the customers and relevant parties. The Company continuously strives to promote a culture of occupational safety and strengthen the protection management of operational personnel to create a safe working environment and build a healthy and happy workplace with respects of the requirements of stakeholders for occupational safety and health. Labor Work Environment Monitoring To ensure that workers are protected from the hazards of harmful substances in the workplace and to provide a healthy and comfortable working environment, the Company conducts two environmental monitoring sessions per year to understand the exposure status of employees. The Company provides on-site health services at least once a month, regularly holds seminars on physical and mental health, and conducts health inspection for all employees in the fourth quarter every year. Furthermore, the Company holds firefighting protection emergency response training to maintain the safety of employees and assets in June and December of each year. A firefighting safety education and training session for the building was conducted, with a total of nine representatives from various units participating in December of 2022. Company certification : healthy workplace certification.	Not applicable.
(4) Does the Company provide its employees with career development and training sessions ?	1		The Company has designed a dual-track promotion system to assist colleagues in planning their career development and provide internal and external training for deepening expertise in professional fields or enhancing management capabilities.	Not applicable.
(5) Does the Company comply with relevant regulations and international standards on the health and safety of customers, customer privacy, marketing and labeling of products and services, and formulates relevant policies and procedures to protect consumer rights and handling complaints ?	1			Not applicable.
(6) Does the Company formulate and implement supplier management policy, requiring suppliers to follow relevant regulations on issues such as environmental protection, occupational safety and health or labor rights ?		~	The Company has not formulated the supplier management policy for the practical operation situation.	The Company has not stipulated the supplier management policies.

			Implement status	Difference from Sustainable			
Item				Development Best Practice			
Itelli	Yes	No	Description	Principles for TWSE/TPEx			
				Listed Companies			
5. Does the Company compile corporate		<	The Company has no plan of preparing the sustainability report.	No plan has been made.			
social responsibility reports or reports							
that disclose the Company's							
non-financial information based on							
international CSR compiling standard							
or guidelines? Is the report accredited							
from accreditation agency or third-party							
verification organization?							
6. If the Company makes its own corporate	6. If the Company makes its own corporate social responsibilities principles according to the "Rules of Corporate Social Responsibility Best Practice Principles for						
	TWSE/GTSM-Listed Companies", please state the differences :						
Not applicable. The Company has not for	Not applicable. The Company has not formulated "Sustainable Development Best Practice Principles", but the daily operation still conforms to the laws and regulations and the spirit						
thereof.							

7. Any other important information that helps to understand the conduct of corporate social responsibility : None.

(6) The implementation of the Company's performance in the area of ethical corporate management, any deviation from the Ethical Corporate Management Best Practice Principles for TWSE/TPEx Listed Companies, and the reason for any such deviation :

			Difference from Ethical	
				Corporate Management
Item	Yes	No	Description	Best Practice Principles
	103	110	Description	for TWSE/TPEx Listed
				Companies
1. Establishment of ethical corporate management policies and				
program	✓		The Company has established the "Procedures for Ethical Management and	Not applicable.
(1) Does the Company formulate ethical corporate management			Guidelines for Conduct " which have been approved by the Board of Directors. The	
policy that approved by the Board of Directors, and			ethical code of conduct policies is disclosed in the Annual Report, company website,	
declare its policies and procedures in its guidelines and			and other promotional materials. The Directors and senior managerial level are	
external documents, as well as the commitment from its			requested to issue a statement of declaration with the compliance of the ethical code	
Board and top executives to implement the policies?	of conduct policies. Additionally, the employees are requested to abide by the ethical			
			code of conduct policies as a condition of employment as well.	

			Implementation status	Difference from Ethical
Item		No	Description	Corporate Management Best Practice Principles for TWSE/TPEx Listed Companies
 (2) Has the Company established an evaluation mechanism to assess the unethical conducts risk, and regularly analyzes and evaluates business activities with high potential unethical conducts, and formulates a precaution plan which at least covered listed activities stated in Paragraph 7, Article 2 of the "Ethical Corporate Management Best Proactive Principles for TWSE/TPEx Listed Company"? (3) Does the Company establish policies to prevent unethical conduct with clear statements regarding relevant procedures, guidelines of conduct, punishment for violation, rules of appeal, the commitment to implement the policies, and review the policy regularly? 	•		The Company, in accordance with the "Ethical Corporate Management Best Practice Principles for TWSE/GTSM Listed Companies" and relevant government letter, has updated the "Procedures for Ethical Management and Guidelines for Conduct" and appointed the back office of the Group as the responsible unit for regularly analyzing and assessing business activities within the scope of operations that have a higher risk of unethical behavior. Based on this analysis, the unethical behaviors prevention scheme will be stipulated, and the standard operating procedures and guidelines for each scheme will be established. During the engagement of business operations, in addition to the conformity of the laws and regulations, the Company includes criteria for identifying unjust enrichment, procedures for handling relevant situations, and disciplinary measures for violators in the "Procedures for Ethical Management and Guidelines for Conduct". The communication with relevant units and personnel shall not involve unethical behaviors and the effectiveness of each control points shall be inspected through the	Not applicable. Not applicable.
 2. Fulfill operations integrity policy (1) Does the Company evaluate business partners' ethical records and include ethics-related clauses in business contracts ? 	1		internal audit. The Company's personnel explains the corporate ethical code of conduct policies and related regulations to relevant parties, evaluates the integrity of business partners during the engagement of business operations, and submits the contracts and related documents to legal specialist for review.	

				Implementation status	Difference from Ethical
				L	Corporate Management
Item	• •				Best Practice Principles
	Yes	No		Description	for TWSE/TPEx Listed
					Companies
(2) D $(1, 0)$ $(1, 1)$ $(1, 1)$ $(1, 1)$ $(1, 1)$ $(1, 1)$ $(1, 1)$ $(1, 1)$			The Company has	designated the back office of the Group as a dedicated unit, which is subordinate to the	
2) Does the Company establish an exclusively dedicated unit			Board of Directors	The main responsibilities of the unit include the following: reported the latest relations	Not applicable.
supervised by the Board to be in charge of corporate				1 status to the Board of Directors respectively on May 11, 2022, January 11, 2023, and	
integrity, and regularly (at least once a year) report to the				d supersized the implementation status through the auditing by the internal audit units :	
Board about the implementation of ethical corporate			1. Assist in integra		
management policy and the plan against unethical conducts?				latory requirements to establish anti-fraud measures to ensure integrity in business	
conducts ?			2. Regularly analyz		
			and develop	unethical behaviors prevention scheme accordingly. Establish standard operating guidelines for each scheme will be established	
				al organization, structure, and responsibilities, and establish mutual supervision and	
			balance mechan	nisms for business activities with higher risks of dishonest behavior within the scope of	
			business operat	rdinate the advocacy and training of ethical policies	
				system to ensure the effectiveness of its execution	
				d of Directors and managerial level in verifying and evaluating the effectiveness of	
				ventive measures for implementing ethical code of conduct policies, and regularly	
				herence to relevant business processes and create reports accordingly	
			7. Prepare and prop		
				commitments, execution status, etc. thereof.	
			Item	Implementation status	
			Lea compliance	The Board of Directors resolved to amend the "Corporate Governance Best	
				Practice Principles" and the "Procedures for Ethical Management and Guidelines for Conduct" on May 11, 2022, and January 11, 2023. The revised	
				content of the "Corporate Governance Best Practice Principles" includes that	
				Directors related to corporate governance evaluation indicators shall not trade	
				their stocks in thirty days prior to the annual financial report announcement and	
				in fifteen days prior to quarterly financial report announcement. An email was	
				sent to remind Directors on February 22, 2023.	
			Organizational plan	Implemented 2023 organization adjustment which was be effective on January 1, 2023.	
			Propaganda	· Advocated the significance of ethical code of conduct (including important	
			and training	transaction) based on the agenda content in the regular (including executive	
				meetings and monthly meetings). 24 meetings were held in 2022 at a total of	
				470 people.	
				• Already planned to promote the ethical code of conduct (including prohibition	
			Departing	of insider trading) in the training sessions for the new employees since 2023.	
			Reporting system	Did not receive any relevant report in 2022.	
			Commitment	Requested Directors and senior managerial level to issue a statement of	
				compliance with the ethical code of conduct policies, and to required employees	
			L	to abide by the policy as a condition of employment.	

			Implementation status	Difference from Ethical
Item	Yes	No	Description	Corporate Management Best Practice Principles for TWSE/TPEx Listed Companies
 (3) Does the Company establish policies to prevent conflicts of interest and provide appropriate communication channels, and implement it ? (4) Has the Company established effective systems for both accounting and internal control to facilitate ethical corporate management, and audit the implementation of policies of preventing unethical conduct, either by internal 			The Company's "Procedures for Ethical Management and Guidelines for Conduct" and "Code of Ethics Conduct" both include policies to prevent conflicts of interest. In case any conflict-of-interest situation is discovered, employees can report it to their direct supervisor and dedicated unit, or the relevant stakeholders contact person and the supervisor or dedicated unit will handle the situation appropriately. The Company's accounting system must not have any off-the-books or undisclosed accounts and shall be reviewed regularly. The audit unit shall design the audit tasks with an overall consideration when planning, and reports to the Board of Directors after execution to ensure the effectiveness of the internal control system	Not applicable.
auditors or CPAs on a regular basis ?(5) Does the Company regularly hold internal and external educational trainings on operational integrity ?	1		Advocated the significance of ethical code of conduct (including important transaction) based on the agenda content in the regular (including executive meetings and monthly meetings). 24 meetings were held in 2022 at a total of 470 people. Already planned to promote the ethical code of conduct (including prohibition of insider trading) in the training sessions for the new employees since 2023.	
 3. Report system operating status (1) Has the Company set specific report and reward system to facilitate the report channel and assign appropriate specialist accepting to spot the reported object ? (2) Does the Company establish standard operating procedures for confidential reporting on investigating accusation cases 			The Company encourages both internal and external personnel to report any dishonest or inappropriate behavior, and rewards them with bonuses based on the severity of the reported situation. Any internal personnel who make false reports or malicious accusations will face disciplinary action, and those with severe circumstances shall be dismissed. The Company has established a reporting mailbox (Spirox-legal@spirox.com) for both internal and external personnel to report incidents, and the legal department of the Group back office is responsible for receiving these reports. The Company's "Procedures for Ethical Management and Guidelines for Conduct" clearly specifies the standard operating procedures, follow-up measures, and	Not applicable.
and measures for follow-up ?(3) Has the Company set measures to protect whistleblowers do not suffer for which he or she reported ?	1		confidentiality mechanisms that the dedicated unit must follow when receiving reports. The Company's "Procedures for Ethical Management and Guidelines for Conduct" clearly states that the Company is committed to protecting whistleblowers from any improper treatment as a result of reporting incidents, and also requires that individuals involved in handling the reported incidents maintain confidentiality regarding the identity of the whistleblower and the content of the report	Not applicable.

			Difference from Ethical			
Item		No	Description	Corporate Management Best Practice Principles for TWSE/TPEx Listed Companies		
4. Enhance information disclosure Does the Company disclose the information of implementation and results of integrity management on its website and the Market Observation Post System ?	-		The Company discloses the stipulated "Procedures for Ethical Management and Guidelines for Conduct" on the corporate website and MOPS.	Not applicable.		
 5. If the Company develops its own integrity operation rules according to the "Integrity Operation Best Practice Principles for TWSE/GTSM-Listed Companies", please state the differences : The Company has formulated the Procedures for Ethical Management and Guidelines for Conduct in accordance with the "Ethical Corporate Management Best Practice Principles for TWSE/GTSM Listed Companies" and practically operated accordingly. 						
6. Other important information for better understanding of the int	egrity	y opei	ration : None.			

(7) Where to search the corporate gorvernmance related rules or procedures of the Company :

Please refer to the section of stakeholders on the corporate website : http://www.spirox.com.tw/investor/internal-policy

(8) Other significant information that will provide a better understanding of the implementation of the Company's corporate governance: None.

(9) The implementation of internal control system

1. Statement of internal control system : Please refer to page 48.

2. The audit report of internal control system made by CPA : Not applicable.

Spirox Corporation Statement of Internal Control System

Date : March 23, 2023

According to the self-examination on internal control system by the Company in 2022, we hereby state as follows :

- I. The Company's Board of Directors and management team understand their responsibilities of developing, implementing and maintaining the Company's internal control system, and such a system has been established. The purpose of establishing the internal control system is to assure the effectiveness and efficiency of business operation (including earnings, operation performance and the safeguard of company assets), the reliability, timeliness, transparency, and compliance objectives according to the relevant laws and regulations in order to provide reasonable assurances.
- II. Due to the innate limitation in designing a faultless internal control system, this system can only assure the reasonableness of the above three objectives have been equitably achieved. In addition, the effectiveness of internal control system could alter over time due to the change of business environment or situation. Since the Company's internal control system has included self-examination capability, the Company will make immediate corrections when errors are detected.
- III. The evaluation of effectiveness of the internal control system design and implementation is made in accordance with the "Guidelines for the Establishment of Internal Control Systems by Public Companies" (the Guidelines). The Guidelines are made to examine the following five factors during the management and control process: (a) control environment, (2) risk assessment and response, (3) control activities, (4) information and communication, and (5) supervision. Each factor also includes several items. Details of each factor can be found in the Guidelines.
- IV. The Company has examined the effectiveness of each respected area in the internal control system based on the Guidelines.
- V. The examination result indicated that the Company's internal control system (including subsidiary governance) dated December 31, 2022 has effectively assured that the following objectives, including the degree that effectiveness and efficiency of business operation, the reliability of the financial and related reports, the compliance of the relevant laws/ regulations and company policies, have been reasonably achieved during the assessing period:
- VI. This Statement is a significant part of the Company's annual report and prospectus available to the general public. If it contains false information or omits any material content, the Company is in violation of Article 20, Article 32, Article 171 and Article 174 set forth in Taiwan's Security and Exchange Act.
- VII. The Company hereby declares that this statement had been approved by the Board of Directors on March 13, 2023. Among the 7 attending Directors, to the contents of this statement

Spirox Corporation

Chairman : Peter Chin President : Paul Yang

- (10)If there has been any legal penalty against the Company or its internal personnel, or any disciplinary penalty by the Company against its internal personnel for violation of the internal control system, during the most recent year or during the current year up to the publication date of the annual report, the annual report shall disclose the penalty, the main shortcomings, and condition of improvement : None.
- (11) Important resolutions made by the Shareholders' Meeting and Board of Directors in 2002 and up to the publication date of this Annual Report

Proposal	Resolutions	Implementation	
2021 Business Report and Financial	Approved by the result of voting	Complete announcement and	
Statements		report	
2021 Distribution of earnings	Approved by the result of voting	No distributed dividends	
The Company planned to distribute the	Approved by the result of voting	Already distributed on	
cash by capital reserves.	Approved by the result of voting	August, 19, 2022	
Amendment of partial Articles of the	Approved by the result of voting	Implemented after resolution	
Company's "Articles of Incorporation"	Approved by the result of voting	by the Shareholders' Meeting	
Amendment of partial Articles of the		Implemented after resolution	
Company's "Procedures for Acquiring or	Approved by the result of voting	by the Shareholders' Meeting	
Disposing of Assets"		by the shareholders weeting	
Amendment of partial Articles of the		Implemented after resolution	
Company's "Rules of Procedure for	Approved by the result of voting	by the Shareholders' Meeting	
Shareholders' meetings"		by the shareholders weeting	
		The shreholdes' meeting	
The Company proposed to transfer the		approved to transfer	
treasury stock to the employees at the		4,828,000 shares to the	
price lower than the average actual repurchase price	Approved by the result of voting	employees. 2,320,000 shares	
		had been transferred by the	
		publication date of the	
		Annual Report.	

A. The resolutions at the general shareholders' meeting and its implementation:

- B. Important resolutions made by Board of Directors in 2022 and up to the publication date of this Annual Report: Please refer to page 19-25.
- (12) Directors have expressed opposition or qualified opinions that have been noted in the record or declared in writing in connection with the important resolutions passed by the Board of Directors in the most current year and up to the publication date of this Annual Report: None
- (13) The Discharge summary of the Company's chairman, president, chief accounting officer, chief finance officer, internal auditor, chief corporate governance officer and Chief R&D officer :

,				
Job title	Name	Onboard Date	Discharge Date	Reason
Chairman	Jack Chen	August 13, 2021	December 5, 2022	Retirement
President	Henry Kao	September 29, 2018	June 30, 2022	Retirement
Chief finance officer	Maggie Yang	November 13, 2018	March 14, 2022	Resignment
Chief accounting officer	Pinion Cheng	August 11, 2021	June 30, 2022	Job rotation
Internal auditor	Mars Wang	August 11, 2021	June 30, 2022	Job rotation

3.5 Information Regarding the Company's Independent Auditors' Fees

Unit : NTD thousand

Name of accounting firm	Name of CPAs	Auditing Period	Audit fees	Non-audit fees	Total	Remark		
PKF Taiwan Kuan-Chao Li		January 1, 2022-December	3,670	600 (Note)	4,270	None		
	Ming-Yu Wen	31, 2022	2,070		.,_/ 0	1,0110		

Note : The non-audit fee implies the remuneration information audit of full-time employees who do not hold managerial positions is NTD 50 thousand, and the tax compliance audit is NTD 550 thousand.

- (1) When the Company changes its accounting firm and the audit fees paid for the fiscal year in which such change took place are lower than those for the previous fiscal year, the amounts of the audit fees before and after the change and the reasons shall be disclosed : None.
- (2) When the audit fees paid for the current fiscal year are lower than those for the previous fiscal year by 10 percent or more, the reduction in the amount of audit fees, reduction percentage, and reason(s) therefor shall be disclosed : The audit fee for 2022 decreased by NTD 770 thousand, a decrease of 17.34% compared to that of 2021. The increase in audit fees due to the change of accounting firm in the second quarter of 2021 did not occur in the 2022.

3.6 Information Regarding Change of Independent Auditors

(1) Information regarding the former independent auditors :

Date of change			September 30, 2	2021		
Reason and explanation of change	Based on the need of integrating the group resource, operational development and internal management, the accounting firm was changed to PKF Taiwan.					
Explanation on the	Situation	Situation Party CPA Company				
termination or non-acceptance of the appointment by the		Voluntary termination of \checkmark				
Company or the CPA	Non-acceptance (continuation) of appointment					
Audit opinions and reasons for issuing the audit reports other than unqualified opinions in the past two years	None					
			Accounting princ	<u> </u>		
Different opinions between	Yes		Disclosure of fina		nents	
CPA and the Company	105		Audit scope or pro	ocedure		
erri and the company			Other			
	No	\checkmark				
Other disclosed affairs			None			

(2) Information regarding the current independent auditors :

Name of accounting firm	PKF Taiwan
Name of CPA	Kuan-Chao Lin, Ming-Yu Wen
Date of appointment	September 30, 2021
Matters and results of consultations on the accounting	
dealing approach or accounting principles for specific	
transactions before appointment, as well as the	None
possible opinions that may be issued on the financial	
statements	
Written opinions of the current accountant on the	
matters where they disagree with the former	None
accountant	

(3) The reply letter of the former certified public accountant to Subitem 3 of Item 1 and 2 of Subparagraph 6 of Article 10 of Regulations Governing Information to be Published in Annual Reports of Public Companies :

The former certified public accountant has no different opinion; hence, it is not applicable.

- **3.7** The Chairman, President, Chief Financial or Accounting Officers of the Compeny who Holds Position in the Business under the Commissioned CPA Firm or Its Affiliates in the Most Recent Year : None.
- 3.8 Change of Transfer and Pledge in Shareholding of Directors, Managerial Officers and Shareholders Holding than 10% of The Shares Up to the Date of Publication of the Annual Report
 - (1) Change of Transfer and Pledge in Shareholding of Directors, Managerial Officers and Shareholders holding than 10% of The Shares

Unit : Share

		2022 (1	Note 6)	2023Year to A	ptil 23(Note 6)
Title	Name	Shareholding increase (odecrease)	Pledged shareholding increase (decrease)	Shareholding increase (decrease)	Pledged shareholding increase (decrease)
Chairman and Major Shareholder	Peter Chin	17,000	0	0	0
Director	Jack Chen	0	0	0	0
Director	Hsi-Wei Investment Co., Ltd.	0	0	0	0
Juridical Director Representative	Pei-Cheng Yeh	0	0	0	0
Director	Jun Yle Investment Co., Ltd.	0	0	868,000	0
Juridical Director Representative and President	Henry Kao (Note 1)	0	0	0	0
Juridical Director Representative	Vicky Lin (Note 2)			2,000	0
Independent Director	Chia-Jung Wu	0	0	0	0
Independent Director	Yi-Ying Wu	0	0	0	0
Independent Director	Shu-Tzu Chen	0	0	0	0
President	Paul Yang (Note 3)	0	0	200,000	0
Vice President	Alex Huang	(50,000)	0	(15,000)	0
Vice President	Charles Ma (Note 4)	0	0	0	0

		2022 (1	Note 6)	2023Year to A	ptil 23(Note 6)
Title	Name	Shareholding increase (odecrease)	Pledged shareholding increase (decrease)	Shareholding increase (decrease)	Pledged shareholding increase (decrease)
Vice President	Max Chen (Note 5)	26,993	0		
Vice President	Ken Yu (Note 5)	135,000	0	(75,000)	0
Vice President	Richard Lin (Note 5)	0	0		
Vice President	Dawson Chu (Note 5)	0	0		
Senior Director	Jeffrey Hsiao (Note 5)	0	0		
Special Assistant	Noelle Ni	0	0	0	0
Special Assistant	Charles Lin (Note 4)			0	0
Special Assistant	Roger Lao (Note 5)	0	0		
Director	Daniel Chu	40,000	0	(80,000)	0
Director	Bradley Hsu	3,000	0	(20,000)	0
Director	Jason Chen (Note 5)	0	0		
Director	Chiung-Chang, Huang (Note 5)	0	0		
Director	Yen-Ping, Kuan (Note 5)	0	0		
Director	Ethan Chen (Note 5)	0	0		
Chief Finance Officer	Neil Chen (Note 4)	8,000	0	6,000	0
Chief Finance Officer	Maggie Yang (Note 5)	0	0		
Chief Accounting Officer	Jasmine Ku (Note 4)	0	0	0	0
Chief Accounting Officer	Pinion Cheng (Note 5)	0	0		
Chief Corporate Governance Officer	Adele Lin (Note 4)	0, 2022 1 1		0	0

Note 1 : Henry Kao was dismissed from President on June 30, 2022 and dismissed from juridical director representative.

Note 2: Vicky Lin was appointed as the new juridical director representative on February 10, 2023.

Note 3 : Paul Yang was appointed as vice president on February 7, 2022 and as president on July 1, 2022.

Note 4 : Charles Ma assumed the new tenure on September 13, 2022. Charles Lin assumed the new tenure on March 13, 2023. Neil Chen assumed the new tenure on March 13, 2022. Jasmine Ku assumed the new tenure on July 1, 2022. Adele Lin assumed the new tenure on March 23, 2023.

Note 6: It implies the change of shareholding of directors, managerial officers and major shareholder during the period.

(2) Where the counterparty in any such transfer or pledge of shares is a related party, disclose the counterparty's name, its relationship between that party and the Company as well as the Company's directors, managerial officers, and shareholders holding than 10% of the shares, and the number of shares transferred or pledged: None.

Note 5 : Max Chen was dismissed on September 15, 2022. Ken Yu was dismissed on January 31, 2023. Richard Lin, Jason Chen, Chiung-Chang Huang and Yen-Ping Kuan were dismissed on March 1, 2022. Dawson Chu and Jeffrey Hsiao were dismissed on April 8, 2022. Roger Lao was dismissed on March 31, 2022. Ethan Chen was dismissed on April 29, 2022. Maggie Yang was dismissed on March 14, 2022. Pinion Cheng was dismissed on June 30, 2022.

Name	Sharehold	ing	Shareholdi spouse a minor chi	and	Shareholdi nomine	· ·	Relationship		Not e
	Number	%	Number	%	Number	%	Name	Relationship	
Peter Chin	12,479,000	10.51%	_	_	—	_	Jun Yle Investment Co., Ltd. Responsible Person:Peter Chin	— The same person	
Chi Pin Investment Co., Ltd. Responsible person: Zhilan Li	9,766,000 0	8.22% 0%	_		_	_			
Jun Yle Investment Co., Ltd. Responsible Person:Peter Chin	9,703,000 0	8.17% 0%	_	_		_	– Peter Chin	— The same person	_
Hsi-Wei Investment Co., Ltd. Responsible Person:Pei-Cheng Yeh	8,330,000 0	7.02% 0%		_	_	_	Hsi-Wei Investment Co., Ltd. Responsible Person:Pei-Cheng Yeh	— The same person	_
MPI Corporation Chairman:Brian Green	7,000,000 0	5.90% 0%	_	_	_	_			_
Scientech Corporation Chairman:Hong Liang Hsieh	4,000,000 0	3.37% 0%	_	_	—	_			_
Zi Sheng Cheng	3,934,000	3.31%	_	-	_	_	_	—	_
Jack Chen	3,040,193	2.56%	_	_	_	_	Can-Feng Investment Co., Ltd. Responsible Person: Lisa Hsu	 Spouse	_
Can-Feng Investment Co., Ltd. Responsible Person: Lisa Hsu	2,370,453	2.00%	—	_	—	_	 Jack Chen	Spouse	_
Giga Investment Co. Responsible person: Pei-Cheng Yeh	2,000,000 0	1.68% 0%				_	Hsi-Wei Investment Co., Ltd. Responsible Person:Pei-Cheng Yeh	— The same person	_

3.9 Information on Shareholders Among the Top 10 by Proportion of Shareholding Who Are Related Parties to One Another or Spouse, Kindred within 2nd Degree of Kinship

3.10 Quantity of Shareholdings of the Same Investee by the Company and Directors, Managerial Officers, and Direct or Indirect Subsidiaries in Proportion to the Combined Holdings of All, and Combined to Calculate the Proportion of Overall Shareholding : None.

IV. Capital Overview

4.1 Capital and Shares (1) Sources of capital A. Type of shares

A. Type of share	5			April 23, 2023
Type of stock		Authorized capital		Remarks
Type of stock	Outstanding shares (shares)	Unissued shares (shares)	Total (shares)	Remarks
Common stock	118,741,918	181,258,082	300,000,000	The outstanding shares are the listed.

B. Source of capital stock

		Authorize	ed capital	Paid-in c	capital	R	emarks	
Month/Year	Issued price (NTD)	Shares	Amount (NTD thousand)	Shares	Amount (NTD thousand)	Sources of capital (NTD thousand)	Capital paid in by assets other than cash	Others
January 2015	10	220,000,000	2,200,000	131,863,755	1,318,637	Issue restricted stock award 30,000	_	Ching-Shou-Shang-Tzu No. 10401008810 on January 15, 2015.
March 2015	10	220,000,000	2,200,000	131,938,755	1,319,387	New shares of exercising employee stock options 750	_	Ching-Shou-Shang-Tzu No. 10401028390 on March 5, 2015
May 2015	10	220,000,000	2,200,000	132,104,755	1,321,047	New shares of exercising employee stock options 1,660	_	Ching-Shou-Shang-Tzu No. 10401093980 on May 26, 2015
September 2015	10	220,000,000	2,200,000	132,099,755	1,320,997	Cancel restricted stock awards (150) New shares of exercising employee stock options 100	_	Ching-Shou-Shang-Tzu No. 10401205200 on September 25, 2015
December 2015	10	220,000,000	2,200,000	131,903,755	1,319,037	Cancel restricted stock awards (2,140) New shares of exercising employee stock options 180	_	Ching-Shou-Shang-Tzu No. 10401258870 on December 21, 2015
March 2016	10	220,000,000	2,200,000	132,480,155	1,324,801	Cancel restricted stock awards (626) New shares of exercising employee stock options 6,390	_	Ching-Shou-Shang-Tzu No. 10501046160 on March 10, 2016
May 2016	10	220,000,000	2,200,000	132,804,255	1,328,042	Cancel restricted stock awards (259) New shares of exercising employee stock options 3,500	_	Ching-Shou-Shang-Tzu No. 10501100950 on May 20, 2016
August 2016	10	220,000,000	2,200,000	106,464,724	1,064,647	Shares repayment of capital reduction (265,545.31) New shares of exercising employee stock options 2,150	_	Ching-Shou-Shang-Tzu No. 10501187980 on August 10, 2016
February 2017	10	220,000,000	2,200,000	103,511,816	1,035,118	Cancel treasury stock (28,330) Cancel restricted stock awards (1,479.08) New shares of exercising employee stock options 280	_	Ching-Shou-Shang-Tzu No. 10601014670 on February 9, 2017
June 2017	10	220,000,000	2,200,000	103,484,924	1,034,849	Cancel restricted stock awards (268.92)	_	Ching-Shou-Shang-Tzu No. 10601073070 on June 8, 2017
September 2017	10	220,000,000	2,200,000	103,519,924	1,035,199	New shares of exercising employee stock options 350	_	Ching-Shou-Shang-Tzu No. 10601128350 on September 6, 2017
December 2017	10	220,000,000	2,200,000	103,507,918	1,035,079	Cancel restricted stock awards (120)	_	Ching-Shou-Shang-Tzu No. 10601166470 on December 15, 2017
June 2019	10	220,000,000	2,200,000	102,441,918	1,024,419	Cancel treasury stock (10,660)	_	Ching-Shou-Shang-Tzu No. 10801066060 on June 19, 2019
December 2021	10	300,000,000	3,000,000	118,741,918	1,187,419	Private placement of common stock 16,300	_	Ching-Shou-Shang-Tzu No. 11001230120 on December 17, 2021

(2) Shareholders composition

April 23, 2023

					1	/
Shareholder structure Quantity	Government	Financial institutions	Other juristic (corporate) persons	Individuals	Foreign institutions and juristic (corporate) persons	Total
Number of shareholders	0	0	159	25,853	57	26,069
Number of shares held	0	0	50,757,290	65,782,529	2,202,099	118,741,918
Ratio of shareholding	0%	0%	42.75%	55.4%	1.85%	100%

Note: The Company does not have Mainland Chinese investors.

(3) Equity distribution

At NTD 10 par value

			April 23, 2023
Securities holding range	Number of	Number of shares held	Ratio of
Securities holding range	shareholders	INUITIDEI OI SITATES HEIU	shareholding (%)
1 to 999	20,744	1,867,980	1.57%
1,000 to 5,000	4,251	8,427,210	7.10%
5,001 to 10,000	559	4,124,379	3.47%
10,001 to 15,000	141	1,750,025	1.47%
15,001 to 20,000	79	1,433,913	1.21%
20,001 to 30,000	80	1,973,110	1.66%
30,001 to 40,000	42	1,497,501	1.26%
40,001 to 50,000	31	1,436,775	1.21%
50,001 to 100,000	61	4,143,430	3.49%
100,001 to 200,000	37	5,202,808	4.38%
200,001 to 400,000	18	4,926,738	4.15%
400,001 to 600,000	3	1,396,771	1.18%
600,001 to 800,000	3	2,218,139	1.87%
800,001 to 1,000,000	4	3,816,493	3.21%
Over 1,000,001	16	74,526,646	62.76%
Total	26,069	118,741,918	100%

(4) List of major shareholders

		April 23, 2023
Shares Name of major shareholder	Shares held	Shareholdings (%)
Peter Chin	12,479,000	10.51%
Chi-Pin Investment Co., Ltd.	9,766,000	8.22%
Jun Yle Investment Co., Ltd.	9,703,000	8.17%
Hsi-Wei Investment Co., Ltd.	8,330,000	7.02%
MPI Corporation	7,000,000	5.90%
Scientech Corporation	4,000,000	3.37%
Zi Sheng Cheng	3,934,000	3.31%
Jack Chen	3,040,193	2.56%
Can-Feng Investment Co., Ltd.	2,370,452	2.00%
Giga Investment Co.	2,000,000	1.68%

Item	Item			2022	March 31, 2023
Highest		Highest	38.50	36.55	34.35
Market price per share		Lowest	25.10	23.60	23.60
per snare		Average	30.20	27.10	29.24
Net value per]	Before distribution	23.97	24.50	24.20
share	After distribution		23.77	(Note1)	—
Earnings per	Weighted average shares Earnings per share		96,721	112,086	114,219
share			(3.70)	2.14	0.91
		Cash dividend	0.2	1.0(Note 1)	—
Dividend per	Stock	from retained earnings	_	_	—
share	dividend	from capital reserve	_	_	—
	Accumul	ated unappropriated dividends	—	_	—
Return on	Price-to equity ratio		(Note 2)	12.66	
Investment	Pr	ice-to-dividend ratio	151%	271%(Note1)	_
analysis	Cas	sh dividend yield rate	0.67%	3.69%(Note1)	

(5) Information on market price, net value, earnings and dividends per share in the most 2 years

Note 1: 2022 Earnings distribution is subject to the resolution of 2023 Shareholders' Meeting.

Note 2 : The earnings per share were negative and not calculated.

(6) Dividend policy and implementation status

1. The dividend policy stipulated in the Article 23 of the Company's Article of Incorporation :

When it is determined that the Company has net income for a fiscal year, the earnings shall first be appropriated to make up the losses of previous years and then provide 10% of the remaining earnings as the legal reserve. However, in case the legal reserve has reached the actual paid-up capital, this limit does not apply that the legal reserve shall be allocated or the special reserve shall be reversed according to the law. Any remaining amount should be added to the cumulative undistributed earnings at the beginning of the period. The Board of Directors shall propose a shareholder dividend distribution plan in accordance with the dividend policy outlined in the Paragraph 3 of this Article upon the remaining amount plus the accumulated remained earnings at the beginning of the dividend shall be distributed after resolution in light of Paragraph 4 of this Article.

When the Company allocates the special reserve in compliance with the law, for the insufficient amount if "accumulated net increase in fair value of investment properties from previous periods" and "accumulated net decrease in other equity from previous periods", the same amount of special reserve shall be set aside from the undistributed earnings from the previous periods prior to the distribution of earning . In case there is still an insufficiency, it shall be appropriated from the net income after tax of the current period plus the items other than thereof added to the undistributed earnings of the current period.

The distribution of shareholders dividends of the Company shall be distributed in cash or in stocks, with no less than 10% being distributed in cash. The shareholders dividend distribution policy shall depend on various factors such as the current and future investment environment of the Company, its financial needs, domestic and oversea competition, budget, and so on, while taking the shareholders' interests into account, and balancing the dividend and the long-term corporate financial planning.

When the Company distributes the earnings by issuing new shares, it shall be done after the resolution of the Shareholders' Meeting. When the Company distributes the earnings in cash, the Board of Directors is authorized for resolution with the attendance of at least two-thirds of the Directors and the agreement of a majority of the attending Directors, and then report to the

Shareholders' Meeting

The Company distributes cash dividends with the calculation based on the distribution ratio, which any amount less than one dollar is rounded down. The total of the rounded down amounts will be allocated to the Company's employee Welfare Committee.

2. Earnings distribution resolved by the Company's Board of Director :

According to the resolution of the Board of Directors on March 23, 2023, the total dividend for 2022 shall not be less than 30% of the distributable earnings of the current year, and all of it shall be allocated in cash. A total of NTD 68,585,951 was allocated from the distributable earnings of 2022 as the shareholders dividends.

3. Proposed dividend distribution of this Shareholders' Meeting :

- (1)The 2022 earning distribution allocates NTD 68,585,951, submitted to the current Shareholders' Meeting for adoption.
- (2)The Company proposes to allocate a cash amount of NTD 45,723,967 from the stock premium issued from the capital reserve to distribute to shareholders, submitted to the current Shareholders' Meeting for discussion.
- (7) Impact on business performance and EPS resulting from the proposal of stock dividend distribution at this Shareholders' Meeting : Not applicable due to no this kind of proposal.

(8) Remuneration for employees and directors

- A. The percentage or scope of remuneration for the employees and directors are stated in the Articles of Incorporation:
 - (a) Directors' remuneration shall not be higher than 5%.
 - (b) Employee's remuneration shall not be less than 2%.

B. The current year's estimation basis for employees' and directors' remuneration, the calculation basis for number of shares distributed as employees' compensation, and the accounting treatment adopted when the actual distributionamount is different from the estimated amount:

The Company estimates the employee and directors' remuneration, recognized as the business expense of the current period, based on the percentages outlined in the Articles of Incorporation. The calculation basis for the number of shares of employee's compensation which is distributed by stock is based on the preceding estimation amount and the closing price of the day before the resolution of next year's shareholders' meeting with the consideration of the impact of the ex-rights and ex-dividend. However, if there is a discrepancy which is not significant between the actual distributed amount, after the resolution of Board of Directors, and estimation amount and there is a discrepancy between the actual distributed amount resolved by the shareholders' meeting and estimation amount, it shall be regarded as the change in accounting estimates and be recognized as the profit or loss of next fiscal year.

C. Information on any approval by the Board of Directors of distribution of profit-sharing compensation

(a)The employee compensation and the Directors remuneration amount distributed by cash or stock :

The employee compensation which is NTD 11,982 thousand is distributed by cash and the Directors remuneration is NTD 0, which has no difference from the estimated amount in 2022.

(b)The amount of any employee profit-sharing compensation distributed in stocks, and the size of that amount as a percentage of the sum of the after-tax net income stated in the parent company only financial reports or individual financial reports for the current period and total employee profit-sharing compensation : There is no employee compensation distributed by the stock in the current period; therefore, it is not applicable.

4. The actual distribution of employee and director profit-sharing compensation for the previous fiscal year (with an indication of the number of shares, monetary amount, and stock price, of the shares distributed), and, if there is any discrepancy between the actual distribution and the recognized employee and director profit-sharing compensation, additionally the discrepancy, cause, and how it is treated : None.

Item	8 th
Purpose of Share Repurchase	To Transfer Shares to Employees
Period of Repurchase	February 22, 2023 to April 21, 2023
Price Range of Repurchase	NTD 22 to 35
Type and Numbers of Shares Repurchased	Common Stock 34,000 shares
Actual Amount of Share Repurchased	NTD 985,348
Number of Shares Repurchased to tnumber of shares to be repurchased	1.7%
Number of Repurchased Shares That Have Been Cancelled or Transferred	0 shares
Total Treasury Shares the Company Holds	4,346,000 shares
Total Treasurt Shares the Company Holds to Total Issued Common Shares	3.66%

(9) Imolementation of Share Buyback

4.2 Bonds : None.

- **4.3 Preferred Stock** : None.
- 4.4 Global Gepositary Receipts : None.
- **4.5 Employee Stock Options :** None.
- 4.6 Restricted Employee Awards : None.
- 4.7 New Shares Issuance in Connection with Mergers and Acquisitions : None.
- **4.8 Financing Plans and Implementation**: None.

V. Operational Highlights

5.1 Business Activities

(1)Business scope

1. Major business

The Company was established on December 11, 1987. The main sources of revenue for the Company and its subsidiaries come from the agency sales and maintenance services of semiconductor and integrated circuit design equipment, import and export trading of related products, and the agency, quotation, bidding, and distribution businesses for relevant products and raw materials of domestic and foreign manufacturers.

2. Revenue breakdown by category

		Unit: NTD thousand
2022 Sales breakdown	Amount	%
Semiconductor equipment	1,644,002	85.86%
Service	250,192	13.07%
Maintenance	19,159	1.00%
Others	1,292	0.07%
Total	1,914,645	100.00%

3. Primary products and services

The Company is committed to the concept of sustainable management, constantly seeking the most effective and industry-demanding solutions for the semiconductor supply chain and the key components industry of 3C electronic products. From manufacturing by foreign manufacturers to developing the own product technology and providing customized products and services, the Company has abundant resources and capabilities to integrate related products and continuously bring more valuable competitive advantages to customers and partners. The Company deeply understands that every problem has a more efficient and cost-effective solution, dedicated to finding the smartest solutions from design, manufacturing, packaging to testing, forming three core businesses: "Professional Distribution," "Integrated Service," and "Own Products & Manufacturing" and delivering the smarter solutions to the demanders in the supply chain. The Company also integrates customer testing needs and services, and provides one-stop integrated total solutions for semiconductors. The primary products and services are described as follows:

I. Professional distribution and service

With the globalization of industry competition, in addition to strict cost control over manufacturing, various manufacturers are actively improving their technology to maintain their business advantages. To provide the customers with the most advanced technology and equipment, the Company cooperates closely with world-class manufacturers. The main product items and services include:

(1)Sales, maintenance, and integration services for semiconductor and integrated circuit packaging,

testing, and analysis equipment :

A. Fully automated prober and the special chuck

- B. Integrated circuit tester
- C. MEMS Ultimate test handler
- D. Wafer reflow oven and eWLB de-bonder
- E. Thermal compression type of flip chip bonder, chip on wafer and chip on Film flip chip bonder
- F. Plasma Cleaner, flip chip packaging dispenser and pressure de-void oven
- G. Electrical failure analysis tool
- H. Wafer defect automatic optical inspection
- I. Semiconductor ESD Tester
- J. Semiconductor EFA and PFA
- K. Integrated circuit packaging device AVI/PVI
- L. IGBT/Mosfet/SIP dispenser, solder paste and B-stage DAP printing machine, mount system and tunnel air reflow oven and vacuum reflow oven
- M. Equipment and solution for AGV smart chip or wafer transferring robot and automation of

production line

- (2)Sales and maintenance services for semiconductor and integrated circuit testing and packaging equipment-related components and consumables :
 - A. Wafer test probe cards
 - B. High-performance multi-layer printed circuit boards for IC testing
 - C. Docking interfaces and test head robotic arms
 - D. Dummy wafer and prime wafer
 - E. Others: test sockets, relays, test printed circuit boards, etc.
- II. Integrated service

The Company offers the following high-value-added integrated services with the accumulated extensive experience in equipment distribution based on market trends and customer needs :

- (1)Customized hardware solutions: Assist customers in designing and producing probe cards, bearing boards, and docking interfaces according to their individual needs.
- (2)Product testing kit modules: Provide customized software solutions for customers to test various application products, such as RF ICs, network communication, LCDs, digital audio and video, power management, and various types of memory.
- (3)High-end packaging integration solutions: Customize high-end packaging production lines for customers, including plasma cleaning, flip chip, flip chip packaging dispensing, wafer-level reflow oven, and wafer-level packaging de-bonding, etc.
- (4)Spirox Technology Center: Introduce the latest market trends and production technologies to reduce customers' overseas training costs and provide professional technical training courses to customers.

III. To develop and manufacture the own products

In addition to providing comprehensive integrated solutions for the semiconductor supply chain and 3C electronic product critical component industry, the Company also places great emphasis on the cultivation of proprietary technology and development in different market segments. Currently, the Company has independently developed products including third-generation semiconductor material defect inspection equipment, wafer macro inspection AOI equipment, and packaging device appearance inspection (Lead scan) equipment, etc.

4. Products and services planned for development

The Company will continuously develop agency products that meet the needs of the business operations to strengthen the total solution service capabilities

- (1) Process-related equipment and components for the flat panel display industry
- (2) Process-related equipment and components for the semiconductor industry
- (3) Process-related inspection instrument equipment and components related to the electronic industry process
- (4) Relevant equipment and components related to the 5G and automotive electronics industries.

(2)Industry overview

1. Current industry status and future development

According to the World Fab Forecast report of the latest quarter from the Semiconductor Equipment and Materials International (SEMI), 33 new chip manufacturing facilities began construction globally in 2022, a record high. In 2023, there will be 28 new facilities beginning construction, with a total of 84 new facilities estimated to start construction from 2021 to 2023 at a total investment of over USD 500 billion. China will have 20 new facilities which are the most, followed by Taiwan with 14, far more than Japan and South Korea. The total equipment expenditure of global semiconductor plants in 2022 is expected to grow by approximately 9% from the previous year, reaching a new high of USDD 99 billion, and it is expected that global semiconductor plant production capacity will continue to grow in this year and 2023. The SEMI's Global CMO and Taiwan Regional President, Shih-Lun, Tsao said, "Under the impetus of new semiconductor factories and process technology upgrades, the global semiconductor plant equipment market is expected to maintain a high level of equipment procurement spending from 2022 to 2023." Taiwan is the leader in semiconductor plant equipment spending in 2022, with a total of USD 30 billion, an increase of 47% from last year. South Korea ranks second with a total of USD 22.2 billion, a slight decrease of 5.5%. China, ranked third with a total of USD 20 billion, also falling 11.7% from last year's peak. The Europe/Middle East region is expected to set a historical spending record this year, reaching USD 6.6 billion. The strong demand for advanced processes in high-performance computing (HPC) applications has prompted the region's businesses to invest actively. Although the scale is not as large as other leading regions, the amazing 141% year-on-year growth rate is noteworthy. Equipment investment in the Americas and Southeast Asia regions is also expected to break records in 2023.

Since global mobile phone sales are gradually saturating, the market's focus has shifted towards cross-domain integrated business models such as the Internet of Things (IoT), wearable devices, vehicle-to-everything, mobile payments, healthcare, caregiving services, virtual reality, etc. in order to move towards the electronic industry era 4.0 that provides comprehensive care for consumers' daily life applications. Benefiting from the trend of the Internet of Things, people record data and share information extensively through mobile devices and sensors, thereby driving innovation. According to statistics from the Global Mobile Suppliers Association (GSA), as of the second quarter of 2022, 496 telecommunications operators in 150 countries or regions worldwide have launched, deployed, and tested 5G systems, compared to 492 in the first quarter of 2022, with a quarterly growth rate of 0.8%, and to 443 in the second quarter of 2021, with an annual growth rate of 11.96%. However, compared to the same period in the second quarter of 2021 with an annual growth rate of 14.18%, the growth rate of telecommunications operators globally launching 5G commercial services has slowed significantly. Among the 496 telecommunications operators worldwide, 218 have officially launched commercial services, an increase of five compared to the first quarter of the same year. Another 278 telecommunications operators are still deploying and testing 5G systems. Although the total number of operators did not increase compared to the first quarter of the same year (March 2022), five operators have officially launched commercial services. These five telecommunications operators are new entrants who have just started their 5G systems. According to statistics released by the GSA, the growth of telecommunications operators offering 5G commercial services globally has clearly slowed down. Although there are still 278 operators deploying and testing 5G systems, these operators already have equipment suppliers and solution system integrators who are either in contact or already supplying them, limiting the potential opportunities. Nevertheless, the global 5G private network market is expected to grow nearly 30 times in size by 2030, with significant potential demand for RAN equipment after 2026, making it suitable for Taiwan's information and communication equipment manufacturers who are still observing the 5G market to enter and compete for global market opportunities.

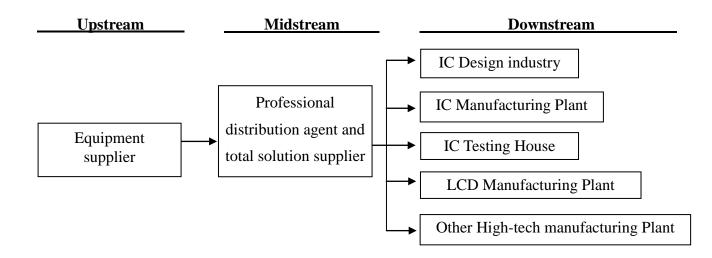
Regarding the China market, data from the General Administration of Customs of the People's Republic of China shows that the IC industry still relies heavily on imports from abroad, and has a high degree of external dependence on key core technologies. The central and local governments of China are actively supporting the semiconductor industry, and the Chinese government regards the integrated circuit industry as the foundation of national information security and the electronic information industry. With the continuous investment promotion of national policies, companies in the equipment, design, manufacturing, and packaging of integrated circuit chips in the Chinese market are expected to usher in rapid development. Although the competition in the semiconductor industry between Taiwan and China is becoming increasingly intense under the influence of Chinese strategies on the complementary, reciprocal and mutual beneficial situation between Taiwan and China, it is beneficial for Spirox to provide cross-strait solutions based on market trends and customer needs.

The International Monetary Fund (IMF) has released its World Economic Outlook report, estimating a global economic growth rate of 2.9% in 2023, an increase of 0.2% from its forecast in October last year. The global inflation rate is expected to decrease from 8.8% last year to 6.6% this year. The report indicates that central banks' interest rate lifting policies to combat inflation and the ongoing impact of the Russia-Ukraine war have continued to affect economic activity. The rapid spread of the COVID-19 pandemic in China has also affected economic growth in 2022. The report predicts that the global inflation rate will decrease from 8.8% in 2022 to 6.6% in 2023 and further drop to 4.3% next year; however, it is still higher than the pre-pandemic level of about 3.5% (2017-2019). The report suggests that the downward revision of inflation forecasts partly reflects the decline in international prices of fuel and non-fuel commodities due to weak global demand and the cooling effect of monetary policy tightening on core basic inflation. The global efforts to combat inflation, the Russia-Ukraine war, and the

fluctuations of the COVID-19 pandemic in China have put pressure on global economic activity in 2022, and the first two factors will continuously impose the effect on economic activity this year. Nevertheless, including the US, the euro area, major emerging markets and developing economies, the real economic growth in the third quarter of last year was surprisingly strong. Regarding the impact of China's relaxation of the zero-tolerance policy, the report evaluates that the worsening pandemic situation has slowed down China's economic trend. In response to the pandemic, China has taken new measures to control it, but the gradual relaxation of the measures in November and December last year paved the way for a comprehensive reopening, predicting that China's economic growth rate will accelerate.

Furthermore, the semiconductor equipment industry, which is supported by semiconductor industry, is closely related to the yield rate of the manufacturers due to the stability and precision of equipment quality. The practicalization of the new technology development also plays a key role in the introduction of emerging processes into mass production, making the development of the semiconductor equipment industry in line with the growth trend of the semiconductor industry. The capital expense of the industry is closely associated with the business cycle fluctuation that the capital expense of the industry can be divided into "capacity buy" and "technology buy". The former is driven by the demand of the semiconductor application market, while the latter is necessary to maintain competitiveness. Therefore, the capacity buy will increase or decrease depending on the prosperity of the demand of end-use market, while the technology buy will usually maintain a certain level of proportion.

To sum up, after years of explosive growth in the mobile communication market (smartphones, tablets), the global semiconductor market is still worth looking forward to, in response to the rapid growth in demand for 5G commercialization and the application market of smart terminal Internet of Things, after the COVID-19 epidemic has been brought under control and inflationary pressures have eased.



2. Links between the upstream, midstream and down stream segments of the supply chain

As a professional semiconductor equipment distribution agent, the Company provides system integration and technical support services, covering from front-end IC design, wafer manufacturing to back-end packaging and testing. Spirox offers the best total solution of cost-effective hardware and software and provides customer equipment maintenance services, customized application software development, and engineering services. As a bridge between upstream equipment suppliers and downstream equipment users in the semiconductor equipment industry value chain, the Company is committed to a harmonious relationship for triple-win growth (WIN-WIN).

For upstream equipment suppliers, regarding the market demand and technology development, the Company provides timely market feedback to the equipment suppliers to optimize their product strategies. In addition, in terms of business strength, the Company has been cultivating in Taiwan and China for many years, and has been highly recognized and trusted by customers, with excellent channel performance records, making the upstream equipment suppliers more confident in entrusting

their equipment to the Company for agency and distribution.

For downstream equipment users, the Company can provide the best equipment and application solutions based on their production needs, reducing time to market, increasing throughput, and offering professional and high-quality customized services to establish stable and long-term partnerships with the customers.

3. Development trends for Spirox products

The development trends of the main products are as below :

(1) Testing equipment of the integrated circuit

With the development of smartphones, wearable devices, and the Internet of Things (IoT), "smart terminals" will be the future direction of product applications. The demand for display technology, camera modules, processing chips, touch ICs, power management, wireless communication, voice input, and motion sensing has become a common trend in various smart terminal application products, further influencing the continuous enhancement in the development of system-in-package (SiP), system-on-chip (SoC), micro-electromechanical systems (MEMS), radio frequency (RF) chips, and power management chips by the upstream manufacturers. As a result, the system-on-chip testing equipment, micro-electromechanical testing equipment, radio frequency chip testing equipment, and analog IC testing equipment are subsequently introduced or improved.

(2) Testing, measuring, and monitoring instruments

With the application requirements of "smart terminals," it is necessary to satisfy system monitoring and control needs quickly and accurately. Additionally, data must be captured from the interaction between experiments or measurements and the affairs to provide reliable measurement solutions and enhance the credibility of measurement results.

4. Competition of Spirox products

Only the integrated circuit testing equipment with a higher proportion of revenue from distribution and agency products will be described. The competition is as follows:

The major suppliers of testing equipment are from Europe, America, Japan, and South Korea. European and American products mainly focus on system-on-chip (SoC) and mixed-signal, radio frequency (RF) testing machines, while Japanese and South Korean manufacturers specialize in the memory and flat panel display markets. The testing equipment, IC test handler, prober, flip chip bonder, wafer separator, wafer inspection equipment, and packaging device appearance inspection equipment that the Company distributes and represents cover products in power management, analog components, linear and mixed signals, SoC, RF, microprocessors, wireless communication baseband components, and display controllers. Because the market coverage is broader, sales and product strategies can be adjusted flexibly in response to changes in industry trends at any time.

(3) Overview of tenologies and R&D work

1. Research and development expense in the most recent year and up to the publication date of the Annual Report :

Unit : NTD thousand

Period	2022	Up to March 31, 2023
R&D expense	58,715	10,884

2. Research and development achievement

The technologies and products which are successively upgraded and developed in 2022 are as below: (A)Solution Kits

A. Development of RF front-end components on new platforms, which shortens the development time for front-end products such as power amplifiers, etc. and provides higher cost performance ratio solutions.

- B. Completion of the LCD driver IC solution development and provision of testing solutions for the compatible components in the market to reduce customer conversion costs and accelerate mass production.
- (B) Development of integrated testing environment software to provide customers with a fully automated production environment.
- (C) Development of a test head support frame and direct docking interface to provide better testing signal integrity.
- (D) Development of testing machine diagnostic dedicated boards and testing programs to provide customers with more intuitive machine diagnostic results and accelerate machine maintenance speed.
- (E) Development of defect optical inspection equipment for third-generation semiconductor materials (SiC/GaN, etc.).
- (F) With the prevalence of the electric cars and self-driving cars, the requirements for high-reliability quality of ICs used in third-generation power semiconductors and high-speed computing automotive electronics are much higher than those for general consumer electronics products or industrial ICs. The Company provides IC design companies and electronics and electrical product suppliers with the access to the automotive electronics supply chain system.

(4)Long-and short-term business development plan

1. Short-term development plan

- (1)Marketing and product strategy
 - ^① To increase the integrity of the product line and actively enter emerging industries.
 - The Company expands its agency product line and the depth and width of professional services by extending from the long-established semiconductor production equipment distribution field to upstream IC design, silicon intellectual property (IP) development and verification fields, etc., and introduces emerging products in response to changes in market trends. In addition, the Company actively enters the market of production equipment for other high-tech industries and the production solution such as flat panel displays, MEMS sensors, wireless network communication, and so on. By leveraging its core competencies and expertise in system integration, Spirox provides complete and the most appropriate solution and customized services.
 - ② To strengthen the application of the agency equipment and increase its added value The Company develops its own application software solution kits and provides customized applications for equipment to enhance added value.
 - ③ To enhance the sales and agency of related products and raw materials

In case the raw materials have a large volume and high unit price, it can not only improve the integrity of the total solution but also stabilize revenue and profit. The Company is actively introducing high-priced and high-profit consumable components such as special IC sockets and special product probes and will further integrate the distribution of consumer products to expand sales and establish stable and sustainable sources of income, thus strengthening its operational capabilities.

④ To strengthen the production and sales of proprietary products

The Company has accumulated considerable experience and strength in the production and development of proprietary software and hardware products. In the future, it will focus on cooperation with foreign well-known manufacturers of existing distributor product lines for manufacturing based on joint venture or producing them under authorization from the manufacturer.

^⑤ To expand marketing areas

The Company will establish an international operation command system and strengthen the functions of sales, technical support, finance, and logistics management operation matrix to establish technical service bases and support systems in overseas regions and develop international markets. Currently, the Company is focusing on the Asian regions such as China and Southeast Asia, etc.

(2)Product research and development direction

^① To strengthen cooperation with foreign equipment suppliers and deepen core technology

The Company expands the R&D team and actively cooperates with equipment suppliers to gradually increase the production of self-made or domestically produced components and establish proprietary technology

- ⁽²⁾ To develop software and hardware equipment, products, components, or IP that can support existing system equipment and total solutions, with the primary goal of increasing the sales of existing distributor system products and enhancing their functions
- ③ To develop actively the relevant proprietary products according to their importance for the integration (solution) of renewable energy systems

(3) Operations management, human resources, and IT

- ① To strengthen the Company's network system security mechanisms and update information system platforms to enhance the Company's electronic and network-based rapid operational system.
- ⁽²⁾ To strengthen the management of the Company's intellectual property for its own products (including IP design and software).
- ^③ To cultivate professional capabilities in marketing and communication of technical support talent to keep up with internationalization.

2. Long-term development plan

(1)Marketing and product strategy

Closely monitor market information and customer needs, actively seek exclusive agency from equipment suppliers to adapt to the industrial changes, continuously introduce new product agencies, and actively seek emerging industries.

(2)Product and R&D direction

Develop niche solutions, components or equipment based on the characteristics of Taiwan and China markets, and develop critical components/products in the system to meet special needs in each market with the focus on the semiconductor supply chain and electronic product key components.

5.2 Market and Sales & Production Overview

(1) Market analysis

1. Analysis of the geographic areas where the main products (services) of the Company are provided (supplied)

			Unit: NTD thousand
	Year	2022	
Region		Sales amount	%
Dome	estic	314,693	16.44%
Oversea	(Note)	1,599,952	83.56%
Tot	al	1,914,645	100.00%

Note: The oversea sales area is mainly China.

2. The Company's market share, demand and supply conditions and growth potential of the market (1) Market share

The Company's three core businesses are "Professional Distribution," "Integrated Service," and "Own Products & Manufacturing," providing one-stop integrated total solutions for semiconductor along the supply chain. Facing the fierce industry competition, the Company is committed to replacing competition with cooperation and developing mutually beneficial cooperation models.

(2) Demand and supply conditions and growth potential of the market

①Supply

Since the equipment is a critical tool for the semiconductor and flat panel display manufacturers, the precision and stability of equipment are the primary considerations for them. There are no appropriate equipment manufacturers in Taiwan and China, which means that manufacturers still need to purchase the necessary process or testing equipment from foreign suppliers through the professional distribution agents with providing timely and comprehensive technical services to help improve the manufacturing process continuously.

^②Demand and growth potential

From the aspect of industry and technology, the capital investments in wafer foundries are increasing significantly, and the development of 5G applications, and the integration of vehicle-to-everything, wearable devices, and the Internet of Things will be the driving force behind demand and growth.

The development of advanced manufacturing processes is a high threshold capital competition, and the high investment cost of advanced manufacturing processes will reflect in the increasing mask costs of fabless IC design companies. In the future, the benefits of advanced manufacturing processes will mainly focus on power consumption and performance. IC design companies will no longer rely on process miniaturization to reduce costs. Therefore, whether testing equipment suppliers can help IC design companies reduce testing costs, strengthen testing equipment performance and reliability will be the opportunity for future growth.

From a regional perspective, under the US-China trade war, the semiconductor market in China has accelerated its growth. Local governments and high-tech zones are actively attracting investment and encouraging the development of self-production, continuously investing lots of resources. Hence, the demand of building factories and capital expenditures on equipment is still considerably strong, promoting the rapid development of domestic chip manufacturers in China.

3. Competitive niche

As a semiconductor equipment and integrated solution service provider, the Company has the following competitive niche :

(1) Integrated Solutions Provider :

The Company acts as a distributor for equipment and equipment control platforms needed for IC design, IC wafer manufacturing, IC packaging, and testing, providing customers with "one purchase with service for whole plant" services.

- (2) The Company adheres to the principle of "customer focus" and adjusts our product strategies flexibly to meet the needs of our customers, providing them with the most suitable equipment.
- (3) The Company's elite team has years of professional industry technology and experience, is familiar with industry development and technology trends, and has established a high level of loyalty among customers and a rich network in the industry, making itself a highly efficient and internationally-oriented service team.
- (4) The Company continuously deepens and refine the proprietary technology, researching and developing system-on-chip (SoC) and mixed-signal built-in self-test and diagnostic silicon intellectual property (DFT IP).

4. Positive and negative factors for development prospects, and the response to such factors

(1) Positive factors

Compared to the competitors, the Company can provide a complete solution from IC design and failure analysis to final production testing from the supply chain of design to mass production testing in the semiconductor industry.

- (2) Negative factors
 - ^① The Company's main focus is on equipment sales, which is greatly affected by the economic cycle.

Response strategy: Develop the own brand or find agents for consumables used in production lines; expand the existing product line to Asian countries with the basis in Taiwan.

^② Shortage of professionals in the high-tech industry.

Response strategy: Strengthen employee training to improve their technical skills.

③Industry competition is increasingly fierce, and new competitors are seizing the low-end market with low prices

Response strategy: Provide a one-stop integrated total solution for semiconductor testing on the supply chain to create more value and face industry competition.

Thina has a vast territory, making it difficult to provide timely customer service

Response strategy: Develop a marketing and service network in Shanghai, Suzhou, and Hefei as bases, and arrange service personnel near suppliers and customers to provide the fastest service and ensure customer support.

⁽⁵⁾ With the evolution of technology and manufacturing processes, the ability to provide integrated solutions may be weaken in the future.

Response strategy: Strengthen the understanding of advanced technology and establish relationships with high-tech companies for the objective of expanding the product line to continuously build an "integrated solution for semiconductor design to production testing".

(2) Applications and manufacturing process of the Company's primary products 1. Applications of primary products

Product category	Application
Integrated circuit tester	This is primarily used to test and verify the functions, DC/AC characteristics, and parameters of various types of integrated circuits, and classify them according to product speed or characteristics. The product testing range includes domestically produced items (manufactured by wafer foundries or design companies) and outsourced products such as digital ICs, mixed-signal ICs, LCD drivers, linear ICs, high-frequency ICs, and memory ICs. Testing is generally conducted on production equipment.
Fully automated prober	The function is to enable wafers to move very precisely to the correct position on the prober, allowing the needle tip to make contact with the chip bonding bearing plate and perform wafer sort and WAT testing functions.
Special chuck	For special applications such as high temperature, low temperature, ultra-high voltage/current, and ultra-low noise, special chuck configurations are installed on the wafer-level prober.
Handler	In conjunction with IC testing, a classification equipment is used to send the test objects to the testing area, and then classify them according to the test results. The main focus is on WLCSP, MEMS, IGBT, and CIS, and provides automated classification machines for three temperature ranges (high temperature, room temperature, and low temperature). It can also be combined with back-end packaging and appearance inspection equipment.
Wafer reflows oven	Make wafer-level packaging enter into one or multiple sealed chambers with negative pressure method to perform high-temperature reflow processes, which is different from the traditional open-tunnel reflow method.
eWLB De-bonder	After wafer-level packaging in plastic encapsulation, the dummy wafer or supporting wafer is removed and separated, and a process is carried out to control wafer warpage through temperature and negative pressure
Thermal compression type of flip chip bonder, chip on wafer and chip on film flip chip bonder	Flip chip bonder is a key equipment in the semiconductor backend packaging process, automatically picking up dies from wafers and places them on IC substrates, wafer substrates, or tape substrates to bond the solder balls or copper pillars or gold bumps on the die to the substrate material by thermocompression and forming a flip-chip interconnect.
Plasma cleaner	This is the process of using a microwave or RF power source to generate an electron beam in a sealed chamber to remove oxides or dirt on the surface of an object by electron collision.

Product category	Application
vacuum reflow oven	The process involves applying silver paste or brushing tin paste/DAP on the substrate/lead frame, followed by die bonding, and then passing through a complete In-Line SMT production line of reflow process. It is suitable for IGBT, power devices, and SIP packaging lines.
Flip chip packaging dispenser	Regarding the process of filling the bottom adhesive for the flip chip package, the adhesive is applied to the outer edge of the chip by a piezoelectric valve or screw-feeder valve, drawn into the gap at the bottom of the flip chip package by capillary action.
Pressure de-void oven	During IC packaging, all polymer films used (DAP, DAF, CUF, NCP, NCF, etc.) need to be baked and cured. Physical phenomena such as dissolution and diffusion are generated through high-temperature positive and negative pressure to remove bubbles and cure the film at the same time.
Flip chip bonder	Flip chip bonder is a key equipment in the semiconductor backend packaging process, enabling automatic picking and placing of die from the wafer onto the IC substrate.
Wafer defect automatic optical inspection	Due to its high-resolution and high-speed detection capabilities, it is suitable for use in semiconductor front-end processes, OQA, bumping, and WLCSP wafer defect inspection.
Semiconductor electrical failure analysis	The equipment provides high resolution and sensitivity for semiconductor electrical failure analysis (EFA), enabling quick identification and localization of circuit failures.
Semiconductor ESD tester	Performing HBM, MM, CDM, and TLP tests on semiconductor packaging devices or wafers for electrostatic discharge (ESD) testing in accordance with international standards.
Semiconductor packaging and testing device appearance inspection equipment (AVI/PVI)	It provides fully automated 2D and 3D optical inspection for the semiconductor packaging devices, including Tray to Tray, Tray to Tape & Reel, and Pick & Place methods, etc.
Physical failure analysis	It provides scanning electron microscopy (SEM) and focused ion beam (FIB) analytical tools with nanometer-level precision for efficient physical localization of semiconductor defects and material processing.
Third-generation semiconductor material (SiC/GaN) defect inspection equipment	Based on the principle of nonlinear optics of crystal materials, inspection and analysis are performed for the internal defect on the substrates and epi-layers of third-generation semiconductor devices (SiC/GaN, etc.)
Probe card for IC testing	It is an important interface for testing wafer quality, and it can help avoid packaging costs for defective wafers through a probe card.
High-performance multi-layer printed circuit boards for IC testing	It is an auxiliary interface between the testing equipment and the testing subject.
Docking interfaces and test head robotic arms	It provides high-performance docking interface jig and operation arms for semiconductor CP and FT testing to ensure the reliability and stability of test connections.

Product category	Application				
AGV smart chip or wafer transferring robot and automation of production line	Intelligent robots are used to transfer the wafers or chips, and the automated software packages for production line automation, suitable for wafer plants, packaging plants, and testing plants.				
Relevant components and consumable such as test sockets, relays, test printed circuit boards.	Relevant components and consumable of semiconductor and integrated circuit testing equipment.				

2. Manufacturing processes for the Company's primary products

The Company mainly engages in the distribution and agency of semiconductor testing equipment and the relevant components; therefore, it is not applicable.

(3) Supply status for the Company's major raw materials

The Company mainly engages in the distribution and agency of semiconductor testing equipment and the relevant components; therefore, it is not applicable.

(4) A list of any suppliers (clients) accounting for 10 percent or more of the Company's total procurement (sales) amount in either of the most recent 2 years, the amounts bought from (sold to) each, the percentage of total procurement (sales) accounted for by each, and an explanation of the reason for increases or decreases in the above figures.

1	.Kev	suppliers	in	the	most	recent 2	vears
	••••	Supplielt		une	most	1000110 2	yours

	2021			2022			Up to the first quarter in 2023 (Note)					
No	Name	Amount	Percentage of total net purchases [%]		Name	Amount (NTD thousand)	Percentage of total net purchases [%]		Name	Amount	Percentage of total net purchases [%]	
1	Supplier A	550,904	27.08	-	Supplier B	360,371	25.12	-	Supplier B	121,804	48.16	-
2	-	-	-	-	Supplier A	283,688	19.78	-	Suppiler C	34,771	13.75	-
3	Others	1,483,828	72.92	-	Others	644,070	55.10	-	Others	96,343	38.09	-
	Total net purchases	2,034,732	100.00	-	Total net purchases	1,434,459	100.00	-	Total net purchases	252,918	100.00	-

Note: The financial numbers of the first quarter in 2023 have been reviewed by CPA.

2. Key clients in the most recent 2 years

	2021			2022			Up to the first quarter in 2023 (Note)					
No	Name	Amount (NTD thousand)	Percentage of total net sales (%)	Relation ship with the issuer	Name		Percentage of total net sales (%)	snin	Name		Percentage of total net sales (%)	Relation ship with the issuer
1	-	-	-	-	Client A	328,924	17.18	-	Client A	89,583	24.51	-
2	-	-	-	-	-	-	-	-	Client B	62,128	17.00	-
3									Client C	40,765	11.15	
4	Others	2,646,239	100.00	-	Others	1,585,721	82.82	-	Others	172,997	47.34	-
	Total net sales	2,646,239	100.00	-	Total net sales	1,914,645	100.00	-	Total net sales	365,473	100.00	-

Note: The financial numbers of the first quarter in 2023 have been reviewed by CPA.

(5) The production volume for the most recent 2 years

It is not applicable because the Company mainly engages in the distribution and agency of semiconductor testing equipment and the relevant components.

(6) The volume of units sold for the most recent 2 years

Due to the variety of products and their different specifications, there is no consistent unit for quantity statistics. Therefore, the Company only provides the sales value statistics by product category as follows:

		$Omt \cdot NTD$ thousand
Year Product category	2021	2022
Testing and processing equipment and components for the semiconductor and integrated circuit	2,439,828	1,644,002
Installation, maintenance and others	206,411	270,643
Total	2,646,239	1,914,645

5.3 Human Resourses Information

	Year	2021	2022	March 31, 2023
	Managerial officer	17	10	11
	Managerial staff	108	50	49
Employee number	Technical engineer	131	57	57
number	R&D person	62	30	30
	Salesperson	44	18	16
	Total	362	165	163
A	verage age	37.3 years old	40.7 years old	41.1 years old
Ave	erage seniority	5.3 years	7.6 years	7.8 years
	PhD	0.28%	0%	0%
Education	Master	17.4%	20.60%	20.86%
distribution	Bachelor	76.8%	79.40%	79.14%
	High school graduate	5.52%	0%	0%

5.4 Environmental Protection Expenditure

Any losses suffered by the Company in the most recent year and up to the annual report publication date due to environmental pollution incidents (including any compensation paid and any violations of environmental protection laws or regulations found in environmental inspection, specifying the disposition dates, disposition reference numbers, the articles of law violated, and the content of the dispositions), and disclosing an estimate of possible expenses that could be incurred currently and in the future and measures being or to be taken : None.

5.5 Labor-management Relations

(1) The implementation of employee benefit plans, continuing education, training and retirement system; the status of labor-management agreements; and the measures for preserving employees' rights and interests :

The Company regards talents as the most important asset and is committed to providing employees with a working environment where they can contribute their strengths and feel a sense of achievement. The relevant measures and systems are explained as follows :

1. Employee benefit plans

(1) The Company provides competitive salaries and upholds the philosophy of profit-sharing with colleagues. In addition to the annual holiday bonus and employee profit-sharing, the Company offers various incentive plans to attract, retain, develop and motivate outstanding talent. The

incentive plans are as below :

- (A) Annual salary raise.
- (B) Retention bonus.
- (C) Performance bonus.
- (D) Referral bonus.
- (E) Recognition and rewards for outstanding colleagues.
- (F) Awards for proposals.
- (2) In addition to the insurance-related regulations under Labor Standards Act, the Company has planned group insurance and travel insurance for colleagues and their dependents to increase their overall protection.
- (3)The Company has established a Welfare Committee responsible for planning and implementing various welfare programs and holding regular, diverse and interesting activities. These activities allow colleagues and their families to have more opportunities for communication, to build camaraderie, to accumulate emotional deposits, and to become the driving force of mutual assistance and trust. Examples of these activities include :
 - (A) Employee birthday celebrations.
 - (B) Year-end party.
 - (C) Various sports and club activities.
 - (D) Travel subsidy
 - (E) Public welfare activities : In response to the 2022 Hsinchu City Government's "Fulfilling Wishes, Passing on Love" activity, underprivileged children wrote down wish cards, and the company accepted their wishes. According to statistics, a total of 20 colleagues participated in this grand event that year, helping 20 children in need to realize their dreams.
- (4) The Company provides a high-quality working environment where colleagues can work happily in a comfortable environment. The Company has the following hardware facilities :
 - (A) Professional training classrooms.
 - (B) Fitness rooms (equipped with changing rooms, lockers, and showers).
 - (C) Sports facilities (including spinning bikes, basketball machines, table football and table tennis tables).
 - (D) Comfortable dining areas, cafes, and reading areas.
 - (E) Relaxation rooms, nursing rooms, and physical recovery rooms.
 - (F) Employee parking space.
- (5) The Company protects the health of colleagues in all aspects. In addition to encouraging colleagues to exercise and maintain physical and mental health, the Company combines relevant policies and activities to create a healthy workplace environment. The activities are as below :
 - (A) Weekly exercise class (including spinning and power yoga).
 - (B) Annual health inspection (with advanced health check packages).
 - (C) Flu vaccine subsidies.
 - (D) Professional massage by visually impaired massage therapist.
 - (E) On-site medical personnel services.
 - (F) Colleague health management, including follow-up after abnormal health check results, prevention of occupational hazards, maternal health protection for female workers, prevention of illegal attacks in the workplace, prevention of disease caused by abnormal workloads, and regular health lectures.
 - (G) The company has "Sexual Harassment Prevention and Handling Measures", and there were no complaints in 2022.

2. Contunuing education and training system

- (1) Assist colleagues in planning their career development, implement a dual-track promotion system, and plan professional learning and development courses for different career stages based on professional and managerial competencies.
- (2) Provide a continuous growth environment for colleagues, implement an internal lecturer system,

and plan regular courses for different positions, including the following related courses :

- (A) New employee training.
- (B) Core job function training.
- (C) Management job function training.
- (D) Professional job function training.

3. Retirement system

The Company has established an employee retirement policy and a labor retirement reserve fund supervisory committee to take care of the retirement life of the employees and promote labor-management relations. The retirement reserve funds will be regularly allocated to the Taiwan Bank labor retirement reserve fund account at a ratio of 2% of the total monthly salary to safeguard the rights and interests of the employees. Since July 1, 2005, the Company has also adopted a new labor retirement system in which 6% of the contribution is allocated to the individual retirement fund account according to the insured level of the employee. The recent allocation status of the old and new retirement systems is shown in the following table :

Pension system	Old system	New system
Applicable law	Labor Standards Act	Enforcement Rules of the Labor Pension Act
Allocation method	2% of the total salary amount of the employes with old system will be deposited in a Taiwan Bank account under the name of the Company. The Labor Retirement Reserve Supervisory Committee is also established to regularly monitor the allocation status of the reserve funds and their usage.	6% of the contribution is allocated to the individual retirement fund account according to the insured level of the employee.
Allocation amount	The accumulated employee pension reached NTD 19,002 thousand up to January 1, 2023.	NTD 5,732 thousand was allocated in 2022.

Qualifications for applying for the Company's old retirement system are as follows :

- (1) Employees who meet one of the following conditions may apply for retirement :
 - A. Those who have served the Company for 15 years or more and are over 55 years old.
 - B. Those who have served the Company for 25 years or more.
 - C. Those who have served the Company for 10 years or more and are over 60 years old.
- (2) Employees who do not meet the following conditions cannot be forced to retire :
 - A. Those who are over 65 years old
 - B. Those who are physically or mentally disabled and unable to perform their duties.
- (3) Calculation of seniority :
 - A. The calculation of seniority is based on the date of the starting counting salary (from the date of employment) until the day before the transition to the new system.
 - B. The period of leave without pay shall not be counted towards seniority.
 - C. For employees who resign voluntarily or are involuntarily terminated and subsequently rehired, their past seniority shall be determined based on the conditions of their rehire.
- (4)Regulations for providing pension to employees :
 - A. Based on the preceding seniority calculation, two base salaries shall be given for every year of service. However, for working years exceeding 15 years, one base salary shall be given for every year of service, with a maximum total limit of 45 base salaries. For less than six months of service, it shall be calculated as half a year, and for six months or more of service, it shall be calculated as one year.
 - B. For employees who are forced to retire and whose physical or mental disabilities are caused

by the performance of their duties, an additional 20% shall be added in accordance with the provisions of the preceding paragraph.

C. The standard for the pension base salary refers to the average monthly salary when the retirement is approved.

Qualifications for applying for the Company's new retirement system are as follows :

- (1) Employees who meet one of the following conditions may apply for retirement :
 - A. Those who are over 60 years old.
 - B. Those who are under 60 years old but have lost their ability to work may apply for early retirement.
- (2) Employers shall appropriate 6% of the employee's total monthly salary based on the grading table standards to the employee's individual retirement account.

4. Labor-management agreements

- (1) Department meetings: The meetings can establish appropriate communication with employees, identify problems and promote the Company policies, enabling employees to fully understand and timely respond to production techniques, safety and health, and quality control and achieving a consensus.
- (2) Labor-management meetings and Welfare Committee meetings: The meetings provide an opportunity for both labor and management to discuss various welfare measures, strengthen their relationship, and serve as a reference source for administrative management.
- (2) Any losses suffered by the Company in the most recent year and up to the annual report publication date due to labor disputes (including any violations of the Labor Standards Act found in labor inspection, specifying the disposition dates, disposition reference numbers, the articles of law violated, the substance of the legal violations, and the content of the dispositions), and disclosing an estimate of possible expenses that could be incurred currently and in the future and measures being or to be taken. If a reasonable estimate cannot be made, an explanation of the facts of why it cannot be made shall be provided : None.

5.6 Information Security Management

(1) The information security risk management framework, information security policies, concrete management programs, and resources for information security management :

1. Information security risk management framework

The Company (in accordance with the spirit of ISO 27001 and the Company's Information Security Management Regulations) established the "Information Security Processing Team" in 2020 to coordinate the stipulation, implementation, risk management, and compliance auditing of information security and protection-related policies. The team reports annually to the Board of Directors on the effectiveness of information security management, as well as on relevant issues and directions.

2. Information security policies

The Information Security Management Regulations set in 2020 also follow the management framework of ISO 27001 and include the following:

- (1) A new information security organization led by the president is established for the information security risk management framework, which is responsible for promoting, coordinating, and supervising information security management matters. The internal auditor audits information security matters on a regular basis every year.
- (2)The information security policy and specific management plan include evaluation cycle, evaluation implementation methods, the roles and responsibilities of relevant personnel, and preventive measures, including:

A.Establish an information security organization.

- B.Define responsibility allocation, division of labor principles, and decision-making procedures.
- C.Evaluate the appointment of information personnel.
- D.Information security education and training.

E.User management.F.Equipment management.G.Environmental security management.H.Use and backup management.I.Incident handling procedures.J.Enhance the principle of user password selection.

(3) The Company established an imformation security team in 2020 and implemented various information security operations, regularly reviewing information security policies and reporting to the Board of Directors.

3. Concrete management programs

The Company implements various management measures, including:

- (1) Set up a next-generation network firewall to enhance network control and reduce the probability of external intrusion.
- (2) Install anti-virus software to strengthen detection of malicious software behavior.
- (3) Manage and control email (including spam) to reduce the risk of malicious emails and phishing attacks.
- (4) Manage WSUS operating system hotfix updates to execute system and software updates.
- (5) Back up and replicate data, including data snapshots, off-site copying, and off-site storage, etc.
- (6) Adjust and review firewall policies and implement stricter internal network restrictions to enhance protection against internal and external network attacks.
- (7) Enhance information security awareness: Regularly send information security newsletters or announcements to help colleagues understand information security regulations and be aware of external information security attack patterns.
- (8) Respect intellectual property rights: prohibit the use of illegal, cracked, or free-installation software.

4. Resources for information security management

- (1) Regular annual meetings of the Information Security Team. The 2022 Information Security Review Meeting was held on November 17, 2022.
- (2)Quarterly information security propaganda emails. In 2022, a total of five information security publicity emails were sent to employees.
- (3) Social attacks drills: Starting in 2022, conduct multiple phishing email tests every year to verify employees' awareness of information security.
- (4) Join the ISAC (Information Sharing and Analysis Center) of the Science Park to receive critical information sharing.
- (5) Enhance information security skills: Assign information security professionals to attend external information security tool training or hacker attack and defense technology courses periodically to strengthen their information security knowledge and skills.
- (2) Any losses suffered by the Company in the most recent year and up to the annual report publication date due to significant information security incidents, the possible impacts therefrom, and measures being or to be taken. If a reasonable estimate cannot be made, an explanation of the facts of why it cannot be made shall be provided : None.

5.7 Important Contracts

S.7 Importan		Designing and and date		
Nature of contract	Parties	Beginning and end dates of contract	Major content	Restrictive clauses
Contract of exclusive agency, service and maintenance		Starting from March 1, 2017, the contract will be for a period of two years and will automatically renew for one year each subsequent year. During the renewal period, either party may request termination in writing 90 days prior to the end of the contract	Distribution of semiconductor electrical failure analysis equipment.	Restricted to a designated group of customers in China; prohibited from engaging in competing businesses during the contract period.
Contract of exclusive agency, service and maintenance	Toray Engineering Co., Ltd.	Starting from March 1, 2017, the contract will be for a period of two years and will automatically renew for one year each subsequent year. During the renewal period, either party may request termination in writing 90 days prior to the end of the contract	Distribution of wafer inspection equipment INSPECTRA serial products.	Restricted to a designated group of customers in Taiwan and China; prohibited from engaging in competing businesses during the contract period.
Contract of exclusive agency, service and maintenance	Tasmit Inc.	Starting from March 12, 2020, the contract will be for a period of two years and will automatically renew for one year each subsequent year. During the renewal period, either party may request termination in writing 90 days prior to the end of the contract	Distribution of wafer inspection equipment INSPECTRA serial products.	Restricted to a designated group of customers in Taiwan and China; prohibited from engaging in competing businesses during the contract period.
Contract of exclusive agency, service and maintenance	Toray Engineering Co., Ltd.	Starting from April 10, 2019, the contract will be for a period of two years and will automatically renew for one year each subsequent year. During the renewal period, either party may request termination in writing 90 days prior to the end of the contract	Flip chip bonder "FC Series"	Restricted to a designated group of customers in Taiwan and China; prohibited from engaging in competing businesses during the contract period.
Contract of non-exclusive agency, service and maintenance	ERS electronic GmbH	Starting from October 29, 2019, the contract will be for a period of two years and will automatically renew for two year each subsequent year. During the renewal period, either party may request termination in writing 90 days prior to the end of the contract	Distribution of the serial products of thermal chucks, eWLB thermal debonding, dealing and warpage adjustment "eWLB series".	Restricted to Hong Kong and China, except the exclusive customer group of the distribution area; prohibited from engaging in competing businesses during the contract period.
Contract of non-exclusive agency, service and maintenance	SEMICS INC	Starting from January 18, 2021, the contract will be for a period of two years and will automatically renew for one year each subsequent year. During the renewal period, either party may request termination in writing 90 days prior to the end of the contract	Distribution and agency of prober and the related accessories and spare parts.	Restricted to a designated group of customers in Taiwan and China.
Contract of non-exclusive agency, service and maintenance	Shibasoku Co., Ltd.	Starting from September 1, 2022, the contract will be for a period of two years and will automatically renew for one year each subsequent year.	Distribution of serial products of power semiconductor device, etc.	Restricted to Taiwan , Hong Kong and China, except the exclusive customer group of the

Nature of contract	Parties	Beginning and end dates of contract	Major content	Restrictive clauses
		During the renewal period, either party may request termination in writing 3 months prior to the end of the contract		distribution area; prohibited from engaging in competing businesses during the contract period.
Contract of non-exclusive agency, service and maintenance	3S Silicon Tech Inc.	Starting from October 22, 2020, the contract will be for a period of two years and will automatically renew for one year each subsequent year. During the renewal period, either party may request termination in writing 90 days prior to the end of the contract	 In-line Clip Die Bonder ; Reflow Oven (Vacuum reflow oven) ; Other products or service quoted by the suppliers. 	Restricted to Taiwan and China, except the exclusive customer group of the distribution area.
Contract of non-exclusive agency, service and maintenance	Afore Oy	Starting from March 13, 2019 to December 31, 2024, the contract will automatically renew for one year each subsequent year. During the renewal period, either party may request termination in writing 90 days prior to the end of the contract	Distribution of serial products of handler's series (AIOLOS, KRONOS, APOLLON, METIS).	Restricted to Taiwan and China; prohibited from engaging in competing businesses during the contract period.
Contract of non-exclusive agency, service and maintenance	Hanwa Electronic Ind. Co., Ltd. / HANWA Trading Corporation	Starting from March 15, 2019, the contract will be for a period of two years and will automatically renew for one year each subsequent year. During the renewal period, either party may request termination in writing 90 days prior to the end of the contract	Distribution of serial products of wafer level and package level ESD systems.	Restricted to Hong Kong and China, except the exclusive customer group of the distribution area.
Contract of exclusive agency, service and maintenance	Turbodynamics GmbH	Starting from April 1st, 2022 to March 31st, 2024, if either party does not submit a written termination request in 90 days prior to the expiration date, the contract will automatically renew for one year each year. Either party may terminate the contract without giving any reason by providing a 90-day notice prior to the expiration date. However, Spirox may continue to sell inventory and unfinished orders within six months after the termination.	Distribution of products, service and maintenance of docking ; Interface Systems ; Manipulators ; ATE Trolley ; Automated Storage Systems ; Probe Card Trolleyer, etc.	Restricted to Taiwan and China; prohibited from engaging in competing businesses during the contract period.
Contract of non-exclusive agency, service and maintenance	Zhuhai Boffotto Limited.	Starting from March 9, 2020, the contract will be for a period of two years and will automatically renew for one year each subsequent year. During the renewal period, either party may request termination in writing 90 days prior to the end of the contract	Distribution of products or service of plasma cleaning machine (plasma cleaner), etc.	Restricted to Taiwan and China. The clients need to be reported to Boffotto in advance for the approval.
Contract of non-exclusive agency, service and maintenance	CASTEC International Corp.	Starting from January 1, 2020, the contract will be for a period of three years and will automatically renew for one year each subsequent year.	Distribution of autonomous mobile robot.	Restricted to Taiwan and China, except the exclusive customer group of the distribution area.

Nature of contract	Parties	Beginning and end dates of contract	Major content	Restrictive clauses
		During the renewal period, either party may request termination in writing 90 days prior to the end of the contract		
Contract of non-exclusive agency, service and maintenance	Eleadtk Co., Ltd.	Starting from September 13, 2021, the contract will be for a period of two years and will automatically renew for one year each subsequent year. During the renewal period, either party may request termination in writing 90 days prior to the end of the contract	Distribution of products or service of vacuum pressure system, vacuum laminator, etc.	Restricted to designated client in China and Taiwan.
Contract of non-exclusive agency, service and maintenance	D&X Co., Ltd & Shanghai Dongxu Electronic Technology Co., Ltd	Starting from June 1, 2019 to December 31, 2024. During the renewal period, either party may request termination in writing 90 days prior to the end of the contract	Distribution of products or service of wafer, etc.	Restricted to China and Taiwan.
Contract of non-exclusive agency, service and maintenance	Wuhan Jingce Electronic Group Co., Ltd.	Starting from September 5, 2019, the contract will be for a period of two years and will automatically renew for one year each subsequent year. During the renewal period, either party may request termination in writing 90 days prior to the end of the contract	Distribution of LCD Driver IC Test System	Restricted to China and the designated client in Taiwan.
Contract of non-exclusive agency, service and maintenance	Intekplus Co., Ltd.	Starting from January 1, 2022, the contract will be for a period of one years and will automatically renew for one year each subsequent year. During the renewal period, either party may request termination in writing 90 days prior to the end of the contract	 Distribution of products or service of the below items : (1) IPIS Series at semiconductor field (2) ISIS Series at semiconductor field (3) 2D/3D Wafer Inspection System for Middle End Bumping Application 	Restricted to designated client in China.
Contract of non-exclusive agency, service and maintenance	Jetek Technology Corp.	Starting from June 14, 2019, the contract will be for a period of three years and will automatically renew for one year each subsequent year. During the renewal period, either party may request termination in writing 90 days prior to the end of the contract	 Distribution of products or service of the below items : (1) Related tester of CMOS Image Sensor ; (2) Open/Short tester ; (3) MEMS Microphone tester ; (4) Other products or service quoted by the suppliers. 	Restricted to China and Taiwan, except the exclusive customer group of the distribution area.
Contract of exclusive agency and service	MESOSCOPE TECHNOLOGY CO., LTD.	Starting from April 7, 2021, the contract will be for a period of two years and will automatically renew for one year each subsequent year. During the renewal period, either party may request termination in writing 90 days prior to the end of the contract	Distribution of products or service of the below items : (1) Probe Tip (2) Other designated series of products	Restricted to China, except the exclusive customer group of the distribution area.
Contract of non-exclusive agency and service	MESOSCOPE TECHNOLOGY CO., LTD.	Starting from April 1, 2022, the contract will be for a period of one years and will automatically renew for one year each subsequent year. During the	Distribution of products or service of the below items : (1) Nano Probing systems (2) Nano Probing Service	Restricted to China, except the exclusive customer group of the distribution area.

Nature of contract	Parties	Beginning and end dates of contract	Major content	Restrictive clauses
		renewal period, either party may request termination in writing 90 days prior to the end of the contract		
Contract of non-exclusive agency, service and maintenance	NI Taiwan Corporation	Starting from November 15, 2022, the contract will be for a period of three years and will automatically renew for one year if the distributor achieves certain sales conditions.	Distribution of products or service of the below items : (1)RF PA/FEM Configurations a. NI Part Number 866044-01 NI STS T4M2 DX for Spirox FEM Dual A b. NI Part Number 866045-01 NI STS T4M2 DX for Spirox FEM Quad B (2)RF IOT Configuration a. NI Part Number 866046-01 NI STS T4M2 DX for Spirox RF IOT A	Restricted to China and Hong Kong and the designated clients in Taiwan.
Contract of non-exclusive agency, service and maintenance	Osai A.S.	Starting from June 30, 2019, the contract will be for a period of two years and will automatically renew for one year each subsequent year. During the renewal period, either party may request termination in writing 90 days prior to the end of the contract	 Distribution of products or service of the below items : (1)Sensor Testing Handler for MEMS ; (2)Power Module Test Handler ; (3)Power Devices Assembly Equipment ; (4)Burn-in Automation: burn-in loader/unloader ; (5)Burn-in Automation: auto trolley pre-test station ; (6)Other products or services quoted by MANUFACTURER. 	Restricted to China and Taiwan, except the exclusive customer group of the distribution area.
Contract of exclusive agency, service and maintenance	STI Co. Ltd.	Starting from July 31, 2019, the contract will be for a period of two years and will automatically renew for one year each subsequent year. During the renewal period, either party may request termination in writing 90 days prior to the end of the contract	Distribution of products or service of the below items : (1) SRS30V Flux/Fluxless Reflow System ; (2)SRS30N Flux/Fluxless Reflow System ;	Restricted to China and Taiwan, except the exclusive customer group of the distribution area; prohibited from engaging in competing businesses during the contract period.
Contract of exclusive agency, service and maintenance	RAMSUN SYSTEM TESTING INC.	Starting from May 1, 2021, the contract will be for a period of two years and will automatically renew for one year each subsequent year. During the renewal period, either party may request termination in writing 90 days prior to the end of the contract	 Distribution of products or service of the below items : 1. PC DRAM Tester 2. Mobile DRAM Tester 3. DIMM Module Tester 4. Products agreed by other suppliers and distributors 	Restricted to China and Taiwan.
Contract of non-exclusive agency, service and maintenance	Wintest Corp.	Starting from May 15, 2019, the contract will be for a period of two years and will automatically renew for one year each subsequent year. During the renewal period, either party may request termination in writing 90 days prior to the end of the contract	Distribution of LCD Driver IC Test System	Restricted to China and designated client in Taiwan.

Nature of contract	Parties	Beginning and end dates of contract	Major content	Restrictive clauses
Contract of non-exclusive agency, service and maintenance	YOUR CHANCE TECHNOLOGY CO., LTD.	Starting from September 1, 2019, the contract will be for a period of three years and will automatically renew for one year each subsequent year. During the renewal period, either party may request termination in writing 90 days prior to the end of the contract	Distribution of optical measuring instruments quoted by the manufacturer, such as automatic thickness measuring instruments, one-click measuring instruments, white light interferometers, etc.	Restricted to China.
Contract of non-exclusive agency, service and maintenance	Shenzhen Doctor Technology Co.,Ltd.	Starting from June 21, 2021, the contract will be for a period of two years and will automatically renew for one year each subsequent year. During the renewal period, either party may request termination in writing 90 days prior to the end of the contract	Distribution of prober card and products agreed by other suppliers and distributors	Restricted to China and designated client in Taiwan.
Contract of non-exclusive agency, service and maintenance	Shenyang Heyan Technology Co., Ltd.	Starting from August 16, 2021, the contract will be for a period of two years and will automatically renew for one year after mutually agreed in written. During the renewal period, either party may request termination in writing 90 days prior to the end of the contract	Distribution of products or service of the below items : 1. Precision scribing machines and their spare parts and consumables 2. Other products or service quoted by the suppliers.	Restricted to China and designated client in Taiwan.
Contract of non-exclusive agency, service and maintenance	Materials Development Corporation	Starting from September 13, 2021, the contract will be for a period of three years and will automatically renew for one year each subsequent year. During the renewal period, either party may request termination in writing 90 days prior to the end of the contract	Distribution of semiconductor measurement products	Restricted to China and Taiwan.
Contract of non-exclusive agency and service	CYG Semiconductor Equipment (Zhuhai) Co., Ltd.	Starting from March 1, 2022, the contract will be for a period of two years and will automatically renew for one year each subsequent year. During the renewal period, either party may request termination in writing 90 days prior to the end of the contract	Distribution of fully automatic QFN chip sorting machine, fully automatic chip bonder/ die bonder, fully automatic chip sorting machine, and other products that are agreed upon by the supplier and distributor	Restricted to the designated clients in China.
Contract of non-exclusive agency and service	Southport Corporation.	Starting from April 1, 2022, the contract will be for a period of three years and will automatically renew for one year each subsequent year. During the renewal period, either party may request termination in writing 90 days prior to the end of the contract	Distribution of products or service of the below items : 1. JadeMat-NM-RP module 2. JadeMat-WBG-SHG module 3. JadeMat-WBG-SA module 4. JadeMat-ML module 5. JadeDot-FMR module 6. JadeDot-LD module 7. SP-MZ 8. SP-WF 9. SP-PMT-NIR1 10. SP-PMT-VIS 11. Other products or service quoted by the suppliers.	Restricted to China and Taiwan.

Nature of contract	Parties	Beginning and end dates of contract	Major content	Restrictive clauses
Contract of exclusive agency	SCIENTECH CORPORATION	Starting from June 1, 2022, the contract will be for a period of two years and will automatically renew for one year each subsequent year. During the renewal period, either party may request termination in writing 90 days prior to the end of the contract	 Distribution of products or service of the below items : 1. Wet process equipment 2. Temporary bonding and debonding equipment 3. Other products or service quoted by the suppliers. 	Restricted to the designated clients in China, except the exclusive clients of Scientech.
Contract of non-exclusive agency	GECKOS TECHNOLOGY CORP.	Starting from July 1, 2022, the contract will be for a period of two years	Distribution of anti-oxidation nanometer conductive copper paste.	Restricted to the designated clients in China and adopt a reporting system in Taiwan.
Contract of exclusive agency	CHIUAN YAO TECHNOLOGY CO., LTD.	Starting from October 1, 2022, the contract will be for a period of two years and will automatically renew for one year each subsequent year. During the renewal period, either party may request termination in writing 90 days prior to the end of the contract	Distribution of fully automatic tape and reel inspection machines.	Restricted to the designated clients in China and Taiwan, except the exclusive clients of Chiun Yao Technology.
Contract of exclusive agency	TESCAN ORSAY HOLDING	Starting from November 18, 2022, the contract will be for a period of two years	Distribution of focused ion beam systems and other products or services quoted by the supplier	Restricted to China.

VI. Financial Information

6.1 Condensed Balance Sheets and Statements of Comprehensive Income for the Past 5 Fiscal Years with the Name of the Certified Public Accountant and Auditor's Opinion Given thereby(1) Condensed Balance Sheet and Statement of Comprehensive Income-IFRS

						Ulit	: NTD thousan
	Year	F	inancial informa	tion for the mos	t recent 5 years		Financial information as
Item		2018	2019	2020	2021	2022	of March 31, 2023 (Note1)
Curre	ent Assets	2,501,468	3,601,332	4,103,898	4,473,008	3,331,627	3,067,867
	y, Plant and iipment	803,845	1,022,169	1,280,250	1,372,814	607,667	601,100
Intangi	ible Assets	3,992	70,705	69,932	36,819	22,001	20,424
Othe	er Assets	189,231	229,840	723,433	524,029	86,843	93,424
Tota	ll Assets	3,498,536	4,924,046	6,177,513	6,406,670	4,048,138	3,782,815
Current	Before Distribution	897,914	2,251,525	3,239,932	3,161,651	826,881	662,055
Liabilities	After Distribution	992,356	2,289,302	3,259,055	3,184,064	941,191 (Note 2)	NA
Non-curre	ent Liabilities	131,181	220,854	577,014	604,141	384,033	363,353
Total	Before Distribution	1,029,095	2,472,379	3,816,946	3,765,792	1,210,914	1,025,408
Liabilities	After Distribution	1,123,537	2,510,156	3,836,069	3,788,205	1,325,224 (Note2)	NA
EquityAttribut	ed to Owners of Parent	2,469,441	2,312,333	2,261,006	2,318,124	2,780,320	2,757,407
Share	e Capital	1,035,079	1,024,419	1,024,419	1,187,419	1,187,419	1,187,419
Capital	Before Distribution	233,374	242,117	238,477	466,828	618,213	477,961
Reserve	After Distribution	233,374	242,117	219,354	444,415	572,489 (Note 2)	NA
Retained	Before Distribution	1,736,494	1,658,313	1,576,069	1,099,369	1,335,091	1,428,119
Earnings	After Distribution	1,642,052	1,620,536	1,576,069	1,099,369	1,266,505 (Note 2)	NA
Other Eq	uity Interests	(304,468)	(381,478)	(374,618)	(238,573)	(211,866)	(203,745)
Treasu	ary Shares	(231,038)	(231,038)	(203,341)	(196,919)	(148,537)	(132.347)
	Controlling terests	-	139,334	99,561	322,754	56,904	-
Total	Before Distribution	2,469,441	2,451,667	2,360,567	2,640,878	2,837,224	2,757,407
Equity	After Distribution	2,374,999	2,413,890	2,341,444	2,618,465	2,722,914 (Note 2)	NA

Consilidated Balance Sheet-IFRS

Unit : NTD thousand

Note1 : The financial information in first quarter of 2023 has been reviewed by CPAs.

Note2: The 2022 earning distribution proposal has been resolved by the Board of Directors on March 23, 2023 and is waiting for the current Shareholders' Meeting for adoption.

Unit: NTD thousand

Unit : NTD thousand						
Year	Financ	cial informa	tion for the	most recent	5 years	Financial information
Item	2018	2019	2020 (restated) (Note 2)	2021	2022	year to March 31, 2023 (Note1)
Operating Revenue	3,152,97 9	2,910,805	2,016,682	2,646,239	1,914,645	365,473
Gross Profit (Loss) from Operations	705,041	546,450	372,723	304,474	171,730	25,257
Net Operating Income	67,978	(30,029)	(178,350)	(353,740)	(416,246)	(82,378)
Non-Operating Income and Expenses	57,304	59,249	109,120	4,204	733,345	208,286
Net Profit (Loss) Before Tax	125,282	29,220	(69,230)	(349,536)	317,099	125,908
Profit (Loss) from Continuing Operations	86,173	13,858	(60,603)	(358,979)	263,544	103,216
Profit (Loss) from Discontinuing Operations	-	-	24,517	(5,684)	(6,829)	-
Net Profit (Loss) for the Period	86,173	13,858	(36,086)	(364,663)	256,715	103,216
Other Comprehensive Income for the Period (after tax)	1,503	(49,593)	9,087	15,078	37,272	1,487
Total Comprehensive Income	87,676	(35,735)	(26,999)	(349,585)	293,987	104,703
Profit (Loss) Attributable to Owners of the Parent	86,173	10,169	(45,007)	(357,474)	240,156	103,401
Profit (Loss), Attributable to Non-Controlling Interests	-	3,689	8,921	(7,189)	16,559	(185)
Comprehensive Income, Attributable to Owners of the Parent	87,676	(33,826)	(37,607)	(340,655)	268,647	104,634
Comprehensive Income, Attributable to Non-Controlling Interests	-	(1,909)	10,608	(8,930)	25,340	69
Earnings (Loss) Per Share After Retroactive Adjustment)	0.85	0.11	(0.48)	(3.70)	2.14	0.91

Note 1 : The financial information in first quarter of 2023 has been reviewed by CPAs.

Note 2 : The Board of Directors resolved to disposal of all the equity of the subsidiary Maximo Trading (Shanghai) Co., Ltd. on June 28, 2021. The 2021 financial report year reclassified the preceding profits and losses to the discontinued operating unit, and adjust the same period of the previous year (2020) together.

(2) Condensed Stand-alone Balance Sheets and Statements of Comprehensive Income for the past 5 fiscal years-IFRS

	Year		Financial info	rmation for the mo	ost recent 5 years		
Item		2018	2019	2019 2020		2022	
Current Ass	ets	1,156,856	1,080,478	1,248,378	1,380,916	1,339,042	
Property, Pl	ant and Equipment	545,047	558,646	606,133	578,868	566,147	
Intangible A	Assets	555	639	494	4,493	6,782	
Other Asset	S	1,485,047	1,598,084	1,671,130	1,333,156	1,568,387	
Total Assets	3	3,187,505	3,237,847	3,526,135	3,297,433	3,480,358	
Current	Before Distribution	588,638	808,317	978,965	562,986	352,603	
Liabilities	After Distribution	683,080	846,094	998,088	585,399	466,913(Note)	
Non-current Liabilities		129,426	117,197	286,164	416,323	347,435	
Total	Before Distribution	718,064	925,514	1,265,129	979,309	700,038	
Liabilities	After Distribution	812,506	963,291	1,284,252	1,001,722	814,348(Note)	
Share Capit	al	1,035,079	1,024,419	1,024,419	1,187,419	1,187,419	
Capital	Before Distribution	233,374	242,117	238,477	466,828	618,213	
Reserve	After Distribution	233,374	242,117	219,354	444,415	572,489(Note)	
Retained	Before Distribution	1,736,494	1,658,313	1,576,069	1,099,369	1,335,091	
Earning	After Distribution	1,642,052	1,620,536	1,576,069	1,099,369	1,266,505(Note)	
Other Equity Interests		(304,468)	(381,478)	(374,618)	(238,573)	(211,866)	
Treasury Shares		(231,038)	(231,038)	(203,341)	(196,919)	(148,537)	
Total	Before Distribution	2,469,441	2,312,333	2,261,006	2,318,124		
Equity	After Distribution	2,374,999	2,274,556	2,241,883	2,295,711		
	After Distribution			2,241,883	2,295,711		

Stand-alone Balance Sheets-IFRS

Unit : NTD thousand

Note : The 2022 earning distribution proposal has been resolved by the Board of Directors on March 23, 2023 and is waiting for the current Shareholders' Meeting for adoption.

Stand-alone Statement of Comprehensive Income -IFRS

Unit : NTD thousand

				eine	• INTE thousand	
Year	Financial information for the most recent 5 years					
Item	2018	2019	2020	2021	2022	
Operating Revenue	2,114,887	816,331	642,839	1,190,179	618,294	
Gross Profit (Loss) from Operations	519,695	291,327	180,887	220,239	103,520	
Net Operating Income	91,296	12,739	(90,553)	(85,948)	(119,014)	
Non-Operating Income and Expenses	30,651	1,201	44,674	(267,666)	406,578	
Net Income Before Tax	121,947	13,940	(45,879)	(353,614)	287,564	
Profit (Loss) from Continuing Operations	86,173	10,169	(45,007)	(357,474)	240,156	
Loss from Discontinuing Operations	-	-	-	-	-	
Net Profit or Loss for the Period	86,173	10,169	(45,007)	(357,474)	240,156	
Other Comprehensive Income for the Period (After Tax)	1,503	(43,995)	7,400	16,819	28,491	
Total Comprehensive Income	87,676	(33,826)	(37,607)	(340,655)	268,647	
Earnings Per Share (After Retroactive Adjustment)	0.85	0.11	(0.48)	(3.70)	2.14	

(3) Name of the Certified Public Accountant and Auditor's Opinion Given Thereby

Year	Accounting firm	Name of CPAs	Opinion
2018	PwC Taiwan	Kuo-Hua Tseng, Tien-Y, Li	Unqualified opinion
2019	Deloitte Taiwan	Ming-Yuan Chung, Yu-Feng Huang	Unqualified opinion plus the section of other matters
2020	Deloitte Taiwan	Ming-Yuan Chung, Yu-Feng Huang	Unqualified opinion plus the section of other matters
2021	PKF Taiwan	Kuan-Chao Lin, Ming-Yu Wen	Unqualified opinion plus the section of other matters
2022	PKF Taiwan	Kuan-Chao Lin, Ming-Yu Wen	Unqualified opinion plus the section of other matters

6.2 Financial Analysis for the Past 5 Fiscal Years (1) Financial Analysis-IFRS

	Year	Fir	Financial analysis for the most recent 5 years				
Item		2018	2019	2020 (After restated)	2021	2022	information in th current year up to March 31, 2023 (Note)
Financial	Total liabilities to total assets	29.42	50.21	61.79	58.78	29.91	27.1
Ratio %	Long-term debts to PP&E	307.20	247.76	229.45	236.38	530.10	519.1
A1 :1:4 4- D	Current ratio	278.59	159.95	126.67	141.48	402.91	463.3
Ability to Pay off Debt%	Quick ratio	253.47	128.86	104.74	131.21	369.89	433.3
	Interest protection	5,695.82	2.62	(2.57)	(10.42)	13.29	43.2
	A/R turnover (times)	6.23	3.10	1.27	1.88	2.71	3.1
	A/R turnover days	59	118	287	194	135	11
	Inventory turnover (times)	16.30	7.25	3.85	7.64	7.17	5.0
Ability to Operate	Account payable turnover (times)	3.54	4.36	2.56	3.46	3.62	3.0
	Days sales outstanding	22	50	95	48	51	,
	Fixed assets turnover (times)	3.94	3.19	1.75	1.99	1.93	2
	Total assets turnover (times)	0.88	0.69	0.36	0.42	0.37	0.
	Return on assets (%)	2.40	0.68	(0.81)	(5.32)	5.44	2.
Earning	Return on equity, attributable to owners of parent $(\%)$	3.46	0.56	(2.52)	(14.36)	9.62	3.
Ability	PBT to pay-in capital (%)	12.10	2.85	(6.76)	(29.44)	26.70	10.
	Net margin (%)	2.73	0.48	(1.79)	(13.78)	13.41	28.
	EPS (NTD)	0.85	0.11	(0.48)	(3.70)	2.14	0.
	Cash flow ratio (%)	(17.89)	(58.49)	(18.55)	(3.71)	30.62	9.1
Cash Flow	Cash flow adequacy ratio (%)	102.53	(50.45)	(95.93)	(112.37)	(111.23)	(106.8
	Cash reinvestment ratio $(\%)$	(8.67)	(52.70)	(20.37)	(3.78)	6.61	1.
I	Operating leverage	9.97	(17.17)	(2.35)	(1.12)	(0.77)	(0.1
Leverage	Financial leverage	1.00	0.62	0.90	0.92	0.94	0.

The reason of change in each financial ratios for the most recent 2 years (the analysis can be exempt if the change did not exceed 20%) 1. Financial ratio

Total liabilities to total assets and long-term debts to PP&E : the accounting items of assets and liabilities were derecognized which was caused by the disposal of the subsidiaries in December 2022.

2. Ability to pay off debt :

Current ratio and quick ratio: the decrease in current assets and current liabilities caused by the disposal of the subsidiaries in December 2022.

Interest protection : the gain on disposal of investments was recognized which was caused by the disposal of the subsidiaries in 2022. 3. Ability to Operate :

A/R turnover and days sales outstanding : the promotion activities decreased which resulted in the decrease in the sales revenue and there were accounts receivable for fast-moving consumer goods at the end of 2010. The Company disposed of the Company of fast-moving consumer goods business with the resolution of Board of Directors in June 2021; therefore, there was no account receivable from the fast-moving consumer goods in the end of 2021 and 2022.

4. Earning ability :

Return on assets, return on equity, PBT to pay-in capital, net margin and EPS : the gain on disposal of investments was recognized which was caused by the disposal of the subsidiaries in 2022, resulting in the increase in net loss before tax and after tax.

5. Cash flow∶

Cash flow ratio : the operating cash inflow in 2022 and because the accounting items of assets and liabilities were derecognized which was caused by the disposal of the subsidiaries in December 2022, resulting in the decrease in the current liabilities. Cash flow adequacy ratio : the operating cash outflow in the most recent 5 years increased compared to it of 2021.

Cash reinvestment ratio : the operating cash inflow in 2022.

6. Leverage :

Operating leverage: the increase in the operating net loss which causes the reduction of ratio.

Note : The 2023 earning distribution proposal has been audited by the CPA.

The formulas are as below :

1. Financial Ratio

2. Ability to Pay off Debt

(3) Interest protection = Net income before income tax and interest expense / Interest expense

3. Ability to Operate

⁽¹⁾ Total liabilities to Total assets = Total liabilities / Total assets

⁽²⁾ Long-term debts to fixed assets = (Net equity + Long-term debts) / Net fixed assets

⁽¹⁾ Current ratio = Current Assets / Current liability

⁽²⁾ Quick ratio = (Current assets - Inventory - Prepaid expenses) / Current liability

⁽¹⁾ Account receivable (including account receivable and notes receivable from operation) turnover = Net sales / the Average of account receivable (including account receivable and notes receivable from operation) balance

- (2) A/R turnover day = 365 / account receivable turnover
- (3) Inventory turnover = Cost of Goods Sold / the average of inventory
- (4) Account payable (including account payable and notes payable from operation) turnover = Cost of goods sold / the average of account payable (including account payable and notes payable from operation) balance
- (5) Inventory turnover day = 365 / Inventory turnover
- (6) Fixed assets turnover = Net sales / Net Fixed Assets
- (7) Total assets turnover = Net sales / Total assets
- 4. Earning Ability
- (1) Return on assets = $[PAT + Interest expense \times (1 interest rate)] / the average of total assets$
- (2) Return on equity = PAT / the average of net equity
- (3) Net income ratio = PAT / Net sates
- (4) EPS = (PAT Dividend from prefer stock) / weighted average outstanding shares
- (5) EPS = (PAT Dividend from prefer stock) / weighted average outstanding shares
- 5. Cash Flow
- (1) Cash flow ratio = Cash flow from operating activities / Current liability
- (2) Cash flow adequacy ratio = Most recent 5-year Cash flow from operating activities / Most recent 5-year (Capital expenditure + the increase of inventory + cash dividend)
- (3) Cash investment ratio = (Cash flow from operating activities cash dividend) / (Gross fixed assets + long-term investment + other assets + working capital) 6. Leverage :
- (1) Operating leverage = (Net revenue variable cost of goods sold and operating expense) / operating income
- (2) Financial leverage = Operating income / (Operating income interest expenses)

(2) Stand-alone Financial Analysis-IFRS

	Year	Financial analysis in the most recent 5 years					
Item		2018	2019	2020	2021	2022	
Financial	Total liabilities to total assets	22.53	28.58	35.88	29.70	20.11	
Ratio %	Long-term debts to PP&E	453.07	434.90	420.23	472.38	552.46	
Alt:1:4- 4- Dave	Current ratio	196.53	143.12	127.52	245.28	379.76	
Ability to Pay off Debt%	Quick ratio	175.18	121.54	108.21	203.28	323.71	
on Debt%	Interest protection	7,622.69	9.41	(3.62)	(27.26)	47.49	
	A/R turnover (times)	5.69	2.37	1.71	2.26	1.23	
	A/R turnover days	64	154	213	162	297	
Ability to	Inventory turnover (times)	14.59	3.80	3.17	6.91	2.94	
Ability to Operate	Account payable turnover(times)	3.20	2.58	4.26	4.81	2.40	
Operate	Days sales outstanding	25	96	115	53	124	
	Fixed assets turnover (times)	3.84	1.48	1.10	2.01	1.08	
	Total assets turnover (times)	0.63	0.25	0.19	0.35	0.18	
	Return on assets (%)	2.58	0.37	(1.09)	(10.18)	7.23	
Earning	Return on equity, attributable to owners of parent (%)	3.46	0.43	(1.97)	(15.61)	9.42	
Ability	PBT to pay-in capital (%)	11.78	1.36	(4.48)	(29.78)	24.22	
	Net margin (%)	4.07	1.25	(7.00)	(30.04)	38.84	
	EPS (NTD)	0.85	0.11	(0.48)	(3.70)	2.14	
	Cash flow ratio (%)	(30.11)	(35.76)	(28.19)	(16.16)	21.73	
Cash Flow	Cash flow adequacy ratio (%)	79.51	(7.24)	(56.17)	(116.94)	(158.40)	
	Cash reinvestment ratio (%)	(9.87)	(15.50)	(12.01)	(3.92)	1.68	
Lovorago	Operating leverage	4.67	17.97	(1.42)	(2.10)	(0.58)	
Leverage	Financial leverage	1.00	1.19	0.90	0.87	0.95	

The reason of change in each financial ratios for the most recent 2 years (the analysis can be exempt if the change did not exceed 20%) 1. Financial ratio:

Total liabilities to total assets and long-term debts to PP&E : the short-term debt decreased which resulted in the reduction in liabilities. 2. Ability to pay off debt :

 $Current\ ratio\ and\ quick\ ratio\ :\ the\ decrease\ in\ short-term\ debt\ which\ caused\ the\ reduction\ in\ the\ current\ liabilities.$

Interest protection : the net income after tax increased in 2022.

3. Ability to Operate :

A/R turnover (times), A/R turnover days, inventory turnover, account payable turnover, days sales outstanding, fixed assets turnover and total assets turnover : the promotion activities decreased which resulted in the decrease in the sales revenue and sales cost.

4. Earning ability :

Return on assets, return on equity, PBT to pay-in capital, net margin and EPS : mainly because the net profit of the invested subsidiaries in 2022 were recognized, resulting in the increase in net loss before tax and after tax.

5. Cash flow :

Cash flow ratio : the operating cash inflow in 2022 and reduction in short-term debt.

Cash flow adequacy ratio : the operating cash outflow in the most recent 5 years increased compared to it of 2021.

Cash reinvestment ratio : the operating cash inflow in 2022.

6. Leverage :

Operating leverage : mainly because of the increase in the operating net loss which causes the reduction of ratio.

Note: The calculation formula is the same as the financial analysis on the previous page - the calculation formula.

6.3 Audit Committee's Review Report for the Most Recent Year

Spirox Corporation Audit Committee's Review Report

2022 annual final financial statements, including the parent company only and consolidated balance sheets, statements of comprehensive income, statements of changes in equity and statements of cash flows, prepared and submitted by the Board of Directors of the Company, have been audited by the CPAs, Kuan-Chao Lin and Ming-Yu Wen of PKF Taiwan, with an Audit Report issued. Along with the business report and the earnings distribution table, the said financial statements have been audited by the Audit Committee according to the law, and the Audit Committee considers that the said reports and table comply with provisions stipulated in law. This review report was hereby issued in accordance with Article 219 of the Company Act for approval.

> Convener of the Audit Committee of Spirox Corporation: Wu, Chia-Jung

> > March 23, 2023

- **6.4 The Most Recent Year's CPA Audited and Certificated Consilidated Financial Reports** : Please refer to page 98 to 187.
- **6.5 The Most Recent Year's CPA Audited and Certificated Parent Company Only Financial Reports** : Please refer to page 188 to 256.
- 6.6 The Impact on the Company's Financial Status in Cases where the Company or Its Affiffiliates Have Financial Difficulties : None.

VII.Review of Financial Status, Operating Results, and Risk Management

7.1 Analysis of Financial Status

		Unit:NTD the	ousand	
2022	2021	Difference		
Amount	Amount	Amount	%	
3,331,627	4,473,008	(1,141,381)	(26%)	
607,667	1,372,814	(765,147)	(56%)	
22,001	36,819	(14,818)	(40%)	
86,843	524,029	(437,186)	(83%)	
4,048,138	6,406,670	(2,358,532)	(37%)	
826,881	3,161,651	(2,334,770)	(74%)	
384,033	604,141	(220,108)	(36%)	
1,210,914	3,765,792	(2,554,878)	(68%)	
2,780,320	2,318,124	462,196	20%	
1,187,419	1,187,419	-	-%	
618,213	466,828	151,385	32%	
1,335,091	1,099,369	235,722	21%	
(211,866)	(238,573)	26,707	(11%)	
(148,537)	(196,919)	48,382	(25%)	
56,904	322,754	(265,850)	(82%)	
2,837,224	2,640,878	196,346	7%	
	Amount 3,331,627 607,667 22,001 86,843 4,048,138 826,881 384,033 1,210,914 2,780,320 1,187,419 618,213 1,335,091 (211,866) (148,537) 56,904	2022 Amount2021 Amount3,331,6274,473,008607,6671,372,81422,00136,81986,843524,0294,048,1386,406,670826,8813,161,651384,033604,1411,210,9143,765,7922,780,3202,318,1241,187,4191,187,419618,213466,8281,335,0911,099,369(211,866)(238,573)(148,537)(196,919)56,904322,754	AmountAmountAmount3,331,6274,473,008(1,141,381)607,6671,372,814(765,147)22,00136,819(14,818)86,843524,029(437,186)4,048,1386,406,670(2,358,532)826,8813,161,651(2,334,770)384,033604,141(220,108)1,210,9143,765,792(2,554,878)2,780,3202,318,124462,1961,187,4191,187,419-618,213466,828151,3851,335,0911,099,369235,722(211,866)(238,573)26,707(148,537)(196,919)48,38256,904322,754(265,850)	

(1) Analysis and description will be given only if the increase/decrease in ratio reaches 20% or exceeds NTD10 million:

Decrease in each accounting items in balance sheet :

The accounting items in balance sheet were derecognized which was caused by the disposal of the subsidiaries in December 2022.

Increase in capital reserve :

The cash capital increase of the subsidiary in 2022 and the recognition of share premium of the subsidiary.

Increase in retained earnings :

The gain on disposal of investments was recognized which was caused by the disposal of the subsidiaries in 2022, resulting in the increase in the net income after tax.

Decrease in treasury stock :

The transferring of treasury stock to the employees.

Decrease in non-controlling equity :

All the non-controlling equity of partial subsidiaries in December 2022.

(2)The change listed as above has no significant influence to the Company.

7.2 Analysis of Operation Results

_	-	_	Unit : N	ΓD thousand
Item	2022	2021	Amount of increase (decrease)	Change ratio (%)
Revenue	1,914,645	2,646,239	(731,594)	(28%)
Operating cost	1,742,915	2,341,765	(598,850)	(26%)
Gross profit	171,730	304,474	(132,744)	(44%)
Operating expense	589,753	661,114	(71,361)	(11%)
Other income and loss	1,777	2,900	(1,123)	(39%)
Operating loss	(416,246)	(353,740)	(62,506)	18%
Non-operating revenue and expense	733,345	4,204	729,141	17,344%
Net profit (loss) before tax	317,099	(349,536)	666,635	(191%)
Income tax expense	(53,555)	(9,443)	(44,112)	467%
Profit (loss) from continuing operations for the current period	263,544	(358,979)	622,523	(173%)
Discontinuing operation	(6,829)	(5,684)	(1,145)	20%
Net profit (loss) for the current period	256,715	(364,663)	621,378	(170%)
Net other comprehensive profit after tax for the current period	37,272	15,078	22,194	147%
Total comprehensive profit (loss) for the current period	293,987	(349,585)	643,572	(184%)

Comparison and Analysis Table of Operation Results

Analysis and description will be given only if the increase/decrease in ratio reaches 20% or exceeds NTD10 million :

1.Decrease in revenue : The increased interest rate hiked by the FED, and economic downturns faced by the US, Europe, and China due to the impact of the COVID-19 outbreak in China and the rising structural inflationary pressures in 2022, resulting in the reduction in the revenue.

- 2.Decrease in operating cost : The revenue decreased.
- 3.Increase in non-operating income : The increase in gain on current financial assets at fair value through profit or loss, and gains on disposal of investment profit by the disposal of the subsidiary.
- 4. Increase in net profit before tax : The decrease in the operating expense and an increase in gain on current financial assets at fair value through profit or loss, and gains on disposal of investment profit by the disposal of the subsidiary.
- 5.Increase in income tax expense : The increase in net profit before tax.

6.Increase in net profit for the current period : The increase in non-operating income.

7. Increase in net other comprehensive profit after tax for the current period : The increase in

Exchange differences on translation of foreign financial statements.

7.3 Analysis of Cash Flow

(1) Analysis on cash flow changes during the most recent year

Unit : NTD thousand Amount of Change ratio Year 2022 2021 increase Item (%) (decrease) **Operating** activities 253,174 (117, 360)370,534 315.72% Investment activities (245, 214)(118, 562)(126, 652)(106.82%)**Financing activities** 63,566 357,669 (294, 103)(82.23%)Amount impacted by change (11, 214)4,886 (16, 100)(329.51%)in foreign exchange rate Total 1,102,803 1,042,491 60,312 5.79%

Analysis on cash flow changes :

(1) Operating activities : The 2022 net profit before tax makes the cash inflow increases compared to it of 2021.

(2) Investment activities : The net cash outflow from derecognized subsidiary companies in 2022, as well as an increase in other accounts receivable from disposed subsidiary companies compared to it of 2021.

(3) Financing activities : No cash capital increase in 2022 and the decrease in the bank load compared to it of 2021.

(4) Amount impacted by change in foreign exchange rate : The fluctuation of exchange rates caused a negative impact on the cash and cash equivalents of foreign currencies in 2022.Enhancement plan for illiquidity : No illiquidity.

(2) Liquidity analysis for the coming year

Unit: NTD thousand

Cash beginning balance ①	Cash flow from operating activities forecast ②	Cash flow from investment and financing activities forecast ③	Cash ending balance(shortage) forecast (1+2+3)	Enchanceme cash endin short Investment Plan	g balance
1,102,803	30,000	671,257	1,804,060	—	—

Analysis on cash flow changes :

Operating activities : Estimate net cash inflow in 2023 due to the net profit before tax in 2023.

Investment activities : Estimate net cash inflow in 2023 due to the disposal of the subsidiaries and marketable securities in 2023.

Financing activities : Estimate the net cash outflow in 2023 due to 2022 cash dividend distribution and the tp repay the bank loan.

Enchancement plan for cash shortage and liquidity analysis : Not applicable.

7.4 Impacts of Major Capital Expenditures on Finance and Business in the Most Recent Year

The capital expenditure required by the Company's subsidiaries, VESP Technology (Hefei) Co., Ltd and VESP Technology Corporation, which engage in verification and analytical services, to expand their operations were primarily made through equipment pledging loans and financial leases, and the related capital costs were within controllable ranges. Since the Company focuses on the semiconductor agency business, all shares of the aforementioned two subsidiaries have been disposed in December 2022.

7.5 Investment Policy in Recent Year, Main Causes for Profits or Losses, Improvement Plans and the Investment Plans for the Coming Year

The Company operates various reinvestment businesses and regulates transactions between them in accordance with the established "Internal Control System" and "Subsidiary Management Regulations". The Company's finance department regularly obtains operational and financial information from each reinvestment business and fully evaluates their operating conditions and profitability to gain the understanding of their business situation and effectively manage their business performance.

In 2022, for VESP Technology (Hefei) Co., Ltd and VESP Technology Corporation to expand their verification and analysis operations, the annual depreciation expense for equipment accounted for a high percentage of verification and analysis costs. Through strengthening cooperation with existing customers, they continued to develop new project customers, expanded the verification services, and obtained new customer certifications to improve equipment utilization. However, since the Company focuses on the semiconductor agency business, all shares of the aforementioned two subsidiaries have been disposed in December 2022.

In 2023, the Company will continuously focus on integrating technology and developing relationships with upstream and downstream partners, may even invest strategically to achieve vertical integration or horizontal expansion of channels and markets, and properly adjust the size and organizational structure of the original investments scale based on the objectives. This includes restructuring the investment framework of VESP Technology (Hefei) Co., Ltd and VESP Technology Corporation to expand their operations, more effectively integrate and utilize resources, and enhance investment efficiency and profitability.

7.6 Analysis of Risk Management

(1) The impact of valotility of interest rate, exchange rate and inflation on the company's profit and loss, and the countermeasures of the Company

The Company borrows funds at both fixed and floating interest rates, which generates interest rate exposure, so the Compnay manages this risk by maintaining an appropriate mix of fixed and floating interest rates. As a multinational corporation, the Company exposes to currency risk arising from transactions which use different functional currencies of the Company and each subsidiary, mainly in US dollars. This relevant currency risk is associated with future commercial transactions as well as recognized assets and liabilities. If it is difficult to naturally hedge or periodically settle foreign currency positions to avoid currency risk caused by fluctuations in exchange rates, the Company will take other strategies to hedge the exchange rate risk, such as buying and selling forward foreign exchange contracts. The Company has established "Regulations Governing Derivatives Transactions" and strengthened the risk control management. In the most recent year, the Company estimates the inflation in the countries or regions where the Company sells the products in USD or CNY will not have a significant impact on the profits recently.

(2) The Company's policy regarding high-risk investments, highly leveraged investments, loans to other parties, endorsements, guarantees, and derivatives transactions; the main reasons for the profits/losses generated thereby; the countermeasures of the Company

The Company focuses on operating the core business and does not engage in high-risk or high-leverage investment activities.

The Company only engages in the loaning of funds and making of endorsements/guarantees to provide the business support to the subsidiaries. The Company has established "Regulations Governing the Acquisition and Disposal of Assets", "Regulations Governing Loaning of Funds and Making of Endorsements/Guarantees", "Regulations Governing Endorsement/Guarantee" and "Regulations Governing Derivatives Transactions" which have been approved by the Board of Directors and Shareholders' Meeting. All relevant operations are conducted in accordance with the preceding rules. The Company did not generate significant profits or losses from these transactions in 2022.

(3) Research and development plan and estimated R&D expenditures

The Company places great emphasis on the cultivation of proprietary technology and development in various market areas. Currently, the independently developed products include the third-generation semiconductor material defect inspection equipment, macro inspection AOI equipment for wafer, and leadscan equipment for package appearance inspection. The budget for research and development expenses in 2023 is expected to increase compared to 2022.

(4) The impact of important domestic and foreign policies and legal updates on the company's financial business, and the countermeasures of the Company

The Company has revised its management regulations, operational procedures and Articles of Incorporation accordingly in light of legal updates and the practical needs of financial operations.

(5) The impact of technological changes (including information security risks) and industrial changes on the Company's finance and business, and the countermeasures of the Company

With the rapid advancement of technology, the Company's semiconductor industry bears the brunt. Therefore, the Company constantly provides market information to upstream equipment suppliers in response to market demands and technological developments, in order to let the suppliers develop flexible product strategies that best fit the market. In terms of business strength, the Company has been operating in Taiwan and China for many years, receiving recognition and trust from the customers and achieving excellent channel performance records. This has allowed upstream equipment suppliers to have more trust in the Company and continue to entrust us with the distribution of the latest generation of equipment. On the other hand, the Company provides the most suitable equipment and application solutions for downstream customer production needs, reducing the time to market and improving throughput to forms a stable and long-lasting partnership with our customers through professional and high-quality customized services.

Regarding information technology security risks and management measures, the Company has established comprehensive network and computer security measures. However, the Company cannot guarantee that the computer systems, which are essential for important corporate functions such as operations and accounting, can completely avoid network attacks from any third party. These network attacks illegally invade the Company's internal network system and engage in activities that damage the Company's operations and reputation. In the event of a severe network attack, the system may lose important data, and business operations may also come to a halt. Malicious hackers may also attempt to introduce computer viruses, destructive software, or ransomware into the network system to disrupt the Company's operations, extort or blackmail the Company, gain control of the computer system, or spy on confidential information. These attacks may lead to the Company having to compensate customers for losses due to delayed or canceled orders, or having to bear significant costs to implement remedial and improvement measures to strengthen the Company's network security system. They may also result in the Company assuming significant legal responsibilities due to related legal cases or regulatory investigations related to the leakage of information, which the Company has obligation to keep confidentiality, involving employees, customers, or third parties. The Company continuously reviews and evaluates its cyber security regulations and procedures to ensure their appropriateness and effectiveness.

- (6) The impact of corporate image change on corporate crisis management, and the Company's countermeasures : None.
- (7) Expected benefits and possible risks associated with any merger and acquisitions, and the Company's countermeasures : : None.
- (8) Expected benefits and possible risks associated with any plant expansion, and the Company's countermeasures : None.

(9) Risks associated with any consolidation of sales or purchasing operations, and the countermeasures of the Company

The Company engages in semiconductor testing equipment agency business which the sales targets cover the upstream, midstream, and downstream industries, including IC design companies, wafer foundries, testing companies, IDM factories, and TFT-LCD manufacturers; hence, there is currently no concentration of sales risk. In the latest fiscal year, only one customer accounted for more than 10% of the total sales, with a sales ratio of 17%.

The Company has introduced more than 20 new suppliers, with no concentration of purchasing risk, and is moving towards the development of more diversified products and more comprehensive solutions.

- (10) The impact, risk and countermeasures of a large number of transfers or replacements of directors or major shareholders holding more than 10% of the shares on the Company : None.
- (11) The impact, risk and countyermeasures of the change of management on the Company : None.
- (12) Litigious and non-litigious matters. List major litigious, non-litigious or administrative disputes that: (1) involve the Company and/or any company director, the president, any person with actual responsibility for the firm, any major shareholder holding a stake of greater than 10 percent, and/or any company or companies controlled by the Company; and (2) have been concluded by means of a final and unappealable judgment, or are still under litigation. Where such a dispute could materially affect shareholders' equity or the prices of the Company's securities, the Annual Report shall disclose the facts of the dispute, amount of money at stake in the dispute, the date of litigation commencement, the main parties to the dispute, and the status of the dispute as of the date of publication of the Annual Report :

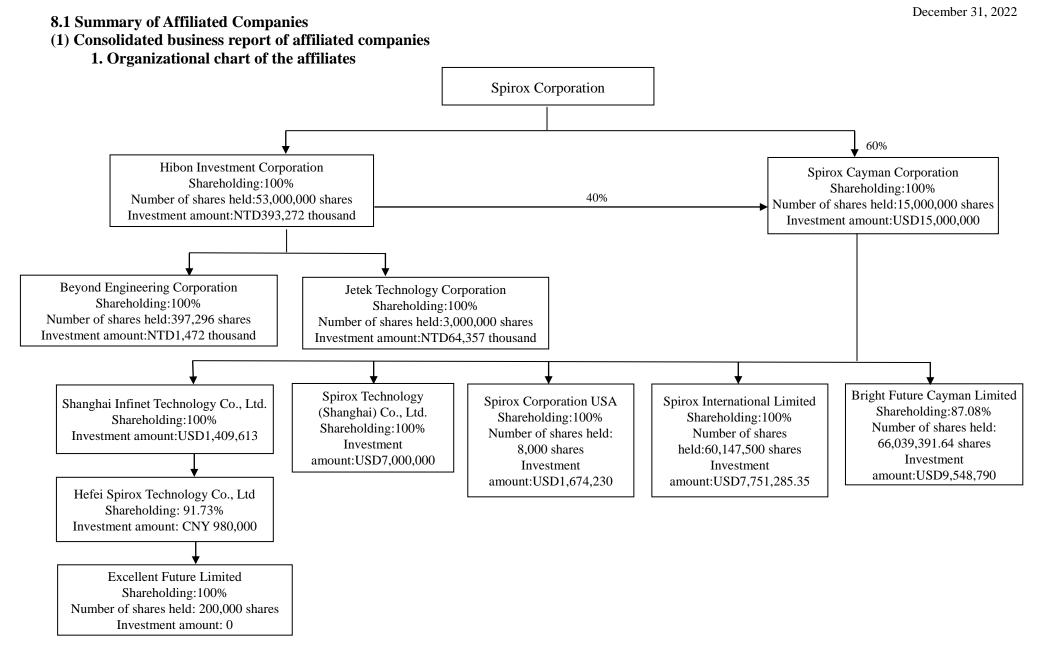
Civil compensation case between the Company and former employees, Mr. Huang and Mr. Chen :

This case involves Mr. Huang, the former Vice General Manager of the Company's Testing Department, and Mr. Chen, the former China sales director, unlawfully copying the Company's confidential information, which violates the confidentiality agreement and employment contract signed with the Company and constitutes a joint civil infringement, resulting in damages to the Company. The Company has filed a lawsuit through a law firm regarding this matter. The Intellectual Property and Commercial Court has rendered a final judgment in Min-Ying-Shang-Tzu case No. 5 of 2021, ordering Mr. Huang to compensate the Company with NTD 1.41 million and 5% annual interest calculated from July 28, 2018 until the settlement date. Mr. Chen has no compensation obligation, and both parties did not appeal the judgment. Mr. Huang has already made the payment in accordance with the aforementioned judgment in October 2022.

(13) Other important risks and the countermeasures of the Company : None.

7.7 Other Important Matters : None.

VIII. Special Disclosure



2. The name, incorporation date, address, paid-in capital, and main business items of each affiliate :

				December 31, 2022
Company name	Incorporation Date	Address	Paid-in capital (Note)	Main business or manufacturing items
Hibon Investment Corporation	February 2, 1996	Note 1	NTD 530,000,000	General investment
Beyond Engineering Corporation	March 28, 2011	Note 2	NTD 3,972,960	General instruments manufacturing and sales of electronic material
Jetek Technology Corporation	July 5, 2002	Note 3	NTD 30,000,000	Sales of semiconductor tester and provision of solutions
Shanghai Infinet Technology Co., Ltd.	July 22, 2004	Note 4	CNY 11,000,000	Computer tester and electronic component
Spirox Technology (Shanghai) Co., Ltd.	November 16, 2005	Note 5	USD 7,000,000	Development, design, manufacturing and sales of integrated circuit software
Hefei Spirox Technology Co., Ltd.	December 7, 2020	Note 6	CNY 1,068,376	Development, design and sales of integrated circuit
Spirox Cayman Corporation	June 7, 2000	Note 7	USD 15,000,000	General investment
Spirox Corporation USA	January 22, 1979	Note 8	USD 800	Agency of semiconductor equipment and warehousing logistics
Spirox International Limited	November 16, 2001	Note 9	USD 7,751,285 (HKD 60,147,500)	International trading
Bright Future Cayman Limited	January 23, 2019	Note 10	USD 11,000,000 (CNY 75,834,594.24)	General investment
Excellent Future Limited	March 11, 2021	Note11	0	General investment

Note : The average/ end-of-period exchange rate for converting USD to NTD and CNY to NTD respectively are 29.8489/30.71 and 4.4218 / 4.4080.

Note 1: 13F.-1, No. 93, Sec. 1, Shuiyuan St., Hsinchu City

Note 2: 11F.-1, No. 93, Sec. 1, Shuiyuan St., Hsinchu City

Note 3 : 5F.-3, No. 93, Sec. 1, Shuiyuan St., Hsinchu City

Note 4 : Block F, Room 203, Building No. 1, No. 3311, Tingfeng Highway., Xinyi Town, Jinshan Dist., Shanghai City, China

Note 5 : Room 3101A, Building No. 2, No. .1077, Zuchongzhi Rd., Zhangjiang Hi-Tech Park, Pudong Dist., Shanghai City, China

- Note 6 : Room 101, Area A, 1F, Building No. 5, Mingzhu Industrial Park, Chuangxin Revenue, Gaoxin Dist., Hefei City, Anhui Province, China
- Note7 : The Grand Pavilion Commercial Centre, Oleander Way, 802 West Bay Road, P.O.BOX. 32052 Grand Cayman, KY1-1208, Cayman Islands
- Note8: 46560 Fremont Blvd, suite 403 Fremont,CA 94538 USA
- Note9: Flat/RM 602 Chung Wai Comm Bldg 447-449 Lockhart Rd HK
- Note10 : The Grand Pavilion Commercial Centre, Oleander Way, 802 West Bay Road, P.O.BOX. 32052 Grand Cayman, KY1-1208, Cayman Islands
- Note11 : Vistra Corporate Services Centre, Suite 23, 1st Floor, Eden Plaza, Eden Island, Mahe, Republic of Seychelles

3. For companies presumed to have a relationship of control and subordination under Article **369-3 of Company Act.**, the following particulars shall be disclosed : None.

4. Description of business relationship

- (1) Industries covered by the business operation of overall affiliated companies: Please refer to the " The name, incorporation date, address, paid-in capital, and main business items of each affiliate " mentioned above.
- (2) Cooperation among the interrelated business of affiliated companies :

<u>The Company and Spirox International Ltd</u>: The Company mainly indirectly sales the semiconductor equipment and components to the clients in China through Spirox International Ltd.

<u>The Company and Spirox Technology (Shanghai) Co., Ltd.</u> : The Company mainly indirectly sales the semiconductor equipment and components and provide verification service to the clients in China through_Spirox Technology (Shanghai) Co., Ltd.

5. The name of the directors, supervisors, and general manager of each affiliate and the details of their shareholding or capital contribution in such affiliate :

December 31, 2022

Г	1	T		nber 31, 2022			
Company name Title			Shareholding				
		Name	Number of shares or capital contribution	Percentage of Shareholding or capital contribution			
	Chairman	Representative of Spirox : Peter Chin					
Hibon Investment	Director	Representative of Spirox : Jack Chen	52 000 000 shares	100.0/			
Corporation	Director	Representative of Spirox : Paul Yang	53,000,000 shares	100 %			
	Supervisor	Representative of Spirox : Pinion Cheng					
	Chairman	Representative of Hibon : Peter Chin					
Beyond Engineering	Director	Representative of Hibon : Jack Chen	207 206 shares	1000/			
Corporation	Director	Representative of Hibon : Paul Yang	397,296 shares	100%			
	Supervisor	Representative of Hibon : Pinion Cheng					
	Chairman	Representative of Hibon : Peter Chin					
Jetek Technology	Director	Representative of Hibon : Jack Chen	2 000 000 1	100%			
Corporation	Director	Representative of Hibon : Paul Yang	3,000,000 shares				
	Supervisor	Representative of Hibon : Pinion Cheng					
	Chairman	Representative of Spirox Cayman : Henry Kao					
	Director	Representative of Spirox Cayman : Peter Chin	CNY11,000,000	1000/			
Shanghai Infinet Technology Co., Ltd.	Director	Representative of Spirox Cayman : Paul Yang	(Note)	100%			
Technology Co., Ltd.	Supervisor	Representative of Spirox Cayman : Pinion Cheng					
President		Geroge Yang	_				
	Chairman	Representative of Spirox Cayman : Jack Chen					
	Director	Representative of Spirox Cayman : Henry Kao	USD7,000,000	1000/			
Spirox Technology (Shanghai) Co., Ltd.	Director	Representative of Spirox Cayman : Peter Chin	(Note)	100%			
(Shanghai) Co., Ltu.	Supervisor	Representative of Spirox Cayman : Pinion Cheng		<u> </u>			
	President	Geroge Yang	_				
	Chairman	Representative of Infinet : Peter Chin					
	Director	Representative of Infinet : Henry Kao		01 720/			
	Director	Representative of Infinet : Alex Huang	CNY980,000 (Note)	91.73%			
Hefei Spirox Technology Co., Ltd	Director	Representative of Infinet : Richard Lin					
Teennology Co., Ltu	Director	Representative of KAiA Capital : Hsiao-Ting Yu	_	_			
	Supervisor	Representative of Infinet : Neil Chen	CNY980,000 (Note)	91.73%			
	President	Richard Lin	_	_			
Spirox Cayman Corporation	Chairman	Representative of Spirox : Peter Chin	9,000,000 shares	60%			
Spirox Corporation USA	Chairman	Representative of Spirox Cayman : Jack Chen	8,000 shares	100%			
Spirox International	Director	Spriox Cayman	60,147,500 shares	100%			
Limited	Director	Peter Chin					
Bright Future Cayman Limited	Director	Representative of Spirox Cayman : Peter Chin	66,039,391 shares	87.08%			
Excellent Future Limited	Director	Representative of Hefei Spirox : Peter Chin	_	100%			

Note : Spirox Technology (Shanghai) Co., Ltd., Shanghai Infinet Technology Co., Ltd. and Hefei Spirox Technology Co., Ltd are all limited company without issuance of stock; therefore, the capital contribution is stated instead.

6. Operation results of affiliated companies :

								Unit :	thousand
Company name	Car	oital	Total assets	Total liabilities	Net value	Operating revenue	Operating income	Net income after tax	Earnings per share (NTD)
Hibon Investment Corporation	NTD	530,000	878,622	120	878,502	-	(430)	153,537	2.9
Beyond Engineering Corporation	NTD	3,973	8,215	9,627	(1,412)	22,954	(6,295)	(6,597)	(16.6)
Jetek Technology Corporation	NTD	30,000	75,651	44,434	31,217	77,039	(8,123)	4,563	1.5
Shanghai Infinet Technology	NTD	51,952	153,378	158	153,220	-	(473)	(25,837)	NA
Co., Ltd.	CNY	11,000	34,796	36	34,760	-	(107)	(5,843)	NA
Spirox Technology (Shanghai)	NTD	205,065	1,181,905	896,159	285,746	681,535	(108,724)	87,168	NA
Co., Ltd.	CNY	52,351	268,127	203,303	64,824	154,131	(24,588)	19,713	NA
Hefei Spirox Technology Co.,	NTD	4,648	120,773	4,503	116,270	-	(29,518)	(28,377)	NA
Ltd.	CNY	1,068	27,399	1,022	26,377	-	(6,766)	(6,418)	NA
Sainer Commun Communitien	NTD	460,650	1,131,259	17,494	1,113,765	-	(1,092)	333,436	22.2
Spirox Cayman Corporation	USD	15,000	36,837	570	36,267	-	(37)	11,171	0.7
	NTD	25	5,325	276	5,049	-	(672)	(666)	(83.2)
Spirox Corporation USA	USD	0.8	173	9	164	-	(23)	(22)	(2.8)
о· т	NTD	238,042	423,089	334,706	88,383	483,600	4,165	(5,409)	(0.1)
Spirox International Limited	USD	7,751	13,777	10,899	2,878	16,202	140	(181)	(0.0)
Bright Future Cayman Limited	NTD	337,810	369,751	3,745	366,006	-	(3,584)	316,741	7.5
	USD	11,000	12,040	122	11,918	-	(120)	10,611	0.3

Resource : 2022 audited financial reports

Note: The average/ end-of-period exchange rate of USD/NTD and CNTY/NTD respectively are 29.8489/30.71 and 4.4218/4.4080.

(2) Consolidated financial statements of affiliated companies

Pursuant to the "Regulations Governing Preparation of Consolidated Business Reports Covering Affiliated Enterprises, Consolidated Financial Statements Covering Affiliated Enterprises, and Reports on Affiliations", as the entities that must be included in preparing the consolidated financial statements covering affiliated enterprises are entirely the same as those that IFRS 10 requires to be included in preparing the consolidated financial report comprising the parent and its subsidiaries, and the required disclosures to be made in the consolidated financial statements covering affiliated enterprises are already made in the consolidated financial report comprising the parent and its subsidiaries; hence, the consolidated financial statements covering affiliated enterprises are already made in the consolidated financial report comprising the parent and its subsidiaries; hence, the consolidated financial statements covering affiliated enterprises need not be prepared. Please refer to page 99 for the Declaration of Consolidated Financial Statements of Affiliated.

8.2 Private Placement Securities in the Most Recent Year and Up to the Date of Publication of the Annual Report : None.

8.3 Subsidiaries' Holding or Disposal of the Company's Shares in the Most Recent Year and Up to the Date of Publication of the Annual Report

Currency : NTD

Name of subsidiaries	Paid-in capital	Source of funds	The Company's ownership	The date of the acquisition or disposal	Number of shares or amount	Number of shares or amount of disposal	Investment gains and losses	Shares as of the date of publication of the Annual Report	Set pledge	Endorsement amount of the Company	Loan amount of the Company
Hibon Investment Corporation	530,000 thousand	Own Funds	100%	Ι	_	_	_	355,030 shares 16,944 thousand	_	_	_

8.4 Other Necessary Supplement : None.

8.5 Any Matter Which Has a Significant Impact on Shareholders Equity or the Price for the Securities Referred to Article 36, Paragraph 3, Subparagraph 2 of Securities and Exchange Act : None.

SPIROX CORPORATION and Subsidiaries Consolidated Financial Statements for the Years Ended December 31, 2022 and 2021 and Independent Auditor's Report

For the convenience of readers, in independent auditors' report and the accompanying consolidated statements have been translated into English from the original Chinese version prepared and used in the Republic of China. If there is any conflict between the English version and the original Chinese version or and difference in the interpretation of the two versions, the Chinese-language independent auditors' report and consolidated financial statements shall prevail.

Declaration of Consolidated Financial Statements of Affiliated

The entities that are required to be included in the combined financial statements of Spirox Corporation as of and for the year ended December 31, 2022, under the Criteria Governing the Preparation of Affiliation Reports, Consolidated Business Reports and Consolidated Financial Statements of Affiliated Enterprises are the same as those included in the consolidated financial statements prepared in conformity with the International Financial Reporting Standard 10, "Consolidated Financial Statements." In addition, the information required to be disclosed in the combined financial statements is included in the consolidated financial statements. Consequently, Spirox Corporation and Subsidiaries do not prepare a separate set of combined financial statements.

Very truly yours,

Spirox Corporation

Chairman: Peter Chin

March 23, 2023

Independent Auditors' Report

The Board of Directors and Shareholders of Spirox Corporation

Opinion

We have audited the accompanying consolidated statements of Spirox Corporation and its subsidiaries, which comprise the consolidated balance sheets as of December 31, 2022 and 2021, and the consolidated statements of comprehensive income, changes in equity and cash flows for the years then ended, and the notes to the consolidated financial statements, including a summary of significant accounting policies.

In our opinion, based on our audits the reports of other independent accountants, the accompanying consolidated financial statements present fairly. In all material respects, the consolidated financial position of Spirox Corporation and its subsidiaries as of December 31, 2022 and 2021, and its consolidated financial performance and its consolidated cash flows for the years then ended in accordance with the Regulations Governing the Preparation of Financial Reports by Securities Issuers and the International Fiancial Reporting Standards(IFRS), International Accounting Standards(IAS), IFRIC Interpretations(IFRIC), and SIC Interpretations(SIC) endorsed and issues into effect by the Financial Supervisory Commission of the Republic of China.

Basis for Opinion

We conducted our audits in accordance with the Regulations Governing Auditing and Attestation of Financial Statements by Certified Public Accountants and auditing standards generally accepted in the Republic of China. Our responsibilities under those standards are further described in the Auditors' Responsibilities for the Audit of the consolidated financial statement section of our report. We are independent of Spirox Corporation and its subsidiaries in accordance with the Norm of Professional Ethics for Certified Public Accountant of the Republic of China, and we have fulfilled our other ethical responsibilities in accordance with these requirements. Based on our audits and the reports of other independent accountants, we believe that the audit evidence we have obtained is sufficient and appropriate to provide a basis for our opinion.

Key Audit Matters

Key audit matters are those materials that, in our professional judgment, were of most significance in our audit of the consolidated financial statements for the year ended December 31, 2022. These matters were addressed in the context of our audit of the consolidated financial statements as a whole, and in forming our opinion thereon, and we do not provide a separate opinion on these matters.

Key audit matter for Spirox Corporation and its subsidiaries's consolidated financial statements for the year ended December 31, 2022 are stated as follows:

Appropriateness of sales revenue recognition

Spirox Corporation and its subsidiaries' sales revenue mainly comes from the agency of sales of semiconductor equipment. We consider that whether the recognition time of sales revenue was fairly, is an area of high concern in the audit.

Please refer to Note 4(20) for accounting policy on revenue recognition.

We performed the following audit procedures:

- 1. Understand the related internal control system and procedures for sales transactions, and further evaluate the effectiveness of the design and implementation of internal control system regarding the sales transactions.
- 2. Ascertain whether the content and classification of the main operating revenue are appropriate, and confirm whether the operating revenue is recognized in accordance with regulations.
- 3. Test the consistency of operating revenue, accounts receivable and credit terms from major customers:
 - (1) Obtain or compile a comparative analysis table of major customers' operating revenue, accounts receivable and credit terms.
 - (2) Obtain and review credit information of the inspected company to its major customers.
 - (3) Whether the maturity for the collection of accounts receivable complies with the credit terms of the inspected company.
- 4. Test authenticity of major customers:
 - (1) Inspect the relevant industry background and other information of manufacturers and customers for the main agency brand to confirm the authenticity of customers.
 - (2) Sample and check the original orders, shipping lists or export declarations of relevant external customers to confirm the consistency of sales revenue recognition amount and time.
- 5. Test the consistency of transactions content with major customers:
 - (1) Whether the collection period of accounts receivable is abnormal.
 - (2) Find out whether the object of significant accounts receivable is consistent with the sales object.
 - (3) Inspect the top ten purchase objects, and check whether there are situations where the purchase and sale objects are the same.

Other Matters

Using the reports of other independent accountants

Among the subsidiary included in the consolidated financial statements of Spirox Corporation's subsidiaries, Jetek Technology Corp., was prepared according to a different framework for financial reporting that was not been audited by us but by other accountants. We conducted our audits of the above-mentioned financial statements that have been converted into adjustments made in accordance with the Regulations Governing the Preparation of Financial Reports by Securities Issuers and International Financial Reporting Standards ("IFRS"), International Accounting Standards ("IAS"), Interpretations of IFRS ("IFRIC"), and Interpretations of IAS ("SIC") endorsed by the Financial Supervisory Commission ("FSC") of the Republic of China ("ROC"). Therefore, our opinion on the consolidated financial statements referred to above, which relates to the amount and other financial disclosures of the aforementioned financial statements, were based on the audited reports of other auditors. As of December 31, 2022 and 2021, the total assets of the above subsidiary were NT\$75,651 thousand and NT\$90,289 thousand, accounting for 1.87% and 1.41% of the total consolidated assets, respectively. For the years ended December 31, 2022 and 2021, the net operating revenue were NT\$77,039 thousand and NT\$92,582 thousand, accounting for 4.02% and 3.50% of the consolidated net operating revenue, respectively.

<u>Others</u>

Spirox Corporation has prepared the parent company only financial statements for the 2022 and 2021, and the audit report with unqualified opinions and other matters issued by the accountant is on file for reference.

Responsibilities of Management and Those Charged with Governance for the Consolidated Financial Statements

Management is responsible for the preparation and fair presentation of the consolidated financial statements in accordance with the Regulations Governing the Preparation of Financial Reports by Securities Issuers and the IFRS, IAS, IFRIC, and SIC endorsed and issued into effect by the Financial Supervisory Commission of the Republic of China ,and for such internal control as management determines is necessary to enable the preparation of consolidated financial statements that are free from material misstatement, whether due to fraud or error.

In preparing the consolidated financial statements, management is responsible for assessing Spirox Corporation and its subsidiaries's ability to continue as a going concern, disclosing, as applicable, matters related to going concern and using the going concern basis of accounting unless management either intends to liquidate Spirox Corporation and its subsidiaries or to cease operations, or has no realistic alternative but to do so.

Those charged with governance (including members of the audit committee) are overseeing Spirox Corporation and its subsidiaries's financial reporting process.

Auditors' Responsibilities for the Audit of the Consolidated Financial Statements

Our objectives are to obtain reasonable assurance about whether the consolidated financial statements as a whole are free from material misstatement, whether due to fraud or error, and to issue an auditors' report that includes our opinion. Reasonable assurance is a high level of assurance, but is not a guarantee that an audit conducted in accordance with the auditing standards generally accepted in the Republic of China will always detect a material misstatement when it exists. Misstatements can arise from fraud or error and are considered material if, individually or in the aggregate, they could reasonably be expected to influence the economic decisions of users taken on the basis of these consolidated financial statements.

As part of an audit in accordance with the auditing standards generally accepted in the Republic of China, we exercise professional judgment and maintain professional skepticism throughout the audit. We also:

- 1. Identify and assess the risks of material misstatement of the consolidated financial statements, whether due to fraud or error, design and perform audit procedures responsive to those risks, and obtain audit evidence that is sufficient and appropriate to provide a basis for our opinion. The risk of not detecting a material misstatement resulting from fraud is higher than for one resulting from error, as fraud may involve collusion, forgery, intentional omissions, misrepresentations, or the override of internal control.
- 2. Obtain an understanding of internal control relevant to the audit to design audit procedures that are appropriate in the circumstances, but not for the purpose of expressing an opinion on the effectiveness of Spirox Corporation and its subsidiaries's internal control.
- 3. Evaluate the appropriateness of accounting policies used and the reasonableness of accounting estimates and related disclosures made by management.
- 4. Conclude on the appropriateness of management's use of the going concern basis of accounting and, based on the audit evidence obtained, whether a material uncertainty exists related to the events or conditions that may cast significant doubt on Spirox Corporation and its subsidiaries's ability to continue as a going concern. If we conclude that a material uncertainty exists, we are required to draw attention in our auditors' report to the related disclosures in the consolidated financial statements or, if such disclosures are inadequate, to modify our opinion. Our conclusions are based on the audit evidence obtained up to the date of

our auditors' report. However, future events or conditions may cause Spirox Corporation and its subsidiaries to cease to continue as a going concern.

- 5. Evaluate the overall presentation, structure and content of the consolidated financial statements, including the disclosures, and whether the consolidated financial statements represent the underlying transactions and events in a manner that achieves fair presentation.
- 6. Obtain sufficient appropriate audit evidence regarding the financial information of the entities or business activities within Spirox Corporation and its subsidiaries to express an opinion on the consolidated financial statements. We are responsible for the direction, supervision and performance of the group audit. We remain solely responsible for our audit opinion.

We communicate with those charged with governance regarding, among other matters, the planned scope and timing of the audit and significant audit findings, including any significant deficiencies in internal control that we identify during the audit.

We also provide those charged with governance with a statement that we have complied with relevant ethical requirements regarding independence and to communicate with them all relationships and other matters that may reasonably be thought to bear our independence, and where applicable related safeguards.

From the matters communicated with those charged with governance, we determine those matters that were of significance in the audit of the consolidated financial statements for the year ended December 31, 2022 and are therefore the key audit matters. We describe these matters in our auditors' report unless law or regulation precludes public disclosure about the matter or when, in extremely rare circumstances, we determine that a matter should not be communicated in our report because the adverse consequences of doing so would reasonable be expected to outweigh the public interest benefits of such communication.

The engagement partners on the audit resulting in this independent auditors' report are Kuan Chao Lin and Ming Yu Wen.

PKF Taiwan Republic of China March 23, 2023

The accompanying consolidated financial statements are intended only to present the financial position, financial performance and cash flows in accordance with accounting principles and practices generally accepted in the Republic of China and not those of any other jurisdictions. The standards, procedures and practices to audit such financial statements are those generally applied in the Republic of China. For the convenience of readers, in independent auditors' report and the accompanying consolidated statements have been translated into English from the original Chinese version prepared and used in the Republic of China. If there is any conflict between the English version and the original Chinese version or and difference in the interpretation of the two versions, the Chinese-language independent auditors' report and consolidated financial statements shall prevail. As the consolidated financial statements are the responsibility of the management, PKF Taiwan cannot accept any liability for the use of, or reliance on, the English translation or for any errors or misunderstandings that may derive form the translation.

SPIROX CORPORATION AND SUBSIDIARIES CONSOLIDATED BALANCE SHEETS December 31, 2022 and 2021

(Expressed in Thousands of New Taiwan Dollars)

		December 31, 2022			December 31, 2021		
ASSETS	Note		Amount	%		Amount	%
CURRENT ASSETS	4						
Cash and cash equivalents	6	\$	1,102,803	27	\$	952,936	15
Financial assets at fair value through profit or loss, current	7, 28		646,696	16		82,005	1
Financial assets measured at amortized cost, current	9,28,30		123,684	3		294,096	5
Notes receivable, net	10, 28		132	-		1,674	-
Accounts receivable, net	10, 28		506,066	13		871,143	14
Other receivables	11		666,665	16		8,468	-
Current tax assets	22		768	-		8,041	-
Inventories, net	12		171,545	4		172,473	3
Prepayments			101,494	3		152,189	2
Disposal groups held for sale	13, 35		-	-		1,910,158	30
Other current assets			11,774	-		19,825	-
Total current assets			3,331,627	82		4,473,008	70
NON-CURRENT ASSETS	4		-,			.,,	
Financial assets at fair value through profit or loss, non-current	7, 28		688	_		379,882	6
Financial assets at fair value through other comprehensive				1			
income, non-current	8, 28		50,825	1		39,633	1
Property, plant and equipment	14, 30		607,667	15		1,372,814	21
Right-of-use assets	15		15,087	-		52,203	1
Intangible assets	16		22,001	1		36,819	1
Deferred tax assets	22		11,996	-		24,086	-
Other non-current assets	30		8,247	1		28,225	
Total non-current assets			716,511	18		1,933,662	30
Total assets		\$	4,048,138	100	\$	6,406,670	100
LIABILITIES AND EQUITY							
CURRENT LIABILITIES	4						
Short-term borrowings	17, 28, 29, 30	\$	117,152	3	\$	489,136	8
Financial liabilities at fair value through profit or loss, current	7, 28		-	-		353	-
Contract liabilities	20		94,669	2		83,259	1
Accounts payable			393,425	10		542,943	8
Other payables	28		92,164	2		187,154	3
Current tax liabilities	22		3,137	_		1,549	-
Liabilities directly associated with disposal groups held for sale	13, 35		-	_		1,640,752	26
Lease liabilities, current	15, 55		9,315	_		24,820	- 20
Current portion of long-term borrowings	17, 28, 29, 30		112,847	3		129,925	2
Other current liabilities	17, 20, 29, 50		4,172	5		61,760	1
Total current liabilities			826,881	20		3,161,651	49
	4		820,881			5,101,051	49
NON-CURRENT LIABILITIES	4		220 701	6		162.042	-
Long-term borrowings	17, 28, 29, 30		228,781	6		463,043	7
Deferred tax liabilities	22		142,655	4		99,497	2
Lease liabilities-non-current	15		6,487	-		27,503	-
Net defined benefit liabilities, non-current	18		4,304	-		12,202	-
Guarantee deposits	28		1,806			1,896	
Total non-current liabilities			384,033	10		604,141	9
Total liabilities			1,210,914	30		3,765,792	58
EQUITY ATTRIBUTABLE TO OWNERS OF THE PARENT	4, 19, 24						
Share capital							
Ordinary shares			1,187,419	29		1,187,419	19
Capital surplus			618,213	15		466,828	7
Retained earnings							
Legal reserve			683,421	17		683,421	11
Special reserve			235,388	6		370,564	6
Unappropriated earnings			416,282	11		45,384	1
Other equity			(211,866)	(5)		(245,864)	(4)
Equity directly associated with disposal groups held for sale			(-		7,291	-
Treasury shares			(148,537)	(4)		(196,919)	(3)
			2,780,320	<u>– (4)</u> 69			$\frac{(3)}{37}$
Equity attributable to owners of the parent						2,318,124	
Non-controlling interests			56,904	1		322,754	5
Total equity			2,837,224	70		2,640,878	42
Total liabilities and equity		\$	4,048,138	100	\$	6,406,670	100

The accompanying notes are an integral part of the consolidated financial statements.

Chairman: Peter Chin

SPIROX CORPORATION AND SUBSIDIARIES CONSOLIDATED STATEMENTS OF COMPREHENSIVE INCOME For the years ended December 31, 2022 and 2021

(Expressed in Thousands of New Taiwan Dollars, Except for Earnings Per Share)

			2022			2021	
Item	Note		Amount	%		Amount	%
Operating revenue, net	4,20	\$	1,914,645	100	\$	2,646,239	100
Operating costs	12		1,742,915	91		2,341,765	88
Gross profit			171,730	9		304,474	12
Operating expenses	21						
Selling expenses			341,413	18		358,410	14
Administrative expenses			192,447	10		176,189	7
Research expenses			58,715	3		126,652	4
Expected credit impairment gains	10		(2,822)	-		(137)	-
Total operating expenses			589,753	31		661,114	25
Other operating income and expenses, net	21		1,777	-		2,900	-
Operating loss			(416,246)	(22)		(353,740)	(13)
1 0							(-)
Non-operating income and expenses							
Interest income	21, 28		18,460	1		5,737	-
Other income	21, 28		45,165	2		36,807	1
Other gains or losses	21		700,090	37		(7,738)	-
Financial costs	21, 28		(25,796)	(1)		(30,602)	(1)
Expected credit impairment losses	11		(4,574)	-		-	-
Total non-operating income and expenses			733,345	39		4,204	-
Profit (loss) before income tax			317,099	17		(349,536)	(13)
Income tax expense	4, 22		(53,555)	(3)		(9,443)	-
Profit (loss) from continuing operations			263,544	14		(358,979)	(13)
Loss from discontinued operations	4,13		(6,829)	(1)		(5,684)	-
Net profit (loss) for the year			256,715	13		(364,663)	(13)
Other comprehensive income (loss) Items that will not be reclassified subsequently to profit or loss Remeasurement of defined benefit plan Unrealized gains (losses) on investments in equity instruments			4,756	-		4,561	-
at fair value through other comprehensive income			(6,299)	-		25,686	1
Income tax related to items that will not be reclassified	22		(952)	-		(912)	-
Total items that will not be reclassified to profit or loss			(2,495)	-		29,335	1
Items that may be reclassified subsequently to profit or loss			()				
Exchange differences on translating the financial statements of							
foreign operations	4, 19		45,640	2		(17,385)	(1)
Income tax related to items that may be reclassified	22		(5,873)	-		3,128	-
Total items that may be reclassified subsequently to profit or loss			39,767	2		(14,257)	(1)
Total other comprehensive income			37,272	2		15,078	
Total comprehensive income for the year		\$	293,987	15	\$	(349,585)	(13)
Net profit (loss) attributable to:							
Owners of the Parent		\$	240,156		\$	(357,474)	
Non-controlling interests			16,559			(7,189)	
5		\$	256,715		\$	(364,663)	
Total comprehensive income attributable to:							
Owners of the Parent		\$	268,647		\$	(340,655)	
Non-controlling interests		Ψ	25,340		Ψ	(8,930)	
Non-controlling interests		\$	293,987		\$	(349,585)	
Famings (loss) per share	4 22						
Earnings (loss) per share	4, 23						
From continuing and discontinued operations		¢	2.14		¢	(2 70)	
Basic		\$	2.14		<u>\$</u>	(3.70)	
Diluted		\$	2.13		\$	(3.70)	
From continuing operations		¢	0.17		¢	(2.51)	
Basic		<u>\$</u> \$	2.17		<u>\$</u> \$	(3.71)	
Diluted		Э	2.10		\$	(3.71)	

The accompanying notes are an integral part of the consolidated financial statements. (With PKF Taiwan auditors' report dated March 23, 2023)

Chairman: Peter Chin

President: Paul Yang

Chief Accounting Officer: Jasmine Ku

SPIROX CORPORATION AND SUBSIDIARIES CONSOLIDATED STATEMENTS OF CHANGES IN EQUITY For the years ended December 31, 2022 and 2021 (Expressed in Thousands of New Taiwan Dollars)

	Equity attributable to owners of the parent												
				Retained earnings				Other equity					
Item	Ordinary shares	Capital surplus	Legal reserve	Special reserve	Unappropriated earnings	Equity directly associated with disposal groups held for sale	Exchange differences on translating the financial statements of foreign operations	Unrealized gains (losses) on financial assets measured at fair value through other comprehensive income	Others	Treasury shares	Equity attributable to owners of the parent	Non-controlling interests	Total equity
Balance, January 1, 2021	\$ 1,024,419	\$ 238,477	\$ 683,421	\$ 378,009	\$ 514,639	\$ -	\$ (56,189)	\$ (308,915)	\$ (9,514)	\$ (203,341)	\$ 2,261,006	\$ 99,561	\$ 2,360,567
Appropriation of earnings:													
Reversal of special reserve	-	-	-	(7,445)	7,445	-	-	-	-	-	-	-	-
Cash dividends from capital surplus-NT\$0.2 per share	-	(19,123)	-	-	-	-	-	-	-	-	(19,123)	-	(19,123)
Net loss for the year ended December 31, 2021	-	-	-	-	(357,474)	-	-	-	-	-	(357,474)	(7,189)	(364,663)
Other comprehensive income (loss) for year ended December 31, 2021, net of income tax					3,649		(12,516)	25,686			16,819	(1,741)	15,078
Total comprehensive income (loss) for the year ended December 31, 2021					(353,825)		(12,516)	25,686			(340,655)	(8,930)	(349,585)
Issue of shares	163,000	228,200	-	-	-	-	-	-	-	-	391,200	-	391,200
Share-based payment transactions	-	11,401	-	-	-	-	-	-	-	-	11,401	-	11,401
Treasury shares transferred to employees	-	57	-	-	-	-	-	-	-	6,422	6,479	-	6,479
Adjustments due to dividends that subsidiaries received from parent company	-	71	-	-	-	-	-	-	-	-	71	-	71
Changes in ownership interests in subsidiaries	-	7,745	-	-	-	-	-	-	-	-	7,745	(7,745)	-
Changes in non-controlling interests	-	-	-	-	-	-	-	-	-	-	-	239,868	239,868
Disposals of investments in equity instruments at fair value through other comprehensive													
income	-	-	-	-	(122,875)	-	-	122,875	-	-	-	-	-
Equity directly associated with disposal groups held for sale						7,291	(7,291)						
Balance, December 31, 2021	1,187,419	466,828	683,421	370,564	45,384	7,291	(75,996)	(160,354)	(9,514)	(196,919)	2,318,124	322,754	2,640,878
Appropriation of earnings:													
Reversal of special reserve	-	-	-	(135,176)	135,176	-	-	-	-	-	-	-	-
Cash dividends from capital surplus-NT\$0.19992 per share	-	(22,413)	-	-	-	-	-	-	-	-	(22,413)	-	(22,413)
Net profit for the year ended December 31, 2022	-	-	-	-	240,156	-	-	-	-	-	240,156	16,559	256,715
Other comprehensive income (loss) for year ended December 31, 2022, net of income tax					3,814	334	30,642	(6,299)			28,491	8,781	37,272
Total comprehensive income (loss) for the year ended December 31, 2022					243,970	334	30,642	(6,299)			268,647	25,340	293,987
Share-based payment transactions	-	6,933	-	-	-	-	-	-	-	-	6,933	251	7,184
Treasury shares transferred to employees	-	(1,979)	-	-	(8,248)	-	-	-	-	48,382	38,155	-	38,155
Adjustments due to dividends that subsidiaries received from parent company	-	71	-	-	-	-	-	-	-	-	71	-	71
Derecognition of subsidiaries (Note 25)	-	(239,539)	-	-	-	(7,625)	141	-	9,514	-	(237,509)	(173,796)	(411,305)
Derecognition of disposal groups held for sale-Associates (Note 13)	-	(7,736)	-	-	-	-	-	-	-	-	(7,736)	-	(7,736)
Changes in ownership interests in subsidiaries	-	416,048	-	-	-	-	-	-	-	-	416,048	(416,048)	-
Changes in non-controlling interests												298,403	298,403
Balance, December 31, 2022	\$ 1,187,419	\$ 618,213	\$ 683,421	\$ 235,388	\$ 416,282	<u>\$ -</u>	\$ (45,213)	\$ (166,653)	<u>\$ -</u>	\$ (148,537)	\$ 2,780,320	\$ 56,904	\$ 2,837,224

The accompanying notes are an integral part of the consolidated financial statements.

(With PKF Taiwan auditors' report dated March 23, 2023)

Chairman: Peter Chin President: Paul Yang Chief Accounting Officer: Jasmine Ku

SPIROX CORPORATION AND SUBSIDIARIES

CONSOLIDATED STATEMENTS OF CASH FLOWS

For the years ended December 31, 2022 and 2021

(Expressed in Thousands of New Taiwan Dollars)

		2022	 2021
Cash flows from operating activities:			
Net profit (loss) before income tax			
Profit (loss) from continuing operations before tax	\$	317,099	\$ (349,536)
Profit (loss) from discontinued operations before tax		(6,829)	 (4,153)
Net profit (loss) before income tax		310,270	(353,689)
Adjustments for :			
Depreciation		205,304	193,031
Amortization		7,938	6,223
Expected credit impairment losses (gains)		1,752	(137)
Gains on financial financial assets at fair value through profit or loss, net		(234,266)	(800)
Financial costs		29,027	90,642
Interest income		(18,460)	(6,248)
Dividend income		(1,103)	(1,137)
Provision for inventory market price decline and lobsolete and slow-moving			
inventories		49,691	11,341
Share-based payment		7,184	11,401
Gains on derecognition of subsidiaries and disposal groups held for sale, net		(472,109)	-
Gains on disposal of property, plant and equipment, net		(2,046)	(2,891)
Property, plant and equipment transferred to expenses		99	(=,0,1)
Gains on disposals of investments		-	(8,402)
Impairment loss		10,858	(0,102)
Losses (gains) on foreign exchange, net		62,674	(20,364)
Losses (gains) on lease modification		269	(20,504)
Changes in operating assets and liabilities		209	(9)
Decrease in notes receivable		1,343	5,459
Decrease in accounts receivable			133,205
(Increase) decrease other receivables		58,478 468	
			(148,794)
Increase in inventories		(69,478)	(78,003)
(Increase) decrease in prepayments		89,507	(8,287)
(Increase) decrease in other current assets		7,968	(19,805)
Decrease in other operating assets		687	148
Increase in contract liabilities		10,546	95,081
Increase in notes and accounts payable		88,349	52,249
Increase (decrease) in other payables		153,401	(37,473)
Increase (decrease) in other current liabilities		(9,604)	33,241
Decrease in net defined benefit liabilities		(450)	 (5,232)
Cash generated from (used in) operations		288,297	(59,250)
Interest received		14,094	17,565
Dividends received		1,103	1,137
Interest paid		(54,021)	(67,808)
Income tax refund (paid)		3,701	(9,004)
Net cash generated from (used in) operating activities		253,174	 (117,360)
Cash flows from investing activities:			 · · · · · · · · · · · · · · · · · · ·
Acquisitions of financial assets at fair value through other comprehensive income		(14,957)	-
Proceeds from disposal of financial assets at fair value through other comprehensive income	e	-	104,789
(Increase) decrease in financial assets at amortized cost		169,705	(88,357)
Acquisitions of financial assets at fair value through profit or loss			(540)
Proceeds from disposal of financial assets at fair value through profit or loss		63,502	47,070
Net cash outflow from derecognition of subsidiaries		(178,926)	
Acquisitions of property, plant and equipment		(144,428)	(223,936)
Proceeds from disposal of property, plant and equipment		12,873	(223,930) 44,920
Increase in refundable deposits		12,073	
Increase in other receivables		(146,065)	(1,706)
			- (0.204)
Acquisitions of intangible assets		(6,918)	(9,204)
Proceeds from disposal of investments contingent consideration		- (245.214)	 8,402
Net cash used in investing activities		(245,214)	 (118,562)

(To be continued)

	2022	2021
(Continued)		
Cash flow from financing activities:		
Decrease in short-term borrowing	(168,864)	(572,780)
Proceeds from long-term borrowings	106,120	365,239
Repayment of long-term borrowings	(165,366)	(121,501)
Increase in borrowings from related parties	-	140,145
Decrease in borrowings from related parties	-	(43,402)
Increase (decrease) in guarantee deposits	(90)	55
Cash payment for the principal portion of the lease liabilities	(23,689)	(28,582)
Cash dividends	(22,342)	(19,052)
Proceeds from issuing shares	-	391,200
Proceeds from treasury shares transferred to employees	38,155	6,479
Changes in non-controlling interests	298,403	239,868
Increase in long-term notes payable	1,239	-
Net cash generated from financing activities	63,566	357,669
Effect of foreign exchange rate changes	(11,214)	4,886
Net increase in cash and cash equivalents	60,312	126,633
Cash and cash equivalents at the beginning of the year	1,042,491	915,858
Cash and cash equivalents at the end of the year	<u>\$ 1,102,803</u> <u>\$</u>	1,042,491
		2021
Cash and assh aquivalants reported in the statement of financial resition	5	952,936
Cash and cash equivalents reported in the statement of financial position Cash and cash equivalents included in disposal groups held for sale	\$	
Cash and cash equivalents included in disposal groups held for sale Cash and cash equivalents at the end of the year	\$	89,555
1	<u> </u>	-,,-,-,

> The accompanying notes are an integral part of the consolidated financial statements. (With PKF Taiwan auditors' report dated March 23, 2023)

Chairman: Peter Chin

President: Paul Yang

Chief Accounting Officer: Jasmine Ku

SPIROX CORPORATION AND SUBSIDIARIES NOTES TO CONSOLIDATED FINANCIAL STATEMENTS For the Years Ended December 31, 2022 and 2021 (Amounts in Thousands of New Taiwan Dollars, Unless Specified Otherwise)

1. General Information

Spirox Corporation (the "Company") was established in December 11, 1987. The Company's main business includes the design and sales of computer parts, computer inspection machines, electronic components, computer disk drivers and power supplies, sales and repair of microcomputers and their peripheral devices, computer software designs, and the importing and exporting trade business for the aforesaid products, as well as agency, quotation, bidding and distribution business of the related products of domestic and foreign manufactures.

On December 12, 2002, the Company's shares were listed and traded on the Taiwan Stock Exchange.

On April 29, 2003, the Company was resolved by the Board of Directors to merge with Spirox Systems Corporation by an absorption merger. On September 29, 2003 as the base date for the merger and capital increase was approved by the resolution of the Board of Directors on April 29, 2003. Spirox Corporation would be the surviving company while Spirox Systems Corporation would be dissolved in the merger. The name of the surviving company after the merger is still Spirox Corporation.

The Company was approved by the resolution of the Board of Directors on May 10, 2017 to divide and transfer the relevant business of design and integration service department to VESP Technology Corporation, which was newly established and 100% owned by the Company. VESP Technology Corporation issued new shares to the Company as consideration, and September 1, 2017 was the base date for the division. In addition, due to the reorganization and signing of an equity transfer agreement in 2022, the Group's shareholding of VESP Technology Corporation had been transferred. Please refer to Note 4 for details.

This consolidated financial statements are denominated in New Tainwan dollar, the functional currency of the Company.

Spirox Corporation and its subsidiaries are hereinafter collectively referred to as the Company.

2. The Authorization of Financial Statements

The accompanying consolidated financial statements were approved and authorized for issue by the Board of Directors on March 23, 2023.

- 3. Application of New and Revised International Financial Reporting Standards
 - a. Initial application of amendments to the International Financial Reporting Standards (IFRS), International Accounting Standards (IAS), IFRIC Interpretations (IFRIC), and

SIC Interpretations (SIC), (collectively, the "IFRSs") endorsed and issued into effect by the Financial Supervisory Commission (FSC).

New standards, interpretations and amendments endorsed by FSC effective since 2022 are as follows :

New, Revised or Amended Standards and Interpretations	Effective Date Issued by IASB
Amendments to IFRS 3 "Reference to the Conceptual	January 1, 2022
Framework"	
Amendments to IAS 16 "Property, Plant and Equipment -	January 1, 2022
Proceeds before Intended Use"	
Amendments to IAS 37 "Onerous Contracts-Cost of	January 1, 2022
Fulfilling a Contract"	
Annual Improvements to IFRS Standards 2018-2020 Cycle	January 1, 2022

b. Amendments to the IFRSs issued by International Accounting Standards Board (IASB) and endorsed by the FSC with effective date starting 2023

New standards, interpretations and amendments endorsed by FSC effective since 2023 are as follows :

New, Revised or Amended Standards and Interpretations	Effective Date
New, Revised of Amended Standards and Interpretations	Issued by IASB
Amendments to IAS 1 "Disclosure of Accounting Policies"	January 1, 2023
Amendments to IAS 8 "Definition of Accounting Estimates"	January 1, 2023
Amendments to IAS 12 "Deferred Tax related to Assets and	January 1, 2023
Liabilities arising from a Single Transaction"	

c. The IFRSs issued by IASB but not yet endorsed and issued into effect by the FSC

New, Revised or Amended Standards and Interpretations	Effective Date
	Issued by IASB
Amendments to IFRS 10 and IAS 28 "Sale or Contribution	To be determined by
of Assets between an Investor and its Associate or Joint	IASB
Venture"	
Amendments to IFRS 16 "Lease Liability in a Sale and	January 1, 2024
Leaseback"	
IFRS 17 "Insurance Contracts" and Amendments to IFRS 17	January 1, 2023
"Insurance Contracts" replace IFRS 4 "Insurance Contracts"	
Amendments to IAS 1 "Classification of Liabilities as	January 1, 2024
Current or Noncurrent"	
Amendments to IAS 1 "Noncurrent Liabilities with	January 1, 2024
Covenants"	

As of the date the accompanying consolidated financial statements were authorized for issue, the consolidated company contines in evaluating the impact on its financial position and financial performance as a result of the initial adoption of the aforementioned standards or interpretations. The related impact will be used disclosed when the consolidated company completes the evaluation.

4. Summary of Significant Accounting Policies

The summary of the significant accounting policies adopted by the consolidated financial statements is described as follows:

a. Statement of compliance

The accompanying consolidated financial statements have been prepared in conformity with the Regulations Governing the Preparation of Financial Reports by Securities Issuers and the International Financial Reporting Standards (IFRS), International Accounting Standards (IAS), IFRIC Interpretations (IFRIC), and SIC Interpretations (SIC) endorsed and issued into effect by the Financial Supervisory Commission of the Republic of Chnia.

b. Basis for preparation

The consolidated financial statements have been prepared on the historical cost basis except for financial instruments which are measured at fair value, contingent consideration of business combination and net defined benefit liabilities which are measured at the present value of the defined benefit obligation less the fair value of plan assets. For assets, the historical cost usually refers to the fair value of the consideration paid to acquire the asset; for liabilities, it usually refers to the amount received to undertake the obligation or the amount expected to be paid to settle the debt.

The fair value measurements, which are grouped into Levels 1 to 3 based on the degree to which the fair value measurement inputs are observable and based on the significance of the inputs to the fair value measurement in its entirety, are described as follows:

- 1) Level 1 inputs are quoted prices (unadjusted) in active markets for identical assets or liabilities;
- 2) Level 2 inputs are inputs other than quoted prices included within Level 1 that are observable for assets or liabilities, either directly (i.e., as prices) or indirectly (i.e., derived from prices); and
- 3) Level 3 inputs are unobservable inputs for assets or liabilities.
- c. <u>Basis of consolidation</u>
 - 1) Principle for preparation of consolidated financial statements

Control is achieved when the Company is exposed to variable remuneration from the participation of the invests or has rights to such variable remuneration, and has ability to influence such remuneration through its power over the investee. In particular, the Company only controls the investor only when the Company has the following 3 control elements:

- (i) The power over the investee (that is, the existing right that gives him the current ability to lead relevant activities)
- (ii) Risks or rights, from variable remuneration for the participation of the investee, and
- (iii) The ability to use its power over the invested to affect the amount of investee remuneration

When the Company directly or indirectly holds less than a majority of the voting rights or similar rights of the investor, the Company considers all relevant facts and circumstances to assess whether it has power over the investee, including:

- (i) Contract agreement with other voting rights holders of the investee
- (ii) Rights arising from other contractual agreements
- (iii) Voting rights and potential voting rights

When the facts and circumstances show that one or more of the 3 control elements has changed, the Company will reassess whether it still controls the investee.

The consolidated financial statements includes the financial statements of the Company and the entities (subsidiaries) controlled by the Company. The financial statements of the subsidiaries shall be included in the consolidated financial report from the date when they obtain control, and until the date when they no longer have control.

The financial statements of the subsidiaries have been appropriately adjusted in material respects to make their accounting policies consistent with the accounting policies used by the Company.

The major transactions, balances, income, and expenses and losses between the various entities of the consolidated company have been completely eliminated at the time of consolidated.

- If the consolidated company loses control of a subsidiary, then
- (i) Derecognise the assets (including goodwill) and liabilities of subsidiaries
- (ii) Derecognise the book amount of any non-controlling interests
- (iii) Recognise the fair value of the consideration reveived, if any
- (iv) Recognise any investment retained in the former subsidiary at its fair value
- (v) Recognise any profit or loss as current profit and loss
- (vi) Reclassification of the parent company previously recognized in other comprehensive profit and loss items as current profit and loss.

2)	The subsidiaries included in the consolidated financial statements	
	The consolidated entities are listed as follows:	
	Dercen	tage of ownership

			Percentage of	of ownership	
		Main business and	December	December	
Name of investor	Name of subsidiary	products	31, 2022	31, 2021	Remark
Spirox Corporation	HIBON INVESTMENT CORPORATION	General investment	100%	100%	
	VESP Technology Corporation	IC verification service	-	100%	Note 4
	Spirox Cayman Corporation	General investment	60%	62.94%	Note 1
HIBON INVESTMENT CORPORATION	BEYOND ENGINEERING CORP.	Electronic material retailing	100%	100%	
	Spirox Cayman Corporation	General investment	40%	37.06%	Note 1
	Jetek Technology Corp.	Semiconductor test equipment sales and solution provision	100%	100%	
Spirox Cayman Corporation	Spirox Corporation USA	Warehousing logistics service	100%	100%	
	Spirox International Limited	International trade	100%	100%	
	Spirox Technology (Shanghai) Co., Ltd.	Development, design, production and sales of IC software	100%	100%	
	Maximo (Shanghai) Trading Co.	Fast moving consumer goods agency and distribution	-	44.79%	Note 2
	Bright Future Cayman Limited	General investment	87.08%	100%	Note 3
	Shanghai Infinet Technology Co., Ltd.	Computer inspection machine, electronic components	100%	100%	
Shanghai Infinet Technology Co., Ltd.	Hefei Spirox Technology Co., Ltd.	Development, design and sales of IC software	91.73%	98%	Note 5
Hefei Spirox Technology Co., Ltd.	Excellent Future Limited	General investment	100%	-	Note 6
Bright Future Cayman Limited	VESP Technology Co., Ltd.	IC verification service	-	100%	Note 7
VESP Technology Co., Ltd.	Global Future Investment Limited	General investment	-	100%	Note 7
Global Future Investment Limited	VESP Technology Corporation	IC verification service	-	-	Note 4.7

- Note 1: Spirox Cayman Corporation conducted a non-proportional cash capital reduction on March 15, 2021, resulting in an increase in the Company's shareholding ratio to 62.94%. In addition, a non-proportional cash capital reduction was carried out on March 1, 2022, which reduced the Company's shareholding ratio to 60%. Since the Company and its subsidiary, HIBON INVESTMENT CORPORATION, merged to hold 100% of the shares of Spirox Cayman Corporation, the Company managed according to organizational restructuring.
- Note 2: Spirox Cayman Corporation participated in the cash capital increase of Maximo (Shanghai) Trading Co. on April 1, 2019 as the base date. In addition, on behalf of Spirox Cayman Corporation on June 28, 2021, the Board of Directors of the Company decided to propose to dispose of the entire shareholding of Maximo (Shanghai) Trading Co., a subsidiary holding 51.02% of the shares. Maximo (Shanghai) Trading Co. handled a cash capital increase on December 7, 2021 as the base date, and Spirox Cayman Corporation did not participate, resulting in a decrease of its shareholding ratio from 51.02% to 44.79%. On December 10, 2021, an equity transfer agreement was signed, and the sale was carried out in batches. The shareholding ratio dropped from 44.79% to 26.46%, and the amendment registration was completed on January 19, 2022. This sale of shares resulted in the loss of control over the subsidiary, so since the date of loss of control, the financial statements of the subsidiary was not included in the consolidated financial report. The financial statements on January 19, 2022 has not been reviewed by an accountant. In addition, the remaining 26.46% of the shares held by Spirox Cayman Corporation were sold to Bold Lion Limited on December 1, 2022, and the amendment registration was completed on December 6, 2022. Since December 6, 2022, it was not an affiliate of the Company.
- Note 3: Bright Future Cayman Limited completed the amendment registration of employee stock subscriptions on June 1, 2022, causing the shareholding ratio of Spirox Cayman Corporation to drop from 100% to 80.77%. In addition, Bright Future Cayman Limited handled a non-proportional capital increase in cash on June 14, 2022, as Spirox Cayman Corporation did not participate the increase in proportion, resulting in an increase of its shareholding ratio from 80.77% to 86.82%. On October 1, 2022, it bought back shares held by employees, resulting in an increase of its shareholding ratio from 86.82% to 87.08%.
- Note 4: On May 12, 2020, the Board of Directors of the Company resolved to transfer the shares of VESP Technology Corporation held by the Company to Global Future Investment Limited at \$10.98 per share in order to expand verification analysis business model and specialization of work. The total transaction amount was about \$220 million. On March 17, 2022, Global Future Investment Limited acquired 100% of VESP Technology Corporation at a transfer price of approximate USD 7,738 thousand, and the amendment registration was completed on March 31, 2022.
- Note 5: Considering the development prospects of the semiconductor industry and the growth of future demand, the Company newly established Hefei Spirox Technology Co., Ltd. ("Hefei Spirox") on December 7, 2020. Shanghai Infinet Technology Co., Ltd. transferred part of Hefei Spirox's shares on December 16, 2021, and its shareholding ratio dropped from 100% to 98%. In addition, Shanghai Infinet Technology Co., Ltd. and KAiA Capital Fund IL.P. ("KAiA") signed a shareholder agreement and a capital increase agreement on Hefei Spirox in September 2021. According to the agreement, KAiA completed the subscription of RMB 32,000 thousand on January 25, 2022 for the newly added registered capital of RMB 68,376 in Hefei Spirox, and obtained 6.4% of the equity of Hefei Spirox after the capital increase. Shanghai Infinet Technology Co., Ltd.'s shareholding ratio dropped from 98% to 91.73%.
- Note 6: Considering the development prospects of the semiconductor industry and the growth of future demand, the Company newly established Excellent Future Limited on March 11, 2022.
- Note 7: VESP Technology Co., Ltd. processed a cash capital increase on April 12, 2022 as the base date, and Bright Future Cayman Limited did not participate the increase in proportion, causing its shareholding ratio to drop from 100% to 75.59%. In addition, the Board of Directors resolved on November 8, 2022 and approved that the subsidiary, Bright Future Cayman Limited, disposed all shareholding of VESP Technology Co., Ltd. and signed an equity transfer agreement on November 16, 2022 with Centre Testing International Group Co. Ltd., and the amendment registration was completed on December 29, 2022. The sales of shares resulted in the loss of control over the subsidiary; since the date of loss of control, the subsidiary is not included in the consolidated financial reports.

d. Classification of assets and liabilities as current and non-current

Current asset are assets held for trading purposes and assets expected to be converted to cash, sold or consumed within 12 months from the end of the reporting period. Current liabilities are obligations incurred for trading purposes and obligations expected to be settled within 12 months from the end of the reporting period. Assets and liabilities that are not classified as current are noncurrent assets and liabilities, respectively.

e. Foreign currencies

Item include in the financial statements are measured using the currency of the primary economic environment in which the entity operates (the "functional currency"). The functional currency of the Company, HIBON INVESTMENT CORPORATION, BEYOND ENGINEERING CORP., Jetek Technology Corp. and VESP Technology Corporation is New Taiwan Dollar. The functional currency of Spirox Cayman Corporation, Spirox Corporation USA, Spirox International Limited, Bright Future Cayman Limited, Global Future Investment Limited and Excellent Future Limited is US Dollar. The functional currency of Shanghai Infinet Technology Co., Ltd., Hefei Spirox Technology Co., Ltd., Maximo (Shanghai) Trading Co., Spirox Technology (Shanghai)

Co., Ltd. and VESP Technology Co., Ltd. is RMB. When preparing consolidated financial statements, the financial performance and financial status of each consolidated entity are converted into New Taiwan Dollar.

In preparing the consolidated financial statements, transactions in currencies other than the entity's functional currency (foreign currencies) are recognized at the rates of exchange prevailing at the dates of the transactions. At the end of each reporting period, monetary items denominated in foreign currencies are retranslated at the rates prevailing at that date. Such exchange differences are recognized in profit or loss in the year in which they arise. Non-monetary items measured at fair value that are denominated in currencies are retranslated at the rates prevailing at the date when the fair value was determined Exchange differences arising on the retranslation of non-monetary items are included in profit or loss for the year except for the exchange differences arising on the retranslation of non-monetary items in respect of which gains and losses are recognized directly in other comprehensive income, in which cases, the exchange differences are also recognized directly in other comprehensive income, Non-monetary items that are measured in terms of historical cost in foreign currencies are not retranslated.

For the purposes of presenting consolidated financial statements, the assets and liabilities of the Company's foreign operations are translated into New Taiwan Dollar using exchange rates prevailing at the end of each reporting period. Income and expense items are translated at the average exchange rates for the period. Exchange differences arising are recognized in other comprehensive income and accumulated in equity.

f. Cash and cash equivalents

Cash and cash equivalents include cash on hand, demand deposits, time deposits with original maturities of less than 3 months, and highly liquid investments that are readily convertible to known amounts of cash with insignificant risk of chnages in value.

g. Inventories

Inventories are recorded at cost and calculated using the weighted-average method. The purchase cost of inventories includes the purchase price, import taxes and other taxes (except for the part that can be recovered by the enterprise from the taxation authority), as well as transportation, handling and other costs directly attributable to the acquisition of the goods. Trade discounts, concessions and other similar items are deducted from determining the cost of purchase.

Inventories are measured at the lower of cost or net realizable value. Net realizable value refers to estimated selling price, minus the estimated cost to be completed and the estimated cost required to complete the sale. When the comparative cost and the net realizable value are lower, the comparison is made item by item. The amount of inventories written down from cost to net realizable value is recognized as cost of goods sold and will be re-evaluated the net realizable value of inventories in each subsequent period. If the factors that previously caused the net realizable value of the inventory to be lower than the cost have vanished, or there is evidence that the net realizable value has increased due to changes in economic conditions, within the scope of the original offset amount, the increase in the net realizable value of the inventory shall be reversed and recognized as the reduction of the cost of goods sold in the current period.

h. Investments accounted for using equity method

The consolidated company uses the equity method to account for its investments in associates. Financial statements of associates are prepared for the same reporting as the Company. Where necessary, adjustments are made to bring the accounting policies in line with those of the Company. In addition, when an investment recognized using equity method is classified as held for sale or to be distributed to owners, the investments accounted for using equity method will cease to be used.

i. Property, plant and equipment

Property, plant and equipment are initially measured at cost and subsequently measured at cost less accumulated depreciation and accumulated impairment loss.

Except for freehold land is not depreciated, depreciation of property, plant and equipment is recognized using the straight-line method. Each significant part is depreciated separately. The estimated useful lives, residual values and depreciation methods are reviewed at the end of each reporting period, with the effects of any changes in the estimates accounted for on a prospective basis.

On derecognition of an item of property, plant and equipment, the difference between the sales proceeds and the carrying amount of the asset is recognized in profit or loss.

j. <u>Leases</u>

If a contract transfers control over the use of an identified asset for a period of time in exchange for consideration, the contract is a lease or includes a lease.

Lessor

The lessor classifies each lease as an operating lease or a finance lease. A lease that transfers almost all the risks and rewards attached to the ownership of the underlying asset is financial lease; if a lease does not transfer almost all the risks and rewards attached to the ownership of underlying asset, it is an operating lease.

If it is an operating lease, the lessor recognizes the lease payments as income on a straightline basis, but if other systematic basis is more representative of the form of the reduced use efficiency of the underlying asset, this basis applies. If it is a financial lease, the lessor shall recognize the finance lease receivables and the unearned finance income of the finance lease on the lease start date, and adopts a systematic and reasonable basis to allocate the finance income to the lease period, so that each period of the lease period has a fixed rate of return.

Lessee

The Company recognizes right-of-use assets and lease liabilities for all the commencement date of the lease. The right-of-use asset is measured at cost, and the lease liability is based on the present value of the lease payment not yet paid on that date.

The right-of-use assets shall be depreciated, and its depreciation period shall be the earlier of the period from the beginning of the end of useful life of the right-of-use asset or the expiration of the lease terms ; However, if the lessee will acquire the ownership of leased asset at the end of the lease term, or if the cost of the right-of-use asset reflects the exercise of the purchase option, the depreciation period is from the lease start date to the useful life of the underlying asset.

Lease liabilities use the effective interest rate method to calculate interest expense, so that the interest rate of each period calculated based on the lease liability balance is fixed. Lease payments are used to pay interest and reduce lease liabilities. The interest on the lease liabilities is recognized in profit or loss.

k. Intangible assets

Goodwill

Goodwill arising from the acquisition of a business is measured at cost as established at the date of acquisition of the business less accumulated impairment loss.

For the purposes of impairment testing, goodwill is allocated to each of the Group's cash-generating units or groups of cash-generating units (referred to as "cash-generating units") that are expected to benefit from the synergies of the combination.

A cash-generating unit to which goodwill has been allocated is tested for impairment annually, or more frequently whenever there is an indication that the unit may be impaired, by comparing its carrying amount, including the attributed goodwill, with its recoverable amount. However, if the goodwill allocated to a cash-generating unit was acquired in a business combination during the current annual year, that unit shall be tested for impairment before the end of the current annual period. If the recoverable amount of the cash-generating unit is less than its carrying amount, the impairment loss is allocated first to reduce the carrying amount of any goodwill allocated to the unit and then pro rata to the other assets of the unit based on the carrying amount of each asset in the unit. Any impairment loss is recognized directly in profit or loss. An impairment loss recognized for goodwill is not reversed in subsequent periods.

If goodwill has been allocated to a cash-generating unit and the Company disposes of an operation within that unit, the goodwill associated with the operation which is disposed of is included in the carrying amount of the operation when determining the gain or loss on disposal and is measured on the basis of the relative values of the operation disposed of and the portion of the cash-generating unit retained.

Other intangible assets

1) Intangible assets acquired separately

Intangible assets with finite useful lives that are acquired separately are initially measured at cost and subsequently measured at cost less accumulated amortization and accumulated impairment loss. Amortization is recognized on a straight-line basis. The estimated useful life, residual values, and amortization method are reviewed at the end of each reporting period, with the effect of any changes in estimate accounted

for on a prospective basis. Intangible assets with indefinite useful lives that are acquired separately are measured at cost less accumulated impairment loss. Intangible assets with indefinite useful lives are stated at cost less accumulated impairment losses.

2) <u>Internally generated – Research and development expenditures</u>

Research expenditures are recognized as expenses when incurred.

3) Acquired through business combination

Intangible assets acquired through business combination are recognized at fair value on the date of acquisition and recognized separately from goodwill, and the subsequent measurement method is the same as that of intangible assets acquired separately.

4) <u>Derecognition of intangible assets</u>

On derecognition of an intangible asset, the difference between the net disposal proceeds and the carrying amount of the asset is recognized in profit or loss.

1. Impairment

At the end of each reporting period, the consolidated company reviews the carrying amounts of its assets, to determine whether there is any indication that those assets have suffered an impairment loss. If any such indication exists, the recoverable amount of the asset is estimated in order to determine the extent of the impairment loss. When it is not possible to estimate the recoverable amount of an individual asset, the Company estimates the recoverable amount of an individual asset, the Company estimates the recoverable amount of an individual asset, the Company estimates the recoverable amount of the cash-generating unit to which the asset belongs. Corporate assets are allocated to the individual cash-generating units on a reasonable and consistent basis of allocation.

The recoverable amount is the higher of fair value less costs to sell and value in use. Value in use is evaluated based on the present value of estimated future cash flows, discounted at the current market-determined rate, and certain risk assumptions which impact future cash flows.

If the recoverable amount of an asset or cash-generating unit is estimated to be less than its carrying amount, the carrying amount of the asset or cash-generating unit is reduced to its recoverable amount, with the resulting impairment loss recognized in profit or loss.

When an impairment loss is subsequently reversed, the carrying amount of the corresponding asset or cash-generating unit is increased to the revised estimate of its recoverable amount, but only to the extent of the carrying amount that would have been determined had no impairment loss been recognized on the asset or cash-generating unit in prior years. A reversal of an impairment loss is recognized in profit or loss.

Goodwill shall be tested for impairment regularly every year, and the impairment loss shall be recognized in the profit and loss of the current year and shall not be reversed in subsequent periods.

m. Disposal groups held for sale

When the carrying amount of the disposal group is expected to be recovered mainly through a sale transaction rather than continued use, it is classified as held for sale. To meet this classification, a disposal group must be available for immediate sale in its current state, and the sale must be highly probable. It meets a high probability when the appropriate level of management is committed to a plan to sell the asset and the sale is expected to be made within one year from the classification date. If control of the subsidiary will be lost at the time of sale, all assets and liabilities of the subsidiary are classified as helf for sale regardless of whether the non-controlling interest in the former subsidiary is retained after the sale. The disposal groups classified as held for sale are measured at the lower of carrying amount and fair value less costs to sell, and depreciation of such assets is discontinued.

Certain events or circumstances may extend the period of completion of the sale to more than one year, if the delay is caused by events or circumstances beyond the control of the enterprise, and there is sufficient evidence that the enterprise still maintains its commitment for the plan of selling the disposal groups, the extension of the period required to complete the sale does not prevent the disposal groups from being classified as held for sale.

n. Discontinued operations

A discontinued operation is a business component that has been disposed of or classified as held for sale and represents a separate line of business or area of operation. In the previous period before the consolidated statements of comprehensive income, the profit and loss related to the discontinued operation shall be expressed so that the disclosure is related to the discontinued operation in the current period.

o. Financial instruments

Financial assets and financial liabilities are recognized only when the Company becomes a party to the contractual terms of the financial instruments. At the time of initial recognition, it should be measured at fair value. If it is not a financial asset or financial liability that is measured at fair value through profit or loss, the transaction costs directly attributable to the acquisition or the issuance of the financial asset or financial liability should be added or subtracted. However, accounts receivable that do not contain a significant financial component should be measured at the transaction price when initially recognized.

Financial assets are only delisted when one of the following conditions is met:

- a) Invalidation of contractual rights from cash flow of financial assets;
- b) Almost all risks and rewards of transferring ownership of financial assets, or almost all risks and rewards of ownership of the financial assets are neither transferred not retained, and control of the financial assets is not retained.

For financial products with an active market, the fair value is based on the public quoted prices in the active market; for financial products without an active market, the fair value is estimated by evaluation method.

The recognition and delisting of conventional transaction financial assets are based on the transaction day accounting treatment.

1) Financial assets

Financial assets are based on the business model for managing financial assets and the contractual cash flow characteristics of financial assets. Financial assets held by the Company are classified into measured at amortized cost, at fair value through profit or loss and at fair value through other comprehensive income:

Measured at amortized cost

If a financial asset meets the following two conditions at the same time, it will be measured at the amortized cost:

- a) Financial assets are held under a certain business model. The purpose of this model is to hold financial assets to collect contractual cash flows.
- b) The contractual terms of the financial asset generate cash flows on a specific date, and these cash flows are all interest on the payment of the principal and the amount of principal in circulation.

For financial assets measured at amortized cost, their benefits or losses are recognized in profit and loss, but if they are part of a hedging relationship, they are treated as hedging accounting. Interest income is calculated using the effective interest method.

Interest income is calculated using the effective interest method.

At fair value through other comprehensive income

If a financial asset meets the following two conditions at the same time, it will be measured at fair value through other comprehensive income :

- a) Financial assets are held under a certain business model whose purpose is achieved by collecting contractual cash flows and selling financial assets ; and
- b) The contractual terms of the financial asset generate cash flows on a specific date, and these cash flows are all interest on the payment of the principal and the amount of principal in circulation.

Gains or losses are recognized in other comprehensive profit and loss, except for derogation benefits or losses and foreign currency exchange gains and losses. When assets are delisted, the accumulated benefits or losses listed in other comprehensive profit and loss are reclassified from equity to profit and loss.

If the investment in a specific equity instrument that should be measured at fair value through profit and loss is not held for trading, nor is it a contingent consideration

recognized in a business combination, an irrevocable choice can be made at the time of initial recognition and its subsequent fairness Changes in value are reported in other comprehensive income. In this case, the profit or loss is recognized in other comprehensive profits and losses, but dividends that are not investment cost recovery are included in the profits and losses. When assets are delisted, the accumulated benefits or losses listed in the other comprehensive profit and loss shall not be reclassified to profit and loss.

Measured at fair value through profit or loss

Financial assets are all measured at fair value through profit and loss, except when measured at amortized cost or at fair value through other comprehensive profits and losses.

At the time of initial recognition, financial assets can be irrevocably designated as measured at fair value through profit and loss to eliminate or significantly reduce. If not designated, it will be measured by using different basis to measure assets or liabilities or recognizing its benefits and losses. Or the recognition is inconsistent.

The benefit or loss is recognized in the profit and loss, but if it is part of the hedging relationship, it shall be treated as hedging accounting.

2) <u>Financial liabilities</u>

Financial liabilities shall be classified as measured at amortized cost, except for derivatives that do not comply with hedging accounting, designated as measured at fair value through profit and loss, and contingent consideration in a business combination that shall be classified as measured at fair value through profit or loss. Measured, except for financial liabilities that are not in compliance with delisted transfers or continuous participation in transferring assets, financial guarantee contracts, and commitments to provide loans at lower than market interest rates.

3) Impairment

Financial assets measured at amortized cost, financial assets measured at fair value through other comprehensive gains and losses, contract assets and loan commitments under applicable impairment regulations, and financial guarantee contracts to measure impairment based on the expected credit loss model. If the credit risk of a financial instrument has increased significantly since its initial recognition, the allowable loss is measured in the amount of expected credit loss during the duration of each reporting day ; If the credit risk of a financial instrument has not increased significantly since the initial recognition, the 12-month expected credit loss amount will be used to measure the allowable loss on the reporting date.

p. <u>Reserve for liabilities</u>

The reserve for liabilities shall be recognized when the consolidated company has a present obligation as a result of a past event, and it is probable that an outflow of resources embodying economic benefits will be required to settle the obligation, and a reliable estimate can be made of the amount of the obligation.

q. Employee benefits

1) <u>Short-term employee benefits</u>

Liabilities recognized in respect of short-term employee benefits are measured at the undiscounted amount of the benefits expected to be paid in exchange for the related services.

2) <u>Retirement benefits</u>

Payments to defined contribution retirement benefit plans are recognized as expenses when employees have rendered services entitling them to the contributions. For defined retirement benefits plan, the pension shall be recognized according to the actuarial results. Remeasurement, comprising actuarial gains and losses and the return on plan assets (excluding interest), is recognized in other comprehensive income in the period in which it occurs. Remeasurement recognized in other comprehensive income is reflected immediately in retained earnings and will not be reclassified to profit or loss.

r. <u>Share-based payment arrangement</u>

Employee share option

Employee share option is recognized as expenses on a straight-line basis during the vesting period based on the fair value of the equity instrument on the grant date and the best estimated quantity expected to be acquired, and the capital reserve-employee share option is adjusted at the same time. If it is immediately vested on the grant date, it shall be fully recognized as an expense on the grant date. The signing date that the Company transfers treasury stocks to employees is the date of grant.

The Company revises the estimated number of employee share option expected to be vested on each balance sheet date. If there is a revision to the original estimated quantity, the affected number is recognized as profit or loss, so that the accumulated expenses reflect the revised estimate, and the capital reserve-employee share option is adjusted accordingly.

s. Government grants

Government grants are recognized only when it is reasonably certain that the consolidated company will comply with the conditions attached to the government subsidies and will receive such subsidies.

Government grants are recognized in the profit and loss on a systematic basis during the period when the related costs that they intend to compensate are recognized as expenses by the consolidated company. Government grants that are conditional on the acquisition, construction or other means of acquisition of non-current assets of the consolidated company are recognized as deferred income and transferred to profit and loss during the useful life of the relevant assets at a reasonable and systematic basis.

If the government grants are used to compensate for expenses or losses that have occurred, or is for the purpose of providing immediate financial support to the consolidated company and there is no future related costs, it is recognized in the profit and loss during the period when it can be received.

t. <u>Revenue recognition</u>

The Company allocates the transaction price to each contractual performance obligation after the contractual performance obligation is identified in the customer contract and recognized revenue when each performance obligation is satisfied.

Sales revenue comes from the agency sales of related products of integrated circuit (IC) design and verification equipment and the agency of fast-moving consumer goods. The Company recognizes revenue and accounts receivable at the time when the customer has the right to set the price and use the products and has the primary responsibility for re-selling the products and bears the risk of obsolescence of the products when the goods are shipped or delivered to the location designated by the customers.

Service revenue comes from IC verification services. With the provision of services by the Company, the customer obtains and consumes the performance benefits at the same time, and the relevant income is recognized when the services are provided.

u. <u>Non-operating income</u>

Dividend income from investments is recognized when the right to receive the dividend is confirmed, it is probable that the economic benefits associated with the dividend will flow in, and the amount of the dividend can be measured reliably. Interest income is recognized on an accrual basis based on the principal outstanding and the applicable effective interest rate over time.

v. Income tax

The income tax consists of current income tax and deferred income tax. The current income tax and deferred income tax shall be recognized in profit or loss, other than the income tax related to combined entities, and items stated into other comprehensive income or stated into equity directly.

The current income tax includes the projected income tax payable or tax refund receivable based on the current taxable income (loss), and the adjustment of income tax payable or tax refund receivable in the previous years. The amount refers to the best estimates of the expected payables or receivables measured on the basis of the statutory tax rate or tax rate substantially enacted on the reporting date. Adjustments of prior years' tax liabilities are added to or deducted from the current year's tax provision.

According to the Income Tax Law, an additional tax on unappropriated earnings is provided for as income tax in the year the shareholders approve to retain the earnings.

Deferred tax assets and deferred tax liabilities are offset, if a legally enforceable right exists to set off current income tax assets against current income tax liabilities and the deferred taxes relate to the same taxable entity and the same taxation authority.

Deferred tax assets are recognized only to the extent that it is probable that future taxable profit will be available against which the temporary differences can be utilized. At each balance sheet date, unrecognized and recognized deferred tax assets are reassessed.

w. Earnings (Loss) per share

The basic earnings (loss) per share is calculated by the current net profit (loss) divided by the weighted average number of shares outstanding. However, upon capitalization of retained earnings or capitalization of capital reserves, or if the decrease is due to capital reduction to write off losses, it will be adjusted retrospectively according to the ratio of capital increase and capital reduction. Diluted earnings (loss) per share is calculated using the same manner as basic earnings (loss) per share, but only after the effect of all dilutive potential ordinary shares are adjusted.

x. Employees' compensation and directors' remuneration

Employees' compensation and directors' remuneration are recognized as current expense and liability, provided that such recognition is required under legal or constructive obligation and those amounts can be reliably estimated. If there is any change in the amount after the shareholders' meeting in the following year, the change in accounting estimate will be adjusted and recorded to profit or loss of the following year.

y. Operating segments information

An operating segment is a component of an entity, that engages in business activities from which it may earn revenues and incur expenses (including revenues and expenses relating to transactions with other components of the same entity). Whose operating results are regularly reviewed by the entity's chief operating decision maker to make decisions about resources to be allocated to the segment and assess its performance, and for which discrete financial information is available.

5. Critical Accounting Judgments and Key Sources of Estimation Uncertainty

The consolidated financial reports of the Company are affected by accounting policies, accounting assumptions and estimates, and the management must make appropriate professional judgments when preparing the consolidated financial reports.

The assumptions and estimates of the Company are the best estimates made in accordance with the relevant International Financial Reporting Standards. Estimates and assumptions are based on historical experience and other relevant factors, but actual results may differ from these estimates and assumptions.

The estimates and assumptions are reviewed on an ongoing basis. Revisions to accounting estimates are recognized in the period in which the estimates are revised if the revisions affect only that period or in the period of the revisions and future periods if the revisions affect both current and future periods.

The Company considers the economic implications of the COVID-19 in domestic when making its critical accounting estimates, including cash flow estimates, growth rate, discount rate and profitability, etc. The management will continue to review the estimates and underlying assumptions.

a. Fair value measurement and valuation process of financial assets

When there is no market quotation for financial assets measured at fair value in an active market, the Company will decide whether to outsource the valuation and determine the appropriate fair value valuation technique in accordance with relevant laws or judgments.

If input values at Level 1 cannot be obtained when estimating the fair value, the Company or the appraiser appointed shall refer to information of the analysis of the investee's financial status and operating results, recent transaction prices, quotations of the same equity instruments in inactive markets, quotations of similar instruments in active markets and valuation multiples of comparable companies, etc. to determine the input values. If the actual changes in future input values differ from expectations, changes in fair value may occur.

Please refer to Note 28 for descriptions of fair value valuation techniques and input values.

b. Estimated impairment of financial assets

The estimated impairment of accounts receivable is based on the Company's assumptions about the default rate and expected loss rate. The Company considers historical experience as well as forward-looking information to make assumptions and select inputs for impairment assessments.

6. Cash and Cash Equivalents

· Cush and Cush Equivalents		
-	December 31, 2022	December 31, 2021
Cash on hand	\$ 108	\$ 243
Demand deposits	644,281	952,584
Cash equivalents (investments with		
original maturities less than 3		
months)-Time deposits	458,414	-
Checking accounts	<u> </u>	109
	<u>\$1,102,803</u>	<u>\$ 952,936</u>

The market rate intervals of time deposits at the end of the reporting period were as follows:

	December 31, 2022	December 31, 2021
Time deposits with original maturities		
of less than 3 months	0.32%-3.95%	-

7. Financial instruments at fair value through profit or loss

	December 31, 2022	December 31, 2021
Financial assets - current		
Mandatory measured at fair value		
through profit or loss		
Non-derivative financial assets		
Foreign investments		
Listed shares (b)	\$ 646,696	\$ -
Hybrid financial assets		82,005
Convertible bonds (a)	<u>\$ 646,696</u>	<u>\$ 82,005</u>
<u>Financial liabilities - current</u> Contingent consideration (c)	<u>\$ </u>	<u>\$ 353</u>
Non-current financial assets		
Mandatorily measured at fair value		
through profit or loss		
Non-derivative financial assets		
Foreign investments		
Listed shares	\$ 688	\$ 1,041
Unlisted shares (b)		378,841
	<u>\$ 688</u>	<u>\$ 379,882</u>

- a. The Company signed a 2-year convertible bonds subscription agreement of USD 3,000 thousand with Golden Faith Limited in November 2018. The principal was collected once on the due date in December 2020, and the loan interest was charged at an annual interest rate of 5%. The Company signed a supplementary agreement with Golden Faith Limited in November 2020 to extend the maturity date to December 2022, except that the convertible bond has been redeemed in advance, repurchased and canceled or the bondholder exercises the conversion right, on the maturity date of the convertible bond, the issuer will repay the convertible bond in full at 120% of the par value in US dollars. The aforementioned contracts contain embedded derivatives with share conversion options, which are not pure debt instruments as defined by IFRS 9, so they are mandatory classified as financial assets at fair value through profit or loss. The Company redeemed USD 1,000 thousand in advance on December 28, 2021, and redeemed USD 2,000 thousand in advance on September 30, 2022.
- b. Due to the spread of the epidemic in London, it was impossible to obtain the local Chinese embassy certification documents for the share transfer operation in a short period of time. Considering the timeliness of the capital amendment registration process of Union Semiconductor (Hefei) Co., Ltd. (Union Semiconductor), the Board of Directors of the Company resolved on November 11, 2020 that the above-mentioned capital loan of RMB 85,000 thousand from Spirox Cayman Corporation to Union Semiconductor at RMB 5 per share by Spirox Technology (Shanghai) Co., Ltd., a subsidiary 100% owned by Spirox Cayman Corporation. The investment amount was RMB 85,000 thousand. The number of shares acquired was 17,000 thousand shares, accounting for about 3.07% of the total issued shares of Union Semiconductor. In addition, Union Semiconductor repaid the loan principal and interest arising from debt

equity swap of Spirox Cayman Corporation in cash. Union Semiconductor was listed on the Sci-Tech innovation board on August 18, 2022. As of December 31, 2022, the Company's shareholding ratio in Union Semiconductor was 2.04%.

c. The Company acquired Jetek Technology Corp. (Jetek) in May 2019 and July 2020. According to the share sales contract, under certain conditions, the Company shall pay a contingent payment which must be paid within one month after the expiration of 3 years from the merger date.

8. Financial assets at fair value through other comprehensive income ("FVT	OCI")
--	-------

	December 31, 2022	December 31, 2021
Non-current	¢ 50.005	¢ 20 (22
Investments in equity instruments	<u>\$ 50,825</u>	<u>\$ 39,633</u>
Investments in equity instruments		
	December 31, 2022	December 31, 2021
Non-current		
Domestic investments		
Listed shares and emerging		
market shares	\$ 15,090	\$ -
Unlisted shares	18,289	13,527
Foreign investments	17,446	26,106
	<u>\$ 50,825</u>	<u>\$ 39,633</u>

The Company invests in equity instruments for medium- and long-term strategic purposes, and expects to make profits through long-term investments. Accordingly, the management chose to designate these investments in equity instruments as at FVTOCI as they believe that recognizing short-term fluctuations in these investments' fair value in profit or loss would not be consistent with the Company's strategy of holding these investments for long-term purposes.

In 2021, in order to realize some long-term investments profits and adjust investments positions to diversify risks, the Company sold some listed shares and foreign stocks at a fair value of \$104,789 thousand, and related other equity - unrealized gains from financial assets measured at FVTOCI of \$16,175 thousand were transferred to retained earnings. The investment was derecognized due to the liquidation, and related other equity - unrealized losses from financial assets measured at FVTOCI of \$139,050 thousand were transferred to retained earnings.

9. Financial assets at amortized cost		
	December 31, 2022	December 31, 2021
Domestic investment		
Time deposits with original		
maturities of more over 3		
months	<u>\$123,684</u>	<u>\$294,096</u>

a. As of December 31, 2022 and 2021, the interest rate ranges for time deposits with original maturities of more than 3 months were 0.02% to 3.50% and 0.03% to 1.30% per annum, respectively.

b. Refer to Note 30 for information relating to investments in financial assets at amortized cost pledged as security.

10. Notes and accounts receivable, net

	Decem	ber 31, 2022	Decen	nber 31, 2021
Notes receivable				
At amortized cost				
Carrying amount	\$	132	\$	1,674
Less: Allowance for impairment				
loss		_		
	\$	132	\$	1,674
Accounts receivable				
At amortized cost				
Carrying amount	\$	521,929	\$	888,983
Less: Allowance for impairment				
loss	(15,863)	(17,840)
	<u>\$</u>	<u>506,066</u>	<u>\$</u>	871,143

The credit period of the Company to customers is different according to the evaluation of each transaction. In principle, the credit period is 90 days after the invoice is issued.

The Company measures the loss allowance of notes and accounts receivable at an amount equal to lifetime ECLs. The expected credit losses on receivables are estimated using a provision matrix by reference to the past default experience with the respective debtors and an analysis of the debtors' current financial positions, GDP growth rate, unemployment rate and industrial indicators. As the Company's historical credit loss experience does not show significantly different loss patterns for different customer segments, the expected credit loss rate based on the account opening days of receivables is not further distinguished according to different segments of the Company's customer base.

If there is any evidence shows that the counter-party is in serious financial difficulty and the Company cannot reasonably expect to recover the amount, the Company directly writes off the related accounts receivable. The Company continues to engage in enforcement activity to attempt to recover the receivables due. Where recoveries are made, they are recognized in profit or loss.

The loss allowance of notes and accounts receivable measured using the provision matrix are as follows:

		Overdue			Overdue	
		less than 90	Overdue	Overdue	more than 365	
	Not past due	days	91 to 180 days	181 to 365 days	days	Total
Expected credit loss rate	0%~0.5%	4%	6%	8%	100%	
Carrying amount	\$ 180,260	\$ 161,488	\$ 112,308	\$ 27,081	\$ 40,924	\$ 522,061
Loss allowance(lifetime						
ECLs)	(548)	(6,461)	(4,964)	(()	(<u>15,863</u>)
Amortized cost	<u>\$ 179,712</u>	<u>\$ 155,027</u>	<u>\$ 107,344</u>	<u>\$ 25,013</u>	<u>\$ 39,102</u>	<u>\$ 506,198</u>

December 31, 2022

December 31, 2021

		Overdue less than 90	Overdue	Overdue	Overdue more than 365	
	Not past due	days	91 to 180 days	181 to 365 days	days	Total
Expected credit loss rate	0%~0.4%	3%	5%	10%	0%~20%	
Carrying amount	\$ 674,131	\$ 100,780	\$ 49,679	\$ 27,894	\$ 38,173	\$ 890,657
Loss allowance(lifetime						
ECLs)	((((((<u>17,840</u>)
Amortized cost	<u>\$ 671,482</u>	<u>\$ 98,064</u>	<u>\$ 47,167</u>	<u>\$ 25,006</u>	<u>\$ 31,098</u>	<u>\$ 872,817</u>

On December 31, 2022 and 2021, the actual overdue credit period of one year has been fully recovered after the reporting period.

The movements of the loss allowance of accounts receivable are as follows:

	For the year ended December 31			ber 31
	2022			2021
Balance at January 1	\$	17,840	\$	18,159
Less:Reversal impairment loss	(2,822)	(137)
Derecognition of subsidiaries	(5)		-
Effect of foreign exchange rate change		850	(182)
Balance at December 31	<u>\$</u>	15,863	<u>\$</u>	17,840

For the year ended December 31, 2022, the total carrying amount of accounts receivable and loss allowance decreased \$367,054 thousand and \$1,977 thousand, respectively; For the year ended December 31, 2021,, the total carrying amount of accounts receivable and the loss allowance decreased \$1,024,578 thousand and \$319 thousand, respectively, due to the combined effect of changes and total carrying amount increased in notes receivable and accounts receivable of different aging risk groups. Among them, the loss allowance for the year ended December 31, 2021 decreased \$137 thousand, and it was evaluated with reference of the overdue accounts receivable recovered in subsequent period.

11. Other receivables, net

	December 31, 2022	December 31, 2021
Other receivables		
Measured at amortized cost		
Carrying amount	\$671,239	\$ 8,468
Less: Loss allowance	(<u>4,574</u>)	()
	<u>\$666,665</u>	<u>\$ 8,468</u>

The movements of loss allowance of other receivables were as follows:

	For the year ended December 31		
	2022	2021	
Balance at January 1	\$ -	\$ -	
Add: Provision impairment loss	4,574	()	
Balance at December 31	<u>\$ 4,574</u>	<u>\$</u>	
12. Inventories			
	December 31, 2022	December 31, 2021	
Merchandise	<u>\$ 171,545</u>	<u>\$ 172,473</u>	

Cost of sales is as follows:

	For the year ended December 31		
	2022	2021	
Cost of good sold	\$ 1,693,224	\$ 2,330,424	
Provision for inventory market price			
decline and slow-moving			
inventories	49,691	11,341	
	<u>\$ 1,742,915</u>	<u>\$ 2,341,765</u>	

13. Non-current assets held for sale and disposal groups held for sale

a. Discontinued operations

In order to focus on the operation of the semiconductor business and improve the financial structure of the Company, the Board of Directors approved on June 28, 2021 resolution that the subsidiary Spirox Cayman Corporation, a total of 100% directly and indirectly owned by the Company, disposed all shares of 51.02% in its subsidiary, Maximo (Shanghai) Trading Co., which was responsible of all business regarding fast moving consumer goods for the Company. Since the transaction process was expected to be completed in the next twelve months, the operation was classified as held for sale from the second quarter of 2021, and the expected sale price would exceed the carrying amount of the relevant net assets, so there was no impairment loss to be recognized when the classification was made. In addition, the related assets and liabilities in the second quarter of 2021 had been transferred to the disposal groups held for sale. The Company regards Maximo (Shanghai) Trading Co. as a separate main operating cash-generating unit, so the cash-generating unit was reclassified as a discontinued operation. Maximo (Shanghai) Trading Co. handled a cash capital increase on December 7, 2021 as the base date, and the Company did not participate, resulting in a decrease of its shareholding ratio from 51.02% to 44.79%. On December 10, 2021, an equity transfer agreement was signed, and the sale was carried out in batches. The shareholding ratio dropped from 44.79% to 26.46%, and the amendment registration was completed on January 19, 2022. This sale of shares resulted in the loss of control over the subsidiary. On May 24, 2022, the Company signed a supplementary agreement on the letter of intent for equity investment, and the sale plan was postponed to be completed by December 31, 2022. The Group was approved by the resolution made by the Board of Directors on November 8, 2022 and sold the remaining 6,017,083 shares to Bold Lion Limited at about RMB3.6 per share, and sold all the remaining shares on December 1, 2022. The amendment registration was completed on December 6, 2022.

The discontinued operation's profit and loss details and cash flow information are as follows:

	January 1 to 19, 2022	For the year ended December 31, 2021
Operating revenue	\$ 143,535	\$ 2,351,716
Operating costs	($(\underline{2,011,448})$
Gross profit	24,125	340,268
Selling expenses	(17,979)	(172,989)
Administrative expenses	((<u>108,877</u>)
Operating profit	3,432	58,402
Interest income	-	511
(To be continued)		

	January 1 to 19, 2022	For the year ended December 31, 2021
(Continued)		
Other income	-	39
Other gains or losses	(166)	(3,065)
Financial costs	(3,231)	$(\underline{60,040})$
Profit (loss) before income tax	(6,829)	(4,153)
Income tax expense	- -	(1,531)
Profit (Loss) from discontinued		、 <u> </u>
operations	(<u>\$ 6,829</u>)	(<u>\$ 5,684</u>)
Profit (Loss) from discontinued operations attributable to:	(/	(<u></u>)
Owners of the Company	(\$ 3,007)	\$ 1,497
Non-controlling interests	(3,822)	(7,181)
C C	(<u>\$ 6,829</u>)	(<u>\$ 5,684</u>)
Cash flows		
Operating activities	\$ 59,813	\$ 161,953
Financing activities	927	(105,509)
Effect of foreign exchange rate changes	$(\frac{279}{2})$	$\left(\frac{318}{1}\right)$
Net cash inflow	<u>\$ 60,461</u>	<u>\$ 56,126</u>

There was no income tax loss or profit arising from the profit (loss) of the discontinued operations.

- b. Disposal group held for sale
 - 1) December 31, 2021

<u>December 51, 2021</u>	
	December 31, 2021
Cash and cash equivalents	\$ 89,555
Financial assets measured at amortized cost, current	8,688
Accounts receivable	875,599
Other accounts receivable	475,573
Inventories	229,564
Prepayments	188,486
Property, plant and equipment	125
Right-of-use assets	5,384
Intangible assets	35,822
Other non-current assets	1,362
Total assets directly related to disposal groups held	
for sale	<u>\$ 1,910,158</u>
Shout taun harmanin as	\$ 812.610
Short-term borrowings	1 -)
Contract liabilities	39,499
Accounts payable	307,565
Other payables	186,904
Current tax liabilities	737
Lease liabilities	5,473
Long-term borrowings	287,964
Total liabilities directly related to disposal groups	
held for sale	<u>\$1,640,752</u>
Exchange differences on translating the financial statements of foreign operations	
Equity directly with disposal groups held for sale	<u>\$ 7,291</u>

2) It had not been included in the consolidated financial statements from the date when the Company lost control on January 19, 2022, but transferred to an affiliated company. The Company sold the remaining 6,017,083 shares at RMB 21,662 thousand (equivalent to NT\$93,280 thousand, classified as other receivables) on December 1, 2022, and recognized the gains on disposal of subsidiaries amounted to 39,492 thousand. As of the date of auditors' report, the above other receivables have recovered \$69,960 thousand.

	December 6, 2022	
Consideration received	\$	93,280
Derecognition of non-current assets held for		
sale-investments in affiliates	(61,524)
Capital surplus		7,736
Gains on disposals	<u>\$</u>	39,492

14. Property, plant and equipment

	December 31, 2022	December 31, 2021			
Assets used by the Company	\$ 579,267	\$ 1,343,556			
Assets subject to operating leases	28,400	29,258			
	<u>\$ 607,667</u>	<u>\$ 1,372,814</u>			

a. Assets used by the Company

a. 1155665 abea ey	Land	Buildings	Machinery and equipment	Transportation equipment	Office equipment	Leasehold improvements	Other equipment	Equipment awaiting examination	Total
Cost Balance at January 1, 2022 Additions Disposals Reclassification Transfer to expenses Effect of reductions due to	\$ 388,175 - - -	\$ 278,010 3,686 (3,210)	\$ 851,427 37,156 (1,570) 77,722	\$ 590 - - -	\$ 26,834 1,724 (3,953) (703)	\$ 155,974 3,516 (3,141) (2,055)	\$ 61,995 6,664 (24,176)	\$ 41,483 45,172 (51,036)	\$1,804,488 97,918 (36,050) 24,631 (703)
Effect of exchange rate changes Balance at December 31, 2022	- <u>-</u> <u>\$388,175</u>	(87,785) <u>-</u> <u>\$ 190,701</u>	$(782,209) \\ \underline{28,369} \\ \underline{\$ 210,895} $	<u>-</u> <u>\$ 590</u>	(11,339) (97) (97) (12,466) (11,339) (97) ((115,603) 4,713 \$ 43,404	(16,943) 916 \$ 28,456	(17,603) (11,397) \$ 6,619	(1,031,482) 22,504 <u>\$ 881,306</u>
Accumulated depreciation Balance at January 1, 2022 Depreciation Disposals Reclassification Transfer to expenses Effect of reductions due to	\$ - - - -	\$ 102,215 7,907 (3,210)	\$ 271,613 129,815 (1,478) (185)	\$ 590 - - -	\$ 12,809 4,531 (3,758) (604)	\$ 53,149 27,888 (3,137) (1,986)	\$ 20,556 10,575 (13,640)	\$ - - - -	\$ 460,932 180,716 (25,223) (2,171) (604)
Effect of reductions due to business combination Effect of exchange rate changes Balance at December 31, 2022 Carrying amount at January 1,	- <u>-</u> \$	(34,346) <u>\$ 72,566</u>	$(\begin{array}{c} 234,860)\\ \underline{9,011}\\ \underline{\$ 173,916} \end{array}$	<u>-</u> <u>\$ 590</u>	$(5,243) (15) \underline{\$ 7,720}$	$(\begin{array}{c} 43,273 \\ 3,076 \\ \underline{\$ 35,717} \end{array})$	(6,065) <u>104</u> <u>\$ 11,530</u>	- - <u>s</u>	$(323,787) \\ \underline{12,176} \\ \underline{\$ 302,039} $
Carrying amount at December 31, 2022	<u>\$ 388,175</u> <u>\$ 388,175</u>	<u>\$ 175,795</u> <u>\$ 118,135</u>	<u>\$ 579,814</u> <u>\$ 36,979</u>	<u>\$</u> <u>\$</u>	<u>\$ 14,025</u> <u>\$ 4,746</u>	<u>\$ 102,825</u> <u>\$ 7,687</u>	<u>\$ 41,439</u> <u>\$ 16,926</u>	<u>\$ 41,483</u> <u>\$ 6,619</u>	<u>\$1,343,556</u> <u>\$579,267</u>
Cost Balance at January 1, 2021 Additions Disposals Reclassification Transfer to disposal groups held for sale Effect of exchange rate changes	\$ 388,175 - - -	\$ 277,813 197 -	\$ 253,154 130,630 (25,625) 519,056	\$ 1,686 (1,086) - (10)	\$ 22,427 6,364 (1,413) (246) (187) (111)	$ \begin{array}{c} 118,631 \\ 10,403 \\ (44) \\ 28,121 \\ (1,137) \end{array} $	\$ 393,919 12,099 (25,027) (315,953)	\$ 106,487 111,466 (199,283)	\$1,562,292 271,159 (53,195) 31,695 (187) (7,276)
Balance at December 31, 2021 Accumulated depreciation	\$ 388,175	\$ 278,010	<u>\$ 851,427</u>	<u>\$ 590</u>	<u>\$ 26,834</u>	<u>\$ 155,974</u>	<u>\$ 61,995</u>	<u>\$ 41,483</u>	<u>\$1,804,488</u>
Balance at January 1, 2021 Depreciation Depreciation expenses of discontinued operations	\$ - - -	\$ 93,979 8,236 -	\$ 44,705 85,241	\$ 1,495 81	\$ 9,121 5,041	\$ 30,956 22,694	\$ 131,903 42,645	\$ - - -	\$ 312,159 163,938 54
Disposals Reclassification Transfer to disposal groups held for sale	-	-	(4,629) 148,543	(978)	(1,096) - 62	-	(4,463) (148,543)	-	(11,166) - 62
Effect of exchange rate changes Balance at December 31, 2021	<u>-</u> <u>\$</u>	<u>\$ 102,215</u>	(<u>2,247</u>) <u>\$271,613</u>	$\left(\frac{8}{590} \right)$	$(\underline{373})$ $\underline{\$12,809}$	(<u>501</u>) <u>\$53,149</u>	(<u>986</u>) <u>\$20,556</u>	<u>-</u>	$(\underline{4,115})$ <u>\$ 460,932</u>
Carrying amount at January 1, 2021 Carrying amount at December 31, 2021	<u>\$ 388,175</u> <u>\$ 388,175</u>	<u>\$ 183,834</u> <u>\$ 175,795</u>	<u>\$208,449</u> <u>\$579,814</u>	<u>\$ 191</u> <u>\$ -</u>	<u>\$ 13,306</u> <u>\$ 14,025</u>	<u>\$ 87,675</u> <u>\$ 102,825</u>	<u>\$ 262,016</u> <u>\$ 41,439</u>	<u>\$ 106,487</u> <u>\$ 41,483</u>	<u>\$1,250,133</u> <u>\$1,343,556</u>

As of December 31, 2022 and 2021, the Company did not have any impairment on property, plant and equipment.

Depreciation expenses were accrued on a straight-line basis over the following estimated useful lives:

Buildings	2 to 51 years
Machinery and equipment	3 to 6 years
Transportation equipment	6 years
Office equipment	3 to 6 years
Leasehold improvements	6 years
Other equipment	3 years

Please refer to Note 26 for the reclassification of property, plant and equipment.

Please refer to Note 30 for the amount of property, plant and equipment used by the Company pledged as security for loans.

b. Operating lease

	Buildings
Cost	
Balance at January 1, 2022	<u>\$ 43,781</u>
Balance at December 31, 2022	<u>\$ 43,781</u>
Accumulated depreciation	
Balance at January 1, 2022	\$ 14,523
Depreciation	858
Balance at December 31, 2022	<u>\$ 15,381</u>
Carrying amount at January 1, 2022	<u>\$ 29,258</u>
Carrying amount at December 31, 2022	\$ 28,400
Cost	
Balance at January 1, 2021	\$ 43,781
Balance at December 31, 2021	<u>\$ 43,781</u>
Accumulated depreciation	
Balance at January 1, 2021	\$ 13,664
Depreciation	859
Balance at December 31, 2021	<u>\$ 14,523</u>
Carrying amount at January 1, 2021	\$ 30,117
Carrying amount at December 31, 2021	\$ 29,258

The Company rents out buildings and structures under operating lease with the lease period of 2020 to 2024, and has no right to renew the contract. At the end of the lease period, the lessee does not have right of preferential refusal of the asset.

The total amount of lease payments to be received in the future for renting out the buildings used by the Company under operating lease was as follows:

	December 31, 2022	December 31, 2021		
First year	\$ 9,307	\$ 9,483		
$1 \sim 5$ years	2,220	6,035		
	<u>\$ 11,527</u>	<u>\$ 15,518</u>		

Depreciation were accrued on a straight-line basis over the following estimated useful lives:

Buildings

51 years

Please refer to Note 30 for the operating lease amount of property, plant and equipment pledged as security for loans.

15. Lease agreement

b.

a. Right-of-use assets

	December 31, 2022	December 31, 2021
Right-of-use assets carrying amount		
Land	\$ -	\$ 8,483
Buildings	15,087	43,720
-	<u>\$ 15,087</u>	<u>\$ 52,203</u>
	For the year ende	d December 31
	2022	2021
Additions to Right-of-use assets	<u>\$ 6,386</u>	<u>\$ 51,169</u>
Disposal of right-of-use assets	<u>\$ 5,932</u>	<u>\$ </u>
Effect of reductions on right-of-use		
assets due to business combination	<u>\$ 14,308</u>	<u>\$ -</u>
Depreciation charge for Right-of-use		
assets		
Land	\$ 276	\$ 274
Buildings	23,199	24,134
Depreciation of discontinued		
operations	252	3,772
	<u>\$ 23,727</u>	<u>\$ 28,180</u>
. Lease liabilities		
	December 31, 2022	December 31, 2021
Lease liabilities carrying amount	December 51, 2022	December 51, 2021
Current	<u>\$ 9,315</u>	<u>\$ 24,820</u>
Non-current	<u>\$ 6,487</u>	<u>\$ 27,503</u>
	Φ 0,407	Φ 21,505
Ranges of discount rates for lease liability	ities are as follows:	
	December 31 2022	December 31 2021

	December 31, 2022	December 31, 2021		
Land	-	1.90%		
Buildings	5.00%	1.90%~5.00%		

c. Material lease in activities and terms

The Company leases land and buildings for uses as factories, offices and employee dormitories in 2021, the lease period is from 2019 to 2052. The lease payments agreed under the land lease agreement in Taiwan will be adjusted accordingly by the announced land values, the rental rate of national land approved by the Executive Yuan or other

reasons. The Company does not have the right of preferential refusal to acquire the leased assets including the land and buildings at the end of the lease term, and sublease and transfer are not available.

The Company had decreases in right-of-use land and buildings due to derecognition of subsidiaries in 2022.

d. Other lease information

	For the year ended December 31		
	2022	2021	
Expenses relating to short-term lease			
(Note)	<u>\$ 4,938</u>	<u>\$ 6,979</u>	
Total cash outflow for leases (Note)	<u>\$ 28,627</u>	<u>\$ 38,368</u>	
Note: Including the listed amount of the d	iscontinued operation.		

The Company's leases of parking space and dormitory qualify as short-term leases. The Company has elected to apply the recognition exemption and thus, did not recognize right-of-use assets and lease liabilities for these leases.

16. Intangible assets

<u>Intaligible assets</u>					
-	Computer software	Patents	Expertise	Goodwill	Total
Cost	sonware	1 atents	Experiise	Goodwill	Total
Cost Delener et lener 1, 2022	¢ 14071	\$ 128	\$ 21.870	¢ 04 192	¢ (0.252
Balance at January 1, 2022	\$ 14,071	\$ 128	\$ 21,870	\$ 24,183	\$ 60,252
Additions	6,918	-	-	-	6,918
Disposals	(687)	(128)	-	-	(815)
Effect of reductions due to business	(0.410)				(0.410)
combination	(8,410)	-	-	-	(8,410)
Effect of foreign exchange rate changes	21	<u>–</u>	-	-	$\frac{21}{2}$
Balance at December 31, 2022	<u>\$ 11,913</u>	<u>\$ -</u>	<u>\$ 21,870</u>	<u>\$ 24,183</u>	<u>\$ 57,966</u>
Accumulated amortization and					
impairment loss	.			• • • • • • • •	* * * * * *
Balance at January 1, 2022	\$ 5,716	\$ 128	\$ 4,509	\$ 13,080	\$ 23,433
Disposals	(687)	(128)	-	-	(815)
Amortization	5,508	-	2,430	-	7,938
Impairment loss	-	-	-	10,858	10,858
Effect of reductions due to business					
combination	(5,445)	-	-	-	(5,445)
Effect of foreign exchange rate changes	(4)				()
Balance at December 31, 2022	<u>\$ 5,088</u>	<u>\$</u>	<u>\$ 6,939</u>	<u>\$ 23,938</u>	<u>\$ 35,965</u>
Carrying amount at January 1, 2022	<u>\$ 8,355</u>	<u>\$ -</u>	<u>\$ 17,361</u>	<u>\$ 11,103</u>	<u>\$ 36,819</u>
Carrying amount at December 31, 2022	<u>\$ 6,825</u>	<u>\$ -</u>	<u>\$ 14,931</u>	<u>\$ 245</u>	<u>\$ 22,001</u>
Cost					
Balance at January 1, 2021	\$ 7,471	\$ 128	\$ 21,870	\$ 59,756	\$ 89,225
Additions	9,204	-	-	-	9,204
Disposals	(1,940)	-	-	-	(1,940)
Transfer to disposal groups held for sale	(660)	-	-	(35,304)	(35,964)
Effect of foreign exchange rate changes	(4)	-	-	(269)	(273)
Balance at December 31, 2021	\$ 14,071	\$ 128	\$ 21,870	\$ 24,183	\$ 60,252

(To be continued)

	Computer software		1		Expertise		Goodwill		Total
(Continued)									
Accumulated amortization and									
<u>impairment</u>									
Balance at January 1, 2021	\$	4,006	\$	128	\$	2,079	\$ 13,080	\$	19,293
Disposals	(1,940)		-		-	-	(1,940)
Amortization		3,676		-		2,430	-		6,106
Amortization of discontinued									
operations		117		-		-	-		117
Transfer to disposal groups held for sale	(142)		-		-	-	(142)
Effect of foreign exchange rate changes	(<u> </u>		_		_		(<u> </u>
Balance at December 31, 2021	<u>\$</u>	5,716	<u>\$</u>	128	<u>\$</u>	4,509	<u>\$ 13,080</u>	<u>\$</u>	23,433
Carrying amount at January 1, 2021 Carrying amount at December 31, 2021	<u>\$</u>	<u>3,465</u> 8,355	<u>\$</u>		<u>\$</u>	<u>19,791</u> 17,361	<u>\$ 46,676</u> \$ 11.103	<u>\$</u>	<u>69,932</u> 36,819
Carrying amount at December 51, 2021	φ	0,555	φ		φ	17,501	ϕ 11,105	φ	50,019

Amortizations were accrued on a straight-line basis over the following estimated useful lives:

Computer software	1 to10 years
Patents	3 years
Expertise	9 years

The intangible assets are not pledged as security for loans.

The provision of impairment loss was \$10,858 thousand after the Company assessed the recoverable amount of goodwill, based on the annual discount rate of 12.59% for the year 2022 that was accrued based on the calculation of cash flows verified by the management's financial budget for the next five years. The above discount rate was based on the weighted average cost of capital (WACC) rate. Other key assumptions included estimated operating revenue and gross profit. These assumptions referred to past operating conditions of the CGUs and management's expectations of the market.

17. Borrowings

a. Short-term borrowings

	Decer	mber 31, 2022	Decer	mber 31, 2021
<u>Unsecured borrowings</u> Bank loans	\$	111,070	\$	489,136
Secured borrowings Bank loans (Note 30)	<u>\$</u>	<u>6,082</u> <u>117,152</u>	<u>\$</u>	489,136

The interest rates of bank revolving loans were 2.25%~6.8% and 0.82%~2.5% as of December 31, 2022 and 2021, respectively.

b. Long-term borrowings

Creditors	December 31, 2022	December 31, 2021	Interest rate(%)	Repayment period and method
Secured borrowings(Note30) Bank loans				
Yushan Bank Dongguan Office	\$ 10,590	\$ 11,014	3.84	From May 15, 2019, repayment amortized in 10 installments, per every 6 months. Principal repay 5% of the original loan amount in each of the first 9 installments, and repay the balance in the last instellment laterast is monthly begin
Yushan Bank Dongguan Office	22,038	22,702	3.23	installment. Interest is monthly basis. From August 15, 2019, repayment amortized in 10 installments, per every 6 months. Principal repay 5% of the original loan amount in each of the first 9 installments, and repay the balance in the last installment. Interest is monthly basis.
Yushan Bank Dongguan Office	-	3,122	3.21	From September 16, 2019, repayment amortized in 10 installments, per every 6 months. Principal repay 5% of the original loan amount in each of the first 9 installments, and repay the balance in the last installment. Interest is monthly basis.
First Bank Hsinchu Branch	120,000	120,000	2.23	Repayment grace period is 24 months. From January 10, 2023, principal and interest are amortized in 24 installments according to annuity method.
First Bank Hsinchu Branch	50,000	50,000	2.23	Repayment grace period is 24 months. From January 28, 2023, principal and interest are amortized in 24 installments according to annuity method.
First Bank Hsinchu Branch	47,000	47,000	2.13	Repayment grace period is 24 months. From May 13, 2023, principal and interest are amortized in 24 installments according to annuity method.
First Bank Hsinchu Branch	70,000	70,000	2.13	Repayment grace period is 24 months. From October 2, 2023, principal and interest are amortized in 24 installments according to annuity method.
First Bank Hsinchu Branch	22,000	22,000	2.13	Repayment grace period is 24 months. From January 7, 2024, principal and interest are amortized in 24 installments according to annuity method.
Other loans SinoPac International Leasing CorpLeaseback financing of machinery and equipment sale	-	14,335	3.71	From August 22, 2019, repayment amortized in 36 installments, per every 1 month. Principal repayment and interest are monthly basis.
SinoPac International Leasing CorpLeaseback financing of machinery and equipment sale	-	39,856	3.48	From December 16, 2020, repayment amortized in 36 installments, per every 1 month. Principal repayment and interest are monthly basis.
SinoPac International Leasing CorpLeaseback financing of machinery and equipment sale	-	19,645	2.25	From January 25, 2021, repayment amortized in 18 installments, per every 1 month. Principal repayment and interest are monthly basis.
Co-operative Assets Management Co., LtdLeaseback financing of machinery and equipment sale <u>Unsecured borrowings</u>	-	24,000	2.5	From July 15, 2021, repayment amortized in 24 installments, per every 1 month. Principal repayment and interest are monthly basis.
Bank loans Shanghai Bank	-	85,500	1.845	From October 28, 2021, repayment amortized in 60 installments, per every 1 month. Principal repayment and interest are monthly basis.
Shanghai Bank	-	49,735	2.1315	Repayment grace period is 6 months. From December 29, 2021, principal repayment amortized in 10 installments, per quarterly basis.

(To be continued)

Creditors	December 31, 2022	December 31, 2021	Interest rate(%)	Repayment period and method
(Continued) Other loans SinoPac International Leasing CorpCredit loan	-	14,059	2.25	From December 27, 2020, repayment amortized in 18 installments, per every 1 month. Principal repayment and interest are monthly basis.
Less: Current portion Long-term borrowings	$(\frac{341,628}{(112,847)}) \\ \underline{\$ 228,781} $	592,968 (<u>129,925</u>) <u>\$ 463,043</u>		

18. Post-employment benefit plans

a. Defined contribution plans

The Company and domestic subsidiaries adopted a pension plan under the Labor Pension Act (LPA), which is a government managed defined contribution plan. Under the LPA, an entity makes monthly contributions to employees' individual pension accounts at 6% of monthly salaries and wages.

b. Defined benefit plans

The defined benefit plan adopted by the Company and domestic subsidiaries in accordance with the Labor Standards Law is operated by the government. Pension benefits are calculated on the basis of the length of service and average monthly salaries of the 6 months before retirement. The Company contributes amounts equal to 2% of total monthly salaries and wages to a pension fund administered by the pension fund monitoring committee. Pension contributions are deposited in the Bank of Taiwan in the committee's name. Before the end of each year, the Company assesses the balance in the pension fund. If the amount of the balance in the pension fund is inadequate to pay retirement benefits for employees who conform to retirement requirements in the next year, the Company is required to fund the difference in one appropriation that should be made before the end of March of the next year. The pension fund is managed by the Bureau of Labor Funds, Ministry of Labor (the "Bureau"); the Company has no right to influence the investment policy and strategy.

The amounts included in the consolidated balance sheets in respect of the Company's defined benefit plans were as follows:

	Decen	nber 31, 2022	Decem	nber 31, 2021
Present value of defined benefit				
obligation	\$	23,306	\$	42,388
Fair value of plan assets	(19,002)	(30,186)
Net defined benefit liabilities	\$	4,304	<u>\$</u>	12,202

Movements in net defined benefit liabilities (assets) were as follows:

	Present value of		Net defined
	defined benefit Fair value		benefit liabilities
	obligation	plan assets	(assets)
Balance at January 1, 2021	\$ 51,698	(<u>\$ 29,703</u>)	\$ 21,995
Service cost			
(To be continued)			

	Present value of defined benefit obligation	Fair value of plan assets	Net defined benefit liabilities (assets)
(Continued) Interest expenses (income) Settlement benefit Recognized in profit or loss Benefits paid Remeasurements	$ \begin{array}{r} 176 \\ (\underline{4,422}) \\ (\underline{4,246}) \\ (\underline{956}) \end{array} $	$(101) \\ (101) \\ (101) \\ 956 $	$ \begin{array}{r} 75\\(\underline{4,422})\\(\underline{4,347})\\\hline \end{array} $
Actuarial loss (benefit) -Changes in demographic hypothesis -Changes in financial	286	-	286
assumptions	(1,501)	-	(1,501)
-Experience adjustments Recognized in other comprehensive loss	(<u>2,893</u>)	(<u>453</u>)	(<u>3,346</u>)
(income)	(4,108)	(453)	(4,561)
Contributions from the employer		(885)	(885)
Balance at December 31, 2021	42,388	$(\phantom{00000000000000000000000000000000000$	()
Service cost		</td <td></td>	
Interest expenses (income)	255	$(\underline{178})$	<u> </u>
Recognized in profit or loss Benefit paid	$(\underline{255})$	$(\underline{178})$ 14,185	//
Remeasurements	(<u>14,165</u>)	14,105	
Actuarial loss (benefit)			
-Changes in demographic hypothesis	815	-	815
-Changes in financial assumptions	(3,469)	-	(3,469)
-Experience			
adjustments	194	(<u>2,296</u>)	(<u>2,102</u>)
Recognized in other			
comprehensive loss (income)	(2,460)	(<u>2,296</u>)	(<u>4,756</u>)
Contributions from the	(2,100)	()	(,750)
employer	-	(527)	(527)
Disposal of subsidiaries Balance at December 31, 2022	((<u>\$ 19,002</u>)	(

Through the defined benefit plans under the Labor Standards Law, the Company is exposed to the following risks:

1) Investment risk: The plan assets are invested in domestic and foreign equity and debt securities, bank deposits, etc. The investment is conducted at the discretion of the Bureau or under the mandated management. However, in accordance with relevant regulations, the return generated by plan assets should not be below the interest rate for a 2-year time deposit with local banks.

- 2) Interest rate risk: The decrease in interest rates on government bonds will increase the current value of the defined benefit obligation, but the return on investment in plan assets will also increase, which will have a partially offsetting effect on the net defined benefit obligation.
- 3) Salary risk: The present value of the defined benefit obligation is calculated by reference to the future salaries of plan participants. As such, an increase in the salary of the plan participants will increase the present value of the defined benefit obligation.

The actuarial valuations of the present value of the defined benefit obligation were carried out by qualified actuaries. The significant assumptions used for the purposes of the actuarial valuations were as follows:

	December 31, 2022	December 31, 2021
Discount rate	1.61%	0.59%~0.77%
Expected rate of salary increase	3.00%	3.00%

If possible reasonable change in each of the significant actuarial assumptions will occur and all other assumptions will remain constant, the present value of the defined benefit obligation would increase (decrease) as follows:

	December 31, 2022	December 31, 2021
Discount rate		
0.5% increase	(<u>\$ 1,398</u>)	(<u>\$ 2,726</u>)
0.5% decrease	<u>\$ 1,508</u>	<u>\$ 2,961</u>
Expected rate of salary increase		
0.5% increase	<u>\$ 3,058</u>	<u>\$ 5,667</u>
0.5% decrease	(<u>\$ 2,677</u>)	(<u>\$ 4,956</u>)

The sensitivity analysis presented above may not be representative of the actual change in the present value of the defined benefit obligation as it is unlikely that the change in assumptions would occur in isolation of one another as some of the assumptions may be correlated.

	December 31, 2022	December 31, 2021
Expected contributions to the plan for the next year	<u>\$ 20,460</u>	<u>\$ 32,290</u>
Average duration of the defined benefit obligation	12 years	13~20 years

19. Equity

a.	Share capital Ordinary shares		
		December 31, 2022	December 31, 2021
	Authorized shares (in thousands)	300,000	300,000
	Authorized capital	<u>\$ 3,000,000</u>	<u>\$ 3,000,000</u>
	Issued and fully paid shares (in		
	thousands)	<u> 118,742</u>	118,742
	Issued capital	<u>\$1,187,419</u>	<u>\$1,187,419</u>

As of December 31, 2022 and 2021, the number of shares authorized were 300,000 thousand shares with a par value of \$10 per share, carry one vote per share and the right to receive dividends. Among the shares authorized, there were 30,000 thousand shares reserved for the issuance of employee share option certificates.

The Board of Directors resolved on March 25, 2021 to make capital increase by issuing new shares for cash of 12,000 thousand ordinary shares with a par value of \$10 per share to repay the loans and improve the Company's financial structure. The above cash capital increase proposal was canceled by the Board of Directors on May 11, 2022 resolution.

The Company was approved by the resolution of the extraordinary shareholders' meeting on November 2, 2021 for private placement of ordinary shares. The private placement price shall not be lower than 1, 3 or 5 business days before the pricing date, and a certain percentage of the closing price of ordinary shares shall be calculated. The number of shares shall not exceed 20,000 thousand shares. On November 25, 2021, the Board of Directors resolved to issue 16,300 thousand shares at \$24 per share. The total amount of private placement was \$391,200 thousand. The base date of capital increase was November 30, 2021, and the amendment registration was completed on December 17, 2021. The difference of \$228,200 thousand between the par value and the issuance price was listed as additional paid-in capital arising from the shares issued.

Within 3 years from the delivery date, the aforesaid private placement securities shall not be resold to other parties except for the parties specified in the Securities and Exchange Act.

Besides the above-mentioned private placement of ordinary shares which are subject to restrictions on circulation and transfer in accordance with the Securities and Exchange Act, and can only be listed and traded after 3 years from the delivery date and retroactive handling for publicly issuance, the rights and obligations of private placement are the same as those of public companies which issue ordinary shares.

b. Capital surplus

	December 31, 2022	December 31, 2021
May be used to offset a deficit,		
distributed as cash dividends, or		
transferred to share capital		
<u>(Note)</u>		
Additional paid-in capital	\$216,811	\$239,224
From merger	78,174	78,174
The difference between the		
consideration received or paid		
and the carrying amount of		
the subsidiaries' net assets		
during actual disposal or		
acquisition	40,907	40,907
Treasury share transactions	-	1,908
(To be continued)		

	December 31, 2022	December 31, 2021
(Continued)		
May be used to offset a deficit		
<u>only</u>		
Changes in ownership interests		
in subsidiaries	168,773	-
Employee share option	95,908	95,908
May not be used for any purpose		
Employee share option	17,640	10,707
	<u>\$618,213</u>	<u>\$466,828</u>

Note: Such capital surplus may be used to offset a deficit; in addition, when the Company has no deficit, such capital surplus may be distributed as cash dividends or transferred to share capital (limited to a certain percentage of the Company's capital surplus and to once a year).

c. Retained earnings and dividend policy

Under the Company's dividend policy as set forth in the Articles, where the Company made a profit in a fiscal year, the profit shall be first utilized for paying taxes, offsetting losses of previous years, setting aside as a legal reserve of 10% of the remaining profit, setting aside or reversing a special reserve in accordance with the laws and regulations, and then any remaining profit together with any undistributed retained earnings shall be used by the Company's board of directors as the basis for proposing a distribution plan, which should be resolved in the shareholders' meeting for the distribution of dividends and bonuses to shareholders. For the policies on the distribution of compensation of employees and remuneration of directors, refer to compensation of employees and remuneration of directors in Note 21(9).

Dividends to shareholders can be distributed in cash or shares, of which the cash portion of dividends shall not less than 10% of the distribution. The dividend policy is proposed by the Board of Directors every year according to law, and submitted to the shareholders' meeting for resolution, subject to factors such as Company's current and future investment environment, capital demand, domestic and foreign competition conditions and capital demand budgets, as well as shareholders' interests, balancing dividends and the Company's long-term financial planning.

An appropriation of earnings to a legal reserve shall be made until the legal reserve equals the Company's paid-in capital. The legal reserve may be used to offset deficits. If the Company has no deficit and the legal reserve has exceeded 25% of the Company's paid-in capital, the excess may be transferred to capital or distributed in cash.

The amendments of the Company's Articles were resolved by the Board of Directors on May 13, 2021 and approved by the Shareholders' Meeting on August 13, 2021, which clearly stipulated that special reserve shall be allocated from the cumulative net amount of other deductions from equity in the preceding period and the cumulative net amount of increase in investment property fair value in the preceding period. If there remains any insufficiency, allocate it from the amount of the after-tax net profit for the period, plus items other than after-tax net profit for the period, that are included in the

undistributed earnings of the period. Before the amendments, the Company allocated it from the unappropriated retained earnings in the preceding period according to the law.

The Company resolved to distribute earnings and capital surplus for the years 2021 and 2020 at the Shareholders' Meetings held on June 22, 2022 and August 13, 2021 (originally scheduled for June 24, 2021, postponed due to epidemic prevention measures), the distributions were as follows:

	For the year ended December 31	
	2021	2020
Legal reserve	<u>\$ -</u>	<u>\$ </u>
Reversal of special reserve	(<u>\$135,176</u>)	(<u>\$ 7,445</u>)
Cash dividends distributed from earnings	<u>\$</u>	<u>\$</u>
Cash distributed from capital surplus	<u>\$ 22,413</u>	<u>\$ 19,123</u>
Cash dividends per share (NT\$)	<u>\$0.19992</u>	\$ 0.2

Note: The total numbers of ordinary shares outstanding were affected due to the transfer of treasury shares to employees. The cash distribution from capital surplus in 2021 was adjusted from \$0.2 per share to \$0.19992.

The appropriations of earnings and capital surplus in cash for 2022 were proposed by the Board of Directors on March 23, 2023:

	For the year ended
	December 31, 2022
Legal reserve	<u>\$ 24,397</u>
Reversal of special reserve	(<u>\$ 15,364</u>)
Cash dividends distributed from earnings	<u>\$ 68,586</u>
Cash distributed from capital surplus	<u>\$ 45,724</u>
Cash dividends per share (NT\$)	<u>\$ 1</u>

The appropriations of earnings and capital surplus in cash for 2022 are subject to the resolution of the shareholders' meeting to be held on June 21, 2023.

d. Special reserve

	For the year ended December 31	
	2022	2021
Balance at January 1	\$370,564	\$378,009
Reversal of special reserve		
Reversal of in respect of debits		
to other equity items	(<u>135,176</u>)	(<u>7,445</u>)
Balance at December 31	<u>\$235,388</u>	<u>\$370,564</u>

As of December 31, 2022 and 2021, the special reserves both were \$10,948 thousand and \$10,948 thousand for the first time using IFRSs.

The reversal amount of special reserve in 2022 refers to the part of the special reserve accrued for the difference between the market price of the parent Company's shares held

by the subsidiaries and the carrying amount based on the shareholding ratio, and the net amount which the rise of market price in the current period and the reduction in the unrealized loss of financial assets deduct the increase amount of exchange losses from exchange differences on translation of foreign financial statements.

e. Other equity

1) Exchange differences on translating the financial statements of foreign operations

5	For the year ended December 31	
	2022	2021
Balance at January 1	(\$ 75,996)	(\$ 56,189)
Exchange differences on		
translating the financial		
statements of foreign		
operations	30,642	(12,516)
Transfer to disposal groups		
held for sale	-	(7,291)
Derecognition of subsidiaries	141	
Balance at December 31	(<u>\$ 45,213</u>)	(<u>\$ 75,996</u>)

2) Unrealized gains or losses of financial assets measured at FVTOCI

C	For the year ended December 31	
	2022	2021
Balance at January 1	(\$160,354)	(\$308,915)
Recognized for the year		
Unrealized (losses) gains from		
Equity instruments	(6,299)	25,686
Cumulative unrealized gain of		
equity instruments		
transferred to retained		
earnings due to disposal		122,875
Balance at December 31	$(\underline{\$166, 653})$	$(\underline{\$160,354})$

3) Others

20222021Balance at January 1(\$ 9,514)(\$ 9,514)Derecognition of subsidiaries9,514-Balance at December 31\$(\$ 9,514)

For the year ended December 31

f. Non-controlling interests

-	For the year ended December 31	
	2022	2021
Balance at January 1	\$322,754	\$ 99,561
Net profit (Loss) for the year	16,559	(7,189)
Other comprehensive income		
(loss) of the year		
Remeasurements of defined		
benefit plan	(10)	-
(To be continued)		

	For the year ended December 31		
2022		2021	
(Continued)			
Exchange differences on			
translating the financial			
statements of foreign			
operations	8,791	(1,741)	
Share-based payment transaction	251	-	
Derecognition of subsidiaries			
(Note 25)	(173,796)	-	
Changes in ownership interests in			
subsidiaries	(416,048)	(7,745)	
Non-controlling interests increase	298,403	239,868	
Balance at December 31	<u>\$ 56,904</u>	<u>\$322,754</u>	

Changes in ownership interests in subsidiaries for the year ended December 31, 2022

In January 2022, Shanghai Infinet Technology Co., Ltd. did not proportionally participate in the cash capital increase of Hefei Spirox Technology Co., Ltd., resulting in a decrease in the shareholding ratio from 98% to 91.73%. Since it did not affect the Company's control over the subsidiary, it was handled as an equity transaction. The changes were as follows:

	Amount
Cash capital increase from non-controlling interests	\$142,047
The carrying amount of subsidiaries' net assets to be calculated	
the amount to be transferred out of non-controlling interest	
based on changes in relative equity	(<u>11,956</u>)
Equity transactions differences	<u>\$130,091</u>

In April 2022, Bright Future Cayman Limited did not proportionally participate in the cash capital increase of VESP Technology Co., Ltd., resulting in a decrease in the shareholding ratio from 100% to 75.59%. Since it did not affect the Company's control over the subsidiary, it was handled as an equity transaction. The changes were as follows:

	Amount
Cash capital increase from non-controlling interests	\$142,006
Advance receipts for ordinary share recognized on December	
31, 2021	170,049
The carrying amount of subsidiaries' net assets to be calculated	
the amount to be transferred out of non-controlling interest	
based on changes in relative equity	(<u>72,516</u>)
Equity transactions differences	<u>\$239,539</u>

In June 2022, Bright Future Cayman Limited completed the amendment registration of employee share purchase, which caused the shareholding ratio of Spirox Cayman Corporation to drop from 100% to 80.77%. In addition, Bright Future Cayman Limited handled the non-proportional cash capital increase on June 14, 2022, and Spirox Cayman Corporation did not proportionally participate in it, resulting in an increase in the shareholding ratio from 80.77% to 86.82%. Since it did not affect the Company's control

over the subsidiary, it was handled as an equity transaction. The changes were as follows:

	Amount
Cash capital increase from non-controlling interests	\$ 15,165
Advance receipts for ordinary share recognized on December	
31, 2021	26,292
The carrying amount of subsidiaries' net assets to be calculated	
the amount to be transferred out of non-controlling interest	
based on changes in relative equity	(<u>25,878</u>)
Equity transactions differences	<u>\$ 15,579</u>

In October 2022, Spirox Cayman Corporation bought back the shares of Bright Future Cayman Limited held by resigned employees, resulting in an increase in the shareholding ratio from 86.82% to 87.08%. Since it did not affect the Company's control over the subsidiary, it was handled as an equity transaction. The changes were as follows:

	An	nount
Cash consideration received from non-controlling interests	(\$	815)
The carrying amount of subsidiaries' net assets to be calculated		
the amount to be transferred out of non-controlling interest		
based on changes in relative equity		456
Equity transaction difference	(<u>\$</u>	<u>359</u>)

Due to the above-mentioned changes in shareholding ratio, Spirox Cayman Corporation adjusted the recognition of effects of investment accounted for using equity method that was not held at proportionate shareholding ratio. The recognition of an increase in changes in ownership equity of subsidiaries was \$31,198 thousand.

The equity transaction for the year ended December 31, 2022 increased \$416,048 thousand for capital surplus-changes in ownership interests in subsidiaries.

Changes in ownership interests in subsidiaries for the year ended December 31, 2021

In 2021, Bright Future Cayman Limited ("BF Limited") signed a share option contract with employees, and received a capital increase of US\$950 thousand (equivalent to NT\$26,292 thousand) from the investor. As of December 31, 2021, the amendment registration has not been completed.

VESP Technology Co., Ltd. ("VESP Ltd.") and investor A signed a shareholders agreement of VESP Ltd. and a capital increase agreement on August 31, 2021, and received RMB39,500 thousand (NT\$170,049 thousand) in September 2021 from investors including investor A. As of December 31, 2021, the agreement terms of capital increase have not yet completed, the amendment registration has not yet made.

In December 2021, Spirox Cayman Corporation did not participate in the cash capital increase of Maximo (Shanghai) Trading Co. according to the shareholding ratio, resulting in a decrease in the shareholding ratio. Since it does not affect the Company's control over the subsidiary, it was classified as equity transactions, resulting in Spirox Cayman Corporation's shareholding of Maximo (Shanghai) Trading Co. decreased from 51.02% to 44.79%, the changes were as follows:

	Amount
Cash capital increase of non-controlling interests	\$ 43,440
The carrying amount of subsidiaries' net assets to be calculated	
the amount to be transferred out of non-controlling interest	
based on changes in relative equity	(<u>35,705</u>)
Equity transaction difference	(<u>\$ 7,735</u>)

In December 2021, Shanghai Infinet Technology Co., Ltd. transferred part of Hefei Spirox Technology Co., Ltd.'s shares. Since it did not affect the Company's control over the subsidiary, it was classified as equity transactions, resulting in Shanghai Infinet Technology Co., Ltd.'s shareholding of Hefei Spirox Technology Co., Ltd. decreased from 100% to 98%, the changes were as follows:

	Am	nount
Consideration received in cash	\$	87
The carrying amount of subsidiaries' net assets to be calculated		
the amount to be transferred out of non-controlling interest		
based on changes in relative equity	(<u> 77</u>)
Equity transaction difference	<u>\$</u>	10

The equity transactions for the year ended December 31, 2021 increased \$7,745 thousand for capital surplus-changes in ownership interests in subsidiaries.

g. Treasury shares

1) Reasons and quantities of shares reacquired:

iteasons and quantitie	s of shares reacquired.		
•	•	December	31, 2022
		Shares (in	
Reacquired from	Purpose of reacquired	thousands)	Amount
The Company HIBON INVESTMENT	For transferring shares to employees Subsidiary held shares of the	4,917	\$ 131,593
CORPORATION	Company	355	16,944
	1 2	5,272	<u>\$ 148,537</u>
		December	r 31, 2021
		Shares (in	
Reacquired from	Purpose of reacquired	thousands)	Amount
The Company HIBON INVESTMENT	For transferring shares to employees Subsidiary held shares of the	6,725	\$ 179,975
CORPORATION	Company	355	16.944
	Company	7.080	\$ 196,919

- 2) According to the Securities and Exchange Act, the number of shares bought back may not exceed 10% of the total number of issued and outstanding shares of the Company. The total amount of the shares bought back may not exceed the amount of retained earnings plus premium on capital shares plus realized capital surplus.
- 3) The treasury shares held by the Company shall not be pledges in accordance with the Securities and Exchange Act, nor shall they be entitled to dividend distributions and voting rights. Shares of the Company held by the subsidiaries are treated as treasury shares, except that they cannot participate in the Company's cash capital increase and have no voting rights; they enjoy the same rights as ordinary shareholders.

- 4) According to the Securities and Exchange Act, the shares bought back by the Company for transferring shares to employees shall be transferred within 3 years from the date of buyback. The shares not transferred within the said time limit shall be deemed as not issued by the Company, and amendment registration for the shares cancelling shall be processed. Where the buyback was required to maintain the Company's credit and shareholders' rights and interests, the shares so purchased shall be cancelled and the amendment registration shall be affected within 6 months from the date of buyback. The Board of Directors resolved on May 12, 2020 to amend the time limit set out in Article 3 of the "procedures of transferring shares to employees for the first time buyback in 2018" from 3 years to 5 years in accordance with Article 28-2 of the Securities and Exchange Act amended on June 21, 2019.
- 5) The 8,000 thousand treasury shares of the Company's sixth buyback were transferred in installments as follows:

For the first transfer to employees, the total of 1,035 thousand shares were transferred with an amount of \$27,697 thousand, and the subscription base date was set as July 28, 2020. (The treasury shares transferred as employees share option was completed on July 28, 2020.)

For the second transfer to employees, the total of 140 thousand shares were transferred with an amount of \$3,746 thousand, and the subscription base date was set as February 1, 2021.

For the third transfer to employees, the total of 45 thousand shares were transferred with an amount of \$1,204 thousand, and the subscription base date was set as March 26, 2021.

For the fourth transfer to employees, the total of 55 thousand shares were transferred with an amount of \$1,472 thousand, and the subscription base date was set as August 13, 2021.

For the fifth transfer to employees, the total of 46 shares were transferred with an amount of \$1,231 thousand, and the subscription base date was set as January 21, 2022.

For the sixth transfer to employees, the total of 47 thousand shares were transferred with an amount of \$1,258 thousand, and the subscription base date was set as March 24, 2022.

For the seventh transfer to employees, the total of 695 thousand shares were transferred with an amount of \$18,598 thousand, and the subscription base date was set as August 11, 2022.

For the eighth transfer to employees, the total of 1,020 thousand shares were transferred with an amount of \$27,295 thousand, and the subscription base date was set as November 9, 2022.

6) The subsidiary, HIBON INVESTMENT CORPORATION held 355 thousand shares of the Company's share on December 31, 2022 and 2021, and the average book value per share were \$47.73, respectively. The shares were registered as treasury shares, and the fair value of each share was \$24.75 and \$29.90, respectively.

20. Operating revenue

	For the year ended December 31		
	2022	2021	
Revenue from contracts with customers			
Sales revenue	\$ 1,644,002	\$ 2,439,828	
Service revenue	250,192	178,332	
Repair and maintenance revenue	19,159	27,180	
Other operating revenue	1,292	899	
	<u>\$ 1,914,645</u>	\$ 2,646,239	

The revenue of the Company comes from sales revenue transferred at a certain point in time and service and repair and maintenance revenue gradually transferred over time.

a. Contract balances

	December 31, 2022	December 31, 2021
Contract liability-current	<u>\$ 94,669</u>	<u>\$ 83,259</u>

Changes in contract liabilities are primarily attributable to differences in the timing of satisfaction of performance obligations and the timing of payment by customers.

b. Disaggregation of revenue

	For the year ende	ed December 31	
By region	2022	2021	
Taiwan	\$ 314,693	\$ 375,430	
China	1,572,432	2,257,804	
Others	27,520	13,005	
	<u>\$ 1,914,645</u>	<u>\$ 2,646,239</u>	

c. Revenue of products

	For the year ended December 31		
	2022	2021	
Semiconductor equipment	\$ 1,644,002	\$ 2,439,828	
Service revenue	250,192	178,332	
Repair and maintenance revenue	19,159	27,180	
Other operating revenue	1,292	899	
	<u>\$ 1,914,645</u>	<u>\$ 2,646,239</u>	

21. Net profit for the continuing operations

a. Other operating income and expenses, net

a. Other operating income and expense	.5, 1101	
	For the year end	nded December 31
	2022	2021
Gains on disposal of property, plant and equipment	\$ 2,046	\$ 2,891
Losses (gains) on lease modification	n (<u>269</u>)	9
	<u>\$ 1,777</u>	<u>\$ 2,900</u>

b. Interest income	For the year end	led December 31
	2022 2	
Bank deposits	\$ 7,192	\$ 5,737
Other interest income	11,268	-
	<u>\$ 18,460</u>	\$ 5,737
	<u> </u>	<u>+</u>
c. Other income	Ean tha waan and	lad Daamahan 21
		led December 31
Dentingener	<u>2022</u>	<u> </u>
Rent income	\$ 10,597	\$ 10,081
Dividend revenue	1,103	1,137
Government grants	17,682	16,946
Other income	15,783	8,643
	<u>\$ 45,165</u>	<u>\$ 36,807</u>
d. Other gains or losses		
		led December 31
	2022	2021
Gains on financial assets at	¢ 224255	¢ 000
FVTPL, net	\$ 234,266	\$ 800
Net foreign exchange gain (loss)	5,918	(5,932)
Miscellaneous expenses	(1,345)	(11,008)
Net profit of derecognition of subsidiaries and disposal group		
held for sale (Note 13 and 25)	472,109	8,402
Impairment loss	(10,858)	
impariment 1855	<u>\$ 700,090</u>	(\$ 7,738)
	<u>\$ 700,070</u>	$\left(\frac{\psi}{1,130}\right)$
e. Financial costs		
		led December 31
_	2022	2021
Interest expenses		
Bank loans	\$ 24,092	\$ 28,058
Lease liabilities	1,704	2,544
	<u>\$ 25,796</u>	<u>\$ 30,602</u>
f. Depreciation and amortization		
	· · · · · · · · · · · · · · · · · · ·	led December 31
	2022	2021
An analysis of depreciation by function		
Operating costs	\$ 151,649	\$ 131,196
Operating expenses	53,400	58,009

An analysis of amortization by function Operating costs Operating expenses

\$

\$

1,455

6,476

7,931

\$

\$

1,787

4,319

6,106

g. Research and development experientere	recognized us expenses	do modriod	
	For the year ended December 31		
	2022	2021	
Research and development			
expenses	<u>\$ 58,715</u>	<u>\$ 126,652</u>	
h. Employee benefit expenses			
	For the year end	led December 31	
	2022	2021	
Post-employment benefits			
Defined contribution plans	\$ 11,305	\$ 13,204	
Defined benefit plans (Note 18)	77	(4,347)	
Other employee benefits	509,121	543,558	
	<u>\$ 520,503</u>	<u>\$ 552,415</u>	
Summary by function			
Operating costs	\$ 115,010	\$ 88,743	
Operating expenses	405,493	463,672	
	<u>\$ 520,503</u>	<u>\$ 552,415</u>	

g. Research and development expenditures recognized as expenses as incurred

i. Compensation of employees and remuneration of director

In accordance with the Company's Articles of Incorporation, the Company allocates no less than 2% and no higher than 5% for the distributions of compensation to employees and remuneration to directors, respectively, from the balance after deducting the cumulative losses depends on the condition of current year benefit. The recipients of cash or share distributions for employees' compensation include employees of affiliated companies who meet certain criteria. 2022 and 2021 employees' compensation and directors' remunerations were resolved by the Board of Directors on March 23, 2023 and March 23, 2022, respectively. The resolutions were as follows:

	For the year ende	For the year ended December 31	
	2022 2021		
Compensation of employees	\$ 11,982	\$	-
Remuneration of directors	-		-

If there is any change in the amount after the adoption of the annual consolidated financial statements, the change in accounting estimate will be adjusted and recorded in the following year.

The Company held board meetings on March 23, 2022 and March 25, 2021, respectively to decide not to allocate remunerations to employees and directors, and the annual financial report did not recognize the relevant amount.

	For the year ended December 31			
	20	21	20	20
	Compensation	Remuneration	Compensation	Remuneration
	of employees	of directors	of employees	of directors
Amount to be				
distributed resolved				
by the board of				
directors	<u>\$ </u>	<u>\$ </u>	<u>\$ -</u>	<u>\$</u>
Amount recognized in				
annual financial				
statements	<u>\$ </u>	<u>\$ -</u>	<u>\$ -</u>	<u>\$ -</u>
Information on cor	npensation of er	nployees and re	muneration of di	irectors resolved
by the Company's boa	and of directors	in 2022 and 2	021 is available	e at the Market

by the Company's board of directors in 2022 and 2021 is available at the Market Observation Post System website of the Taiwan Stock Exchange.

22. Income tax for the continuing operations

a. Income tax recognized in profit or loss

Major components of tax expense recognized are as follows:

	For the year ended December 31			
	2022	2021		
Current tax				
In respect of the current year	\$ 3,352	\$ 2,291		
Adjustments for prior year	780	3,238		
	4,132	5,529		
Deferred tax				
In respect of the current year	49,423	3,914		
Income tax expense recognized in				
profit or loss	<u>\$ 53,555</u>	<u>\$ 9,443</u>		

A reconciliation of accounting profit and income tax expense and the applicable tax rate is as follows:

	For the year ended December 31			
	2022	2021		
Profit (loss) before tax for				
continuing operations	<u>\$ 317,099</u>	(<u>\$ 349,536</u>)		
Tax expense (income) calculated				
at statutory rate (Note)	\$ 48,731	(\$ 130,216)		
Nondeductible expenses in				
determining taxable income	(33,558)	49,202		
Tax-exempt income	-	(1,688)		
Unrecognized loss carryforwards				
and deductible temporary				
differences	34,256	88,683		
Adjustments for prior years	780	3,238		
Tax effects of payment of foreign				
tax credit	3,346	224		
Income tax expense recognized in				
profit or loss	<u>\$ 53,555</u>	<u>\$ 9,443</u>		

Note: The applicable tax rate is based on calculation of the applicable income tax rate of the relevant National income.

	For the year ended December 31			
	2022	2021		
Deferred tax				
In respect of the current year				
- Remeasurement of defined				
benefit plan	(\$ 952)	(\$ 912)		
- Translation of foreign				
operations	(5,873)	3,128		
	(<u>\$ 6,825</u>)	<u>\$ 2,216</u>		
c. Current tax assets and liabilities				
	December 31, 2022	December 31, 2021		
Current tax assets				
Tax refund receivable	<u>\$ 768</u>	<u>\$ 8,041</u>		
Current tax liabilities	<u>\$ 3,137</u>	<u>\$ 1,549</u>		

b. Income tax expense (income) recognized in other comprehensive income

d. Deferred tax assets and liabilities

The movements of deferred tax assets and liabilities were as follows:

For the year ended December 31, 2022 Recognized in										
		ginning alance	in p	ognized profit or loss	com	other prehensive ncome	hange erence		osal of idiaries	nding llance
Deferred tax assets Temporary differences Unrealized										
exchange loss	\$	6,573	(\$	5,853)	\$	-	\$ 324	\$	-	\$ 1,044
Leave payable Severance pay		110		47		-	-	(157)	-
payable Unrealized gross		-		490		-	-	(490)	-
profit		385	(241)		-	-		-	144
Defined retirement benefit plans Exchange differences on		337		-		7	-	(344)	-
translation of foreign operations	<u>\$</u>	<u>16,681</u> 24,086	(<u>\$</u>	<u>-</u> <u>5,557</u>)	(5,873) 5,866)	\$ 324	(<u>\$</u>	<u> </u>	\$ <u>10,808</u> 11,996
Deferred tax liabilities Temporary differences										

(To be continued)

	Beginning balance	Recognized in profit or loss	Recognized in other comprehensive income	Exchange difference	Disposal of subsidiaries	Ending balance
(Continued)						
Gains on foreign investments accounted for using equity method	\$ 88,921	\$ 37,503	\$-	\$-	\$-	\$ 126,424
Acquisition from business						
combination	3,472	(486)	-	-	-	2,986
Defined retirement						
benefit plans Unrealized exchange	7,104	94	959	-	(166)	7,991
income		6,755			(<u>1,501</u>)	5,254
	<u>\$ 99,497</u>	<u>\$ 43,866</u>	<u>\$ 959</u>	<u>\$</u> -	(<u>\$ 1,667</u>)	\$ 142,655

For the year ended December 31, 2021

	Beginning balance	Recognized in profit or loss	Recognized in other comprehensive income	Exchange differences	Ending balance
Deferred tax assets					
Temporary differences	• • • • • •		.		.
Unrealized exchange losses	\$ 8,312	(\$ 1,975)	\$ -	\$ 236	\$ 6,573
Leave payable	120	(10)	-	-	110
Unrealized gross profit of					
sales	626	(241)	-	-	385
Defined retirement benefit					
plans	1,398	(1,303)	242	-	337
Exchange differences of					
foreign operating					
institutions	13,553		3,128	<u> </u>	16,681
	<u>\$ 24,009</u>	(<u>\$ 3,529</u>)	<u>\$ 3,370</u>	<u>\$ 236</u>	<u>\$ 24,086</u>
Deferred tax liabilities					
Temporary differences					
Gains on foreign					
investments accounted		A	A	ф.	\$
for using equity method	\$ 88,921	\$ -	\$ -	\$ -	\$ 88,921
Acquired in business					
combinations	3,958	(486)	-	-	3,472
Defined retirement benefit					
plans	5,079	871	1,154		7,104
	<u>\$ 97,958</u>	<u>\$ 385</u>	<u>\$ 1,154</u>	<u>\$ -</u>	<u>\$ 99,497</u>

e. Unrecognized deductible temporary differences of deferred tax assets in the consolidated balance sheets

	December 31, 2022	December 31, 2021
Deductible temporary differences	<u>\$ 73,536</u>	<u>\$ 37,094</u>

f. Income tax assessments

The income tax returns of the Company through 2020 and its subsidiaries in Taiwan through 2020 have been assessed by the tax authorities.

23. Earnings per share

		Unit: NT\$ per share
	For the year ende	ed December 31
	2022	2021
Basic earnings (loss) per share		
From continuing operations	\$ 2.17	(\$ 3.71)
From discontinued operations	(<u>\$ 0.03</u>)	<u>\$ 0.01</u>
Total basic earnings (loss) per share	<u>\$ 2.14</u>	(<u>\$ 3.70</u>)
Diluted earnings (loss) per share		
From continuing operations	\$ 2.16	(\$ 3.71)
From discontinued operations	(<u>\$ 0.03</u>)	<u>\$ 0.01</u>
Total diluted earnings (loss) per		
share	<u>\$ 2.13</u>	(<u>\$ 3.70</u>)

The earnings and weighted average number of ordinary shares outstanding in the computation of earnings per share for the continuing operations were as follows:

Net profit (loss) for the year

Net profit (loss) for the year				
	For the year ended December 31			
	2022	2021		
Net profit (loss) attributable to the				
Company's owners	\$ 240,156	(\$ 357,474)		
Less: Gains of discontinued operations used in the computation of basic	(2.007.)	1 407		
earnings per share	(3,007)	1,497		
Net profit (loss) of continuing operations used in the computation of basic earnings per share	243,163	(358,971)		
Effect of dilutive potential ordinary shares	<u>-</u>			
Net profit (loss) of continuing operations used in the computation				
of diluted earnings per share	<u>\$ 243,163</u>	(<u>\$ 358,971</u>)		

The weighted average number of ordinary shares outstanding (in thousand shares)was as follow:

	For the year ended December 31		
	2022	2021	
Weighted average number of ordinary			
shares used in the computation of			
basic earnings per share	112,086	96,721	
Effect of potentially dilutive ordinary			
shares:			
Compensation to employees	484		
Weighted average number of ordinary			
shares used in the computation of			
diluted earnings per share	112,570	96,721	

If the Company has the option to pay employees in shares or cash, the calculation of diluted earnings per share assumes that employee compensation will be paid in shares and is included in the weighted-average number of ordinary shares outstanding for the purpose of calculating diluted earnings per share when the potential ordinary shares have a dilutive effect. The dilutive effect of these potential ordinary shares will continue to be considered in the calculation of diluted earnings per share prior to the issuance of employee compensation shares in the following year.

- 24. Share-based payment arrangements
 - a. Share option plan of the Company

In order to attract and retain professional talents demanded, and to bring employees together and feel a sense of belonging to the Company, the Company and its subsidiary, VESP Technology Corporation ("VESP Corp.") offered a total of 2,960 thousand units and 6,387 thousand units of employee share option on January 12, 2022 and April 1, 2020, respectively, to jointly create corporate interests. In addition, to jointly create the interests of the Company and shareholders with the strategic partners and professionals needed for the business operation of VESP Corp. and its affiliated enterprises, there were 450 thousand units and 811 thousand units of share option provided for specific individuals as an incentive mechanism.

Each unit of share option can subscribe for one ordinary share of the subsidiary, Bright Future Cayman Limited ("BF Limited"), and the subscription price is RMB 1 per share. The lifetime of the share option is 0.112 year and 0.072 year, respectively.

According to the employee share subscription method and related contracts, employees shall maintain their employment status of the Company and its subsidiaries within 3 years from the signing date and gradually vest during the employment. If an employee loses his/her status as an employee, the employee shall compensate 1.5 times the total subscription price, and the amount of compensation shall be the shares of BF Limited held by him/her to be purchased by Spirox Cayman Corporation, the shareholder of BF Limited, at the original contract price as subscription price. From the capital increase base date, any share subscribed by the employees shall not be transferred within 2 years. In addition, under certain conditions, employees may request Spirox Cayman Corporation to purchase the shares of BF Limited held by them.

According to the employee share subscription method and related contracts signed with the specific person, this person must aggressively contribute to knowledge or technique required for the business operation of VESP Corp. and its affiliated enterprises within 3 years from the signing date, and this person agrees to this statement that will be fully determined by VESP Corp. If this person violates the contracts, he/she shall compensate 1.5 times the total subscription price, and the amount of compensation shall be the shares of BF Limited held by him/her to be purchased by Spirox Cayman Corporation, the shareholder of BF Limited, at the original contract price as subscription price. From the capital increase base date, any share subscribed by the person shall not be transferred within 2 years. In addition, under certain conditions, the specific person may request Spirox Cayman Corporation to purchase the shares of BF Limited held by him/her.

	For the year ended December 31, 2022			For the year ended December 31, 2021				
		Weig	hted-		Weig	shted-		
	Number of	aver	age	Number of	ave	rage		
	options (in	exercise price		exercise price		options (in	exercis	se price
Share option	thousands)	(RN	/IB)	thousands)	(RN	MB)		
Beginning balance	7,198	\$	1	7,198	\$	1		
Granted	3,410		1	-		-		
Vested	-		-	-		-		
Expired	(<u>615</u>)		-			-		
Ending balance	<u> </u>			7,198				
Weighted-average								
fair value of								
share option								
granted (RMB)	<u>\$ 0.075~0.079</u>			<u>\$ 0.075</u>				

The relevant information of share option are as follows:

The Company uses the Binomial Option Pricing Model ("CRR model") for the subscription of shares granted on January 12, 2022 and April 1, 2020, respectively. The input values used in the CRR model are as follows:

	January 12, 2022	April 1, 2020
Lifetime (Year)	0.112	0.072
Risk-free interest rate	2.00%	1.41%
Expected volatility	25.77%	39.58%
Expected dividend yield	-	-
Strike price (RMB)	1.000	1.000
Current price (RMB)	1.065	1.052
Fair value of share option (RMB)	0.079	0.075

The weighted-average values of the share option are RMB 0.079 and RMB 0.075 per unit, respectively. The compensation costs recognized in 2022 were \$3,581 thousand.

b. Share option plan of the employee

The Company signed a treasury share transfer contract (seniority plan) with the employees of the Company and its subsidiary, Jetek Technology Corp., and signed a treasury share transfer contract (performance achievement plan) with the employees of the Company in October 2020. According to the treasury share transfer method and related contracts, the main terms are as follows:

1) Seniority plan

The contract stipulates that the total number of shares to be subscribed is 4,410 thousand shares, and the number of shares to be subscribed shall be submitted within the aforesaid total number of shares on seven specific dates agreed in the contract. The subscription price is based on NT\$27 per share or the employee's subscription price of treasury shares approved by the board of directors and the shareholders' meeting, whichever is lower. The employee must maintain the current employment status of the Company and its subsidiaries by December 31, 2022; if the employment

identity is lost, the employee shall compensate the Company for the number of shares subscribed multiplied by \$10.

As of the audit report date, the employee share option plan has offered 7 times subscription of treasury shares, and the information is as follows:

	Approved by Board of	Base date of	
_	Directors	subscription	Shares subscribed
-	2021.01.29	2021.02.01	140
	2021.03.25	2021.03.26	65
	2021.08.11	2021.08.13	55
	2022.01.20	2022.01.21	46
	2022.03.23	2022.03.24	34
	2022.08.10	2022.08.11	660
	2022.11.08	2022.11.09	1,020

2) Performance achievement plan

The contract stipulates that the total number of shares to be subscribed is 1,065 thousand shares, and the number of shares to be subscribed shall be submitted within the maximum number of shares on five specific dates agreed in the contract. The subscription price is based on NT\$27 per share or the employee's subscription price of treasury shares approved by the board of directors and the shareholders' meeting, whichever is lower. Employees shall be current employees of the Company or its subsidiaries when receiving the share subscription.

As of the audit report date, the employee share option plan has offered two times subscription of treasury shares, and the information is as follows:

Approved by Board of	Base date of	
Directors	subscription	Shares subscribed
2022.03.23	2022.03.24	13
2022.08.10	2022.08.11	35

The relevant information of the treasury share transfer contract is summarized as follows:

	Performance				
	achievement plan		Senior	ity plan	
		Weighted-		Weighted-	
	Number of	average	Number of	average	
For the year ended	options (in exercise price		options (in	exercise price	
December 31, 2022	thousands)	(NTD)	thousands)	(NTD)	
Beginning balance	471	\$ 27.00	3,385	\$ 27.00	
Granted	-	-	-	-	
Vested	(48)	21.54	(1,760)	21.09	
Expired	(<u>349</u>)	21.00	(<u>705</u>)	21.00	
Ending balance	74	21.00	920	21.00	

	Perfor	mance				
	achievement plan		Senior	rity plan		
		Weighted-			Weig	ghted-
	Number of	avera	ige	Number of	ave	rage
For the year ended	options (in	exercise	price	options (in	exercis	se price
December 31, 2021	thousands)	(NT]	D)	thousands)	(N'	ΓD)
Beginning balance	905	\$	27	4,225	\$	27
Granted	-		-	-		-
Vested	-		-	(240)		27
Expired	(<u>434</u>)		27	(<u>600</u>)		27
Ending balance	471		27	3,385		27

The extraordinary shareholders' meeting of the Company resolved for private placement of ordinary shares on November 2, 2021. Due to changes of the Company's ordinary shares, the transfer price shall be adjusted from \$27 to \$23 per share according to the formula stipulated in the share buyback for employee transfer method. And the shareholders' meeting on June 22, 2022 resolved that the transfer price of treasury shares to employees at a price lower than the average price of the actual buyback shares was adjusted from \$23 to \$21 per share.

Unit: In thousands of shares

		Fair val	ue on grant
Grant date	Shares issued	(date
2021.01.29	140	\$	2.32
2021.03.25	45	\$	8.65
2021.08.13	55	\$	3.09
2022.01.20	46	\$	8.65
2022.03.23	47	\$	5.00
2022.08.11	695	\$	5.15
2022.11.09	1,020	\$	6.01
	2021.01.29 2021.03.25 2021.08.13 2022.01.20 2022.03.23 2022.08.11	2021.01.29 140 2021.03.25 45 2021.08.13 55 2022.01.20 46 2022.03.23 47 2022.08.11 695	Grant dateShares issuedor2021.01.29140\$2021.03.2545\$2021.08.1355\$2022.01.2046\$2022.03.2347\$2022.08.11695\$

The Company uses the Binomial Option Pricing Model and Black-Scholes Model for the share-based payment transaction granted, respectively. The input values used in the models are as follows:

January 2021	March 2021	August 2021	January 2022
\$ 29.15	\$ 35.65	\$ 30.00	\$ 31.65
\$ 27.0	\$ 27.0	\$ 27.0	\$ 23.0
44.880%	41.78%	43.56%	33.28%
0.02 year	0.02 year	0.032 year	0.036 year
0.00%	0.00%	0.00%	0.00%
0.1053%	0.1099%	0.1199%	0.3907%
	\$ 29.15 \$ 27.0 44.880% 0.02 year 0.00%	\$ 29.15 \$ 27.0 \$ 20.0 \$ 20.00 \$ 20.00 \$ 20.00 \$ 0.00 \$ 20.00 \$ 0.00 \$ 20.00 \$ 0.000 \$ 0.0000 \$ 0.000 \$ 0.0000 \$ 0.00000 \$ 0.0000 \$ 0.0000 \$ 0.0000 \$ 0.0000 \$ 0.0000 \$ 0.0000 \$ 0.0000 \$ 0.00000 \$ 0.0000 \$ 0.0000 \$ 0.0000 \$ 0.0000 \$ 0.00000 \$ 0.00000 \$ 0.00000 \$ 0.00000 \$ 0.000000 \$ 0.00000 \$ 0.00000 \$ 0.00000000 \$ 0.0000000000 \$ 0.0000000000 \$ 0.00000000	\$ 29.15 \$ 35.65 \$ 30.00 \$ 27.0 \$ 27.0 \$ 27.0 44.880% 41.78% 43.56% 0.02 year 0.02 year 0.032 year 0.00% 0.00% 0.00%

			November
	March 2022	August 2022	2022
Share price on grant	\$ 28.00	\$ 26.15	\$ 27.00
date			
Exercise price	\$ 23.0	\$ 21.0	\$ 21.0
Expected volatility	32.47 %	28.82 %	28.17 %
Lifetime	0.036 year	0.028 year	0.028 year
Expected dividend yield	0.00 %	0.00 %	0.00 %
Risk-free interest rate	0.5614 %	0.7756 %	0.9900 %

The compensation costs recognized in 2022 and 2021 were \$3,603 thousand and \$11,401 thousand, respectively.

25. Derecognition of subsidiaries

The Company lost control of Maximo (Shanghai) Trading Co. on January 19, 2022, and it was derecognized from a subsidiary of the Company and transferred to an affiliated enterprise. Then it disposed of all shares on December 6, 2022, please refer to Note 13 for details.

a. Consideration received

b.

Proceeds from disposal of investments	<u>Janu</u> <u>\$</u>	ary 19, 2022 65,004
Analysis of assets and liabilities on the date control was lost		
	Ianu	ary 19, 2022
Current assets	54114	ury 19, 2022
Cash and cash equivalents	\$	150,016
Financial assets measured at amortized cost-current		8,696
Accounts receivable		991,434
Other receivable		413,460
Inventories		192,944
Prepayments		134,487
Non-current assets		
Property, plant and equipment		122
Right-of-use assets		5,511
Intangible assets		512
Other non-current assets		925
Current liabilities		
Short-term borrowings	(788,200)
Contract liabilities	(40,496)
Accounts payable	(379,471)
Other payables	(172,015)
Lease liabilities	(4,335)
Non-current liabilities		
(To be continued)		

		Janua	ry 19, 2022
((Continued)		
	Long-term borrowings	(288,229)
	Lease liabilities	Ì	1,268)
D	Disposals of assets, net	$\overline{\$}$	224,093
		<u></u>	,
c. L	oss on disposal of subsidiaries		
		Jar	uary 1 to
		Janua	ry 19, 2022
F	air value of residual investments	\$	61,524
C	onsideration received		65,004
Ν	let assets disposed of	(224,093)
	Ion-controlling interests		123,721
С	umulative exchange differences from former		
	subsidiaries reclassified to profit or loss		7,625
O	Other equity(Put right)	(9,514)
		、 <u> </u>	24,267
G	boodwill to former subsidiaries	(35,336)
Ν	let loss recognized	$\overline{(\$}$	11,069)
		\ <u></u>	/
d. N	let cash outflow from disposal of subsidiaries		
		Januar	y 1 to March
		3	1, 2022

	31, 2022
Consideration received in cash	\$ 65,004
Less: Other current liabilities(Advance receipts for	
ordinary share recognized on December 31, 2021)	(48,748)
Less: Balance of cash and cash equivalents disposed	(<u>150,016</u>)
	(<u>\$ 133,760</u>)

The Board of Directors of the Company resolved on November 8, 2022 to dispose all shares of VESP Technology Co., Ltd., including its subsidiaries, Global Future Investment Limited and VESP Technology Corporation, and transferred to the investor, Centre Testing International Group Co. Ltd. The shares had been settled and the amendment registration was completed on December 29, 2022. VESP Technology Co., Ltd., VESP Technology Corporation and Global Future Investment Limited are no longer subsidiaries of the Company.

a. Consideration received

Proceeds from disposal of investments (classified as	
other receivables)	<u>\$ 359,353</u>

December 29, 2022

As of auditors' report date, the above proceeds from disposal of investments were recovered \$287,482 thousand.

b. Analysis of assets and liabilities on the date control was lost

	December 29, 2022
Current assets	
Cash and cash equivalents	\$ 45,166
Financial assets at amortized cost-current	650
Notes receivable	193
Accounts receivable	195,397
Inventories	29,317
Prepayments	14,087
Other current assets	3
Non-current assets	
Property, plant and equipment	707,695
Right-of-use assets	14,308
Intangible assets	2,965
Deferred tax assets	992
Other non-current assets	19,634
Current liabilities	
Short-term borrowings	(228,005)
Contract liabilities	(179)
Accounts payable	(169,175)
Other payables	(188,894)
Lease liabilities	(5,857)
Current portion of long-term borrowings and notes	
payable	(115,046)
Other current liabilities	(1,312)
Non-current liabilities	
Long-term borrowings	(102,290)
Deferred tax liabilities	(1,667)
Lease liabilities	(8,911)
Other non-current liabilities	(2,692)
Long-term notes payable	(
Disposal of net assets	\$ 205,140

c. Profit on disposal of subsidiaries

-	January 1 to
	December 29, 2022
Consideration received	\$ 359,353
Net assets disposed of	(205,140)
Non-controlling interests	50,075
Cumulative exchange differences from former	
subsidiaries reclassified to profit or loss	(141)
Capital surplus	239,539
Net Profit	<u>\$ 443,686</u>

d. Net cash flows generated from disposal of subsidiaries

	January 1 to
	December 29, 2022
Consideration received in cash	\$ 359,353
Less: Other receivables	(359,353)
Less: Balance of cash and cash equivalents	(<u>45,166</u>)
	(<u>\$ 45,166</u>)

26. Cash flows information

a. Non-cash transaction

The Company had the following non-cash transaction investments in 2022 and 2021:

	For the year ended December 31			
	2022	2021		
Affects cash and non-cash investments				
Additions of property, plant and				
equipment	\$ 122,549	\$ 302,854		
Inventories transferred into property,				
plant and equipment	(24,631)	(31,695)		
Increase in other payable	46,510	(
Cash paid for property, plant and				
equipment	<u>\$ 144,428</u>	<u>\$ 223,936</u>		

b. Changes in liabilities from financing activities

For the year ended December 31, 2022

For the year ended December 51, 2022						
			Non-casl	n changes		
				Effect of		
	January 1,		Increase of	exchange		December
	2022	Cash flows	leasing	rate changes	Other (Note)	31, 2022
Short-term borrowings	\$489,136	(\$168,864)	\$ -	\$ 475	(\$203,595)	\$ 117,152
Long-term borrowings	592,968	(59,246)	-	25,507	(217,601)	341,628
Long-term notes						
payable	-	1,239	-	-	(1,239)	-
Guarantee deposits	1,896	(90)	-	-	-	1,806
Lease liabilities	52,323	(<u>21,985</u>)	6,386	(<u>361</u>)	(<u>20,561</u>)	15,802
	<u>\$1,136,323</u>	(<u>\$248,946</u>)	<u>\$ 6,386</u>	<u>\$ 25,621</u>	(<u>\$442,996</u>)	<u>\$476,388</u>
			~			

Note: Others mainly refers to the reductions of disposals of subsidiaries' liabilities and lease modifications.

For the year ended December 31, 2021

For the year ended December 51, 2021						
			Non-cas	h changes		
				Effect of		
	January 1,		Increase of	exchange rate		December
	2021	Cash flows	leasing	changes	Other (Note)	31,2021
Short-term borrowings	\$1,924,757	(\$611,842)	\$ -	(\$ 11,169)	(\$ 812,610)	\$489,136
Long-term borrowings	513,321	379,543	-	(11,932)	(287,964)	592,968
Guarantee deposits	1,841	55	-	-	-	1,896
Lease liabilities	35,380	(51,169	(152)	(5,492)	52,323
	<u>\$2,475,299</u>	(<u>\$260,826</u>)	<u>\$ 51,169</u>	(<u>\$ 23,253</u>)	(<u>\$1,106,066</u>)	<u>\$1,136,323</u>

Note: Others mainly refers to liabilities directly related to the reclassification and disposal groups held for sale.

27. Capital management

The Company conducts capital management to ensure that the Company can be under the premise of continuous operation and maximize shareholder compensation by optimizing the balance of debt and equity. The capital management of the Company is to ensure that the sufficient financial resources are in place to meet needs of working capital, capital expenditure, research and development expenses, dividend payment, debt repayment and other operation demand within the next twelve months.

28. Financial instruments

a. Fair value of financial instruments that are not measured at fair value

The carrying amount of financial instruments not measured at fair value reasonably approaches their fair value, including cash and cash equivalents, financial assets at amortized cost, notes receivable, accounts receivable, other receivable, other non-current assets, short-term borrowings, notes payable, accounts payable, other payables, long-term borrowings and guarantee deposits (accounted as other non-current liabilities).

- b. Fair value information of financial instruments that are measured at fair value on a recurring basis
 - 1) Fair value hierarchy

December 31, 2022	Ŧ	1.1	Ŧ	1.0	Ŧ	1.0	-	1
	Le	vel 1	Lev	el 2	Le	vel 3	1	otal
Financial assets								
Financial assets at FVTPL								
-Listed shares and emerging								
market shares	\$	688	\$646	6,696	\$	-	\$6 4	17,384
-Unlisted shares		-		-		-		-
Financial assets at FVTOCI								
-Listed shares and emerging								
market shares	1	5,090		-		-	1	5,090
-Unlisted shares				-	3	5,7 <u>35</u>	3	5,735
Total	<u>\$ 1</u>	<u>5,778</u>	<u>\$646</u>	<u>,696</u>	<u>\$ 3</u>	5,7 <u>35</u>	<u>\$69</u>	98,209
December 31, 2021								
	Le	vel 1	Lev	el 2	Le	vel 3	T	otal
Financial assets								
Financial assets at FVTPL								
-Convertible bonds	\$	-	\$	-	\$ 82	2,005	\$8	2,005
-Listed shares and emerging								
market shares		1,041		-		-		1,041
-Unlisted shares		-		-	378	8,841	37	8,841
Financial assets at FVTOCI								
-Unlisted shares		_			3	9,633	3	9,6 <u>33</u>
Total	\$	<u>1,041</u>	\$		<u>\$50</u>	0,47 <u>9</u>	<u>\$50</u>	01,520
Financial liabilities								
Financial liabilities at								
<u>FVTPL</u>								
Contingent consideration of								
company combinations	<u>\$</u>	_	\$	_	<u>\$</u>	353	\$	353
December 31, 2021 Financial assets Financial assets at FVTPL -Convertible bonds -Listed shares and emerging market shares -Unlisted shares Financial assets at FVTOCI -Unlisted shares Financial assets at FVTOCI -Unlisted shares Financial liabilities Financial liabilities at FVTPL Contingent consideration of	Le \$ <u>\$</u>	vel 1 - 1,041 -	Lev \$	<u> </u>	<u>\$ 3</u> Lev \$ 82 375	<u>5,735</u> vel 3 2,005 3,841 <u>9,633</u> 0,479	\$69 T \$ 8 37 <u>3</u>	28,209 2010 2,005 1,041 8,841 9,633 01,520

2) Reconciliation of Level 3 fair value measurements of financial instruments

	Fina	ncial assets F	/TPL	Financial assets at FVTOCI	Financial liabilities at FVTPL	
Financial assets	Convertible bonds	Beneficial certificates of funds	Unlisted shares	Unlisted shares	Contingent consideration	Total
Beginning balance	\$ 82,005	\$-	\$378,841	\$ 39,633	(\$ 353)	\$500,126
Recognized in profit or loss (Other gains or losses) Recognized in other comprehensive income(unrealized gains or losses of financial assets measured at	(28,235)	-	(10,537)	-	353	(38,419)
FVTOCI)	-	-	-	(6,432)	-	(6,432)
Disposals Transfer to Level 3 (Note) Effect of exchange rate changes Ending balance	(63,500) <u>9,730</u> <u>\$</u>	- - <u>\$</u>	(376,560) <u>8,256</u> <u>\$</u>	<u>2,534</u> <u>\$ 35,735</u>	- - <u>\$</u>	(63,500) (376,560) <u>20,520</u> <u>\$ 35,735</u>

For the year ended December 31, 2022

Note: Since observable market information of the equity instrument investment became available, it was transferred from Level 3 to Level 2.

For the year ended December 31, 2021

	Finan	cial assets at F	VTPL	Financial assets at FVTOCI	Financial liabilities at FVTPL	
Financial assets	Convertible bonds	Beneficial certificates of funds	Unlisted shares	Unlisted shares	Contingent consideration	Total
Beginning balance	\$121,747	\$ 12,833	\$382,465	\$ 58,591	(\$ 3,662)	\$ 571,974
Recognized in profit or loss(Other gains or losses) Recognized in other comprehensive income(unrealized gains or losses of financial assets measured at	(8,741)	5,911	(738)	-	3,309	(259)
FVTOCI)	-	-	-	10,032	-	10,032
Acquire	-	540	-	-	-	540
Disposal Effect of exchange rate changes Ending balance	(27,998) (3,003) $\underline{\$82,005}$	(19,067) (217) $\underline{\$}$	(<u>2,886</u>) <u>\$378,841</u>	(28,269) (721) \$ 39,633	(<u>\$ 353</u>)	(75,334) (<u>6,827</u>) <u>\$ 500,126</u>

3) Level 2 fair value valuation techniques and inputs

The fair value of the stocks of foreign listed company, Sci-Tech Innovation Board, is quoted from a third-party institution and measured according to market approach and the consideration of risk of liquidity discount during the restricted transfer period.

- 4) Valuation techniques and inputs applied for Level 3 fair value measurement
 - a) Convertible bond is individually evaluated for the fair value of bond portion and conversion right portion, and the significant unobservable input used is discount rate. When the discount rate increases and decreases by 1%, the fair value of these derivatives would decrease and increase \$22 thousand in 2021. The discount rates adopted on December 31, 2021 were 2.00% to 4.00%.
 - b) The net asset value method is adopted for beneficial certificates of funds, and fair value is evaluated by referring to the net asset value measured by an independent institution based on the fair value.

c) The fair value evaluation techniques for non-listed equity investments are as follows:

Financial assets at FVTPL can be compared to the listed companies

The unobservable input value used by the Company on December 31, 2021 was a liquidity discount of 15.8%. If the following input values are changed to reflect reasonably possible alternative assumptions, when other input values remain unchanged, an increase (decrease) of 1% in the liquidity discount will make the fair value of the non-listed equity investment decrease (increase) \$4,499 thousand on December 31, 2021, respectively.

The Company's evaluation process for the fair value of "Financial assets at FVTPL" classified as Level 3 refers to the analysis of comparable to the Company using the market approach adopted by an independent institution, and methods such as the price-to-book ratio and price-to-earnings ratio, etc. are used to assess fair value.

Financial assets at FVTOCI can be compared to the listed companies

It refers to the price-to-book ratio of comparable listed companies. The unobservable input value used by the Company on December 31, 2022 and 2021 was a liquidity discount of 30%, respectively. If the following input values are changed to reflect reasonably possible alternative assumptions, when other input values remain unchanged, an increase (decrease) of 1% in the liquidity discount will make the fair value of the non-listed equity investment decrease (increase) \$511 thousand and \$566 thousand on December 31, 2022 and 2021, respectively.

The Company's evaluation process for the fair value of "Financial assets measured at FVTOCI" classified as Level 3 is carried out by the accounting department to verify independent fair value of financial instruments. The responsible department uses independent source data to make the evaluation results close to the market state, confirm that the data source is independent, reliable, consistent with other resources, and represents to be executable prices. The evaluation model is regularly calibrated, conducted back testing, updated the input values and data required and any other necessary fair value adjustments to ensure that the valuation results are reasonable.

d) The financial liabilities of the Company that adopt the Level 3 fair value for subsequent measurement are the contingent consideration related to the acquisition of Jetek Technology Corp. In 2021, the evaluation benefit of \$3,309 thousand related to contingent consideration was recognized in the consolidated statements of comprehensive income.

c.	Categories	of financial	instruments
----	------------	--------------	-------------

Categories of financial instruments		
	December 31, 2022	December 31, 2021
Financial assets		
Financial assets at FVTOCI		
Assign specific equity instrument		
investment	<u>\$ 50,825</u>	<u>\$ 39,633</u>
Financial assets at FVTPL		
Specific financial assets FVTPL	<u>\$ 647,384</u>	<u>\$ 461,887</u>
At amortized cost(Note 1)		
Financial assets at amortized cost	\$ 123,684	\$ 294,096
Cash and cash equivalents	1,102,803	952,936
Accounts receivable, net	506,066	871,143
Notes receivable	132	1,674
Refundable deposits	8,247	28,225
Other receivables	666,665	8,468
Other financial assets	11,000	19,825
Disposal groups held for sale		1,910,158
	<u>\$ 2,418,597</u>	<u>\$ 4,086,525</u>
Financial liabilities		
At amortized cost(Note 2)		
Accounts payable	\$ 393,425	\$ 542,943
Short-term borrowings	117,152	489,136
Other payables	92,164	187,154
Long-term borrowings	341,628	592,968
Guarantee deposits	1,806	1,896
Disposal groups held for sale		1,640,752
	<u>\$ 946,175</u>	<u>\$ 3,454,849</u>
Contingent consideration of company		
combinations	<u>\$ </u>	<u>\$ 353</u>
Note 1: The balance includes the balan	nce of related assets tran	sferred to the disposal
groups held for sale.		

Note 2: The balance includes the balance of related liabilities transferred to the disposal groups held for sale.

d. Objective and policies of financial risk management

The Company financial risk management objective is to manage all risks that are relevant to operating activities, like market risk, credit risk and liquidity risk. In order to reduce related financial risks, the finance department of the Company is committed to identifying, assessing and avoiding market uncertainties to reduce the potential adverse effects of market changes on the financial performance of the group.

The important financial planning of the Company is reviewed by the Audit Committee and the Board of Directors in accordance with relevant regulations and internal control systems. When the financial department executes the financial plan, it strictly abides by the relevant financial operation procedures on the overall financial risk management and division of authority and responsibility.

1) Market risk

a) Foreign currency risk

The Company operates transnationally, so it is subject to currency risks arising from transactions that are relatively different from the functional currency of the Company and its subsidiaries, mainly the US dollar. The related currency risk arises from future commercial transactions and assets and liabilities recognized. The following table is the sensitivity analysis when the exchange rate of NT dollar to US dollar increases and decreases by 10%. The sensitivity analysis only includes monetary items in foreign currencies, and the conversion at the end of the period is adjusted with 10% of the exchange rate change.

Currency risk arises when future commercial transactions and assets or liabilities recognized are denominated in a foreign currency that is not the entity's functional currency. The management of the Company has established a policy, stipulating that each company in the group shall hedge its overall currency risk through the group finance department.

The Company holds investments in several foreign operations whose net assets are subject to foreign currency translation risk. Currency risk arising from the net assets of the Company's foreign operations is primarily managed through transactions denominated in the relevant foreign currency.

	Impact of US Dollar		
	2022	2021	
Income	<u>\$ 60,840</u>	<u>\$ 63,902</u>	

b) Interest rate risk

Due to the entities in the Company borrow funds at fixed and floating interest rates at the same time, interest rate risk is incurred. The Company manages interest rate risk by maintaining an appropriate combination of fixed and floating interest rates. The Company regularly evaluates hedging activities that are consistent with interest rate views and established risks to ensure the most cost-effective hedging strategies are adopted. Therefore, the impact of changes in interest rates at current stage is not significant, and there is not any hedging action undertook.

The carrying amount of the Company's financial assets and financial liabilities subject to interest rate risk on the balance sheet date are as follows:

	December 31, 2022	December 31, 2021
Fair value interest rate risk -Financial assets -Financial liabilities	\$ 582,098 15,802	\$ 294,096 52,323
Cash flow interest rate risk -Financial assets -Financial liabilities	644,281 458,780	952,693 1,082,104

2) Credit risk

Credit risk refers to the risk that the counterparty of the transaction defaults on contractual obligations and causes financial losses to the Company. The credit risk of the Company mainly comes from the receivables from operating activities and cash in banks from investment activities. Operational credit risk and financial credit risk are managed separately. As of the balance sheet date, the Company's maximum exposure to credit risk due to non-performance of counter-parties' obligations mainly arises from the carrying amount of financial assets recognized in the Company's balance sheet.

Business related credit risk

The Company's outstanding accounts receivable are mainly from global customers, and most of the accounts receivable have not provided collateral or credit guarantee. Although the Company has established relevant procedures to supervise and manage and reduce the credit risk of accounts receivable, there is no guarantee that the procedures can completely and effectively eliminate credit risk and avoid losses.

As of December 31, 2022 and 2021, the accounts receivable balance of the top ten customers accounted for 34% and 42% of the Company's accounts receivable balance, respectively, and the concentration of credit risk of the remaining accounts receivable was relatively insignificant.

Financial related credit risk

The Company regularly adjusts the transaction limit according to market conditions and the financial and credit status of counterparties for the performance transactions. In addition, the Company also reduces credit risk by selecting financial institutions with good credit as transaction partners.

3) Liquidity risk

Cash flow forecast is performed by each operating entity within the group and summarized by the Group finance department. The Group finance department monitors the forecast of the Group's liquidity demand to ensure that it has sufficient funds to meet operating needs and maintain sufficient unused borrowing commitments at any time. The Group's debt financing plan is considered in these forecasts and meets the financial ratio target of the internal balance sheet.

When the remaining cash held by each operating entity exceeds the management needs of working capital, the Group finance department will invest the remaining funds in interest-bearing demand deposits, time deposits and securities. The instruments selected will be with adequate due date or sufficient liquidity to respond to the above forecast and provide sufficient movement level.

a) Liquidity and interest rate risk table of non-derivative financial liabilities

The remaining contract maturity analysis of non-derivative financial liabilities is based on the earliest date that The Company may be required to repay, and is compiled based on the undiscounted cash flows of the financial liabilities (including principal and estimated interest). Therefore, the bank loans that the Company can be required to repay immediately are within the earliest period in the table below, regardless of the probability of the bank immediately executing the right; the maturity analysis of other non-derivative financial liabilities is compiled in accordance with the agreed repayment date.

For interest cash flows paid at floating interest rates, the undiscounted interest amount is derived from the yield curve on the balance sheet date.

	December 31, 2022						
	Less than 1			More	than 3		
	year	1 to 3 y	vears	yea	ars	Total	
Non-derivative financial							
liabilities (Note)							
Short-term borrowings	\$ 117,839	\$	-	\$	-	\$ 117,839	
Accounts payable	393,425		-		-	393,425	
Other payables	92,164		-		-	92,164	
Long-term borrowings	135,179	232,	628			367,807	
Guarantee deposits	1,355		451		_	1,806	
	<u>\$ 739,962</u>	<u>\$ 233,</u>	079	\$	_	<u>\$ 973,041</u>	

Further information on the maturity analysis of lease liabilities is as follows: More than 5

	Less than 1 year		1 to 5 years		<u>s </u>	years	
Lease liabilities	<u>\$ 16,</u>	054	\$	8,620		<u> </u>	
		De	cembe	r 31, 20	021		
	Less than 1			More	than 3		
	year	1~3 y	<i>y</i> ears	ye	ears	Total	
Non-derivative financial							
liabilities (Note)							
Short-term borrowings	\$1,315,088	\$	-	\$	-	\$1,315,088	
Accounts payable	850,508		-		-	850,508	
Other payables	374,058		-		-	374,058	
Long-term borrowings	476,265	397	7,575	7	7,882	951,722	
Guarantee deposits	1,509		387		_	1,896	
	<u>\$3,017,428</u>	<u>\$ 397</u>	, <u>962</u>	<u>\$</u> 7	7,882	<u>\$3,493,272</u>	

Further information on the maturity analysis of lease liabilities is as follows:

More than 5

	Less th	an 1 year	1,	~5 years	yea	ars
Lease liabilities (Note)	\$	30,933	\$	22,586	\$	9,653
Note: The balance includes the	he bala	nce of re	lated	liabilities	transferred	d to the
disposal groups held for	sale.					

b) Financing facilities

	December 31, 2022	December 31, 2021
Unsecured bank loan		
facilities		
-Amount Used	\$ 116,070	\$ 599,929
-Amount Unused	1,058,270	1,188,636
	<u>\$ 1,174,340</u>	<u>\$ 1,788,565</u>
Stand-by loan facilities		
-Used amount	\$ 347,711	\$ 493,409
-Unused amount	86,048	592,562
	<u>\$ 433,759</u>	<u>\$ 1,085,971</u>

29. Transactions with related parties

Intercompany balances and transactions between the Company and its subsidiaries, which are related parties of the Company, have been eliminated upon consolidation, therefore those are not disclosed in this note. In addition to those disclosed in other notes, the transactions between the Company and other related parties were as follows:

a. Related party name and categories

Related party name	Related Party Categories
Integral Wealth Management Limited	Substantial related party(Note)
Bold Lion Limited	Substantial related party(Note)
Chia-Chi, Chin	Substantial related party
Maximo (Shanghai) Trading Co.	Associate company (Note)

Note: The Company lost control over Maximo (Shanghai) Trading Co. due to the disposal of partial equity on January 19, 2022, and transferred from the consolidated subsidiary to an investment using the equity method. Since then, it is no longer a substantial related party of the Company, and Maximo (Shanghai) Trading Co. has been changed to an affiliated company of the Company. In addition, the remaining 26.46% of the shares held by Spirox Cayman Corporation were sold out on December 1, 2022, and the amendment registration was completed on December 6, 2022. Since December 6, 2022, it was not an affiliate of the Company.

b. Loans from related parties

Related party Caregories / Name	December 31, 2022	December 31, 2021	
Substantial related party			
Peter, Chin	\$ -	\$ 15,204	
Integral Wealth Management			
Limited		287,964	
	<u>\$</u>	<u>\$ 303,168</u>	

Interest payable

For the year ended December 31			
20	22	/	2021
<u>\$</u>		<u>\$</u>	23,475
January	1 to 19,	For the	year ended
20	22	Decemb	ber 31, 2021
\$	-	\$	878
	-		1,422
	1,358		22,882
<u>\$</u>	1,358	<u>\$</u>	25,182
		<u>2022</u> <u>\$</u> January 1 to 19, 2022 \$ <u>1,358</u>	$ \begin{array}{c} \underline{2022} \\ \underline{\$} \\ \underline{-} \\ \underline{3} \\ \underline{-} \\ \underline{3} \\ \underline{-} $

The loan interest rate of the Company's loans from related parties was 8~8.8%, which was equivalent to the market interest rate. Loans from related parties were all Unsecured loans.

c. Interest income

	For the year ended December 3			
Related party Caregories / Name	2022	2021		
Affiliated company				
Maximo (Shanghai) Trading Co.	<u>\$ 25,182</u>	<u>\$ </u>		
d. Other income				
	For the year end	ed December 31		
Related party Caregories / Name	2022	2021		
Affiliated company				
Maximo (Shanghai) Trading Co.	<u>\$ 97</u>	<u>\$ </u>		
e. Remuneration to key management persor	nnel			
	For the year end	ed December 31		

	For the year ended December 31		
	2022	2021	
Short-term employee benefits	\$ 48,119	\$ 48,598	
Share-based payment	2,146	1,692	
	<u>\$ 50,265</u>	<u>\$ 50,290</u>	

The compensation of directors and other key management personnel were determined by the Remuneration Committee based on personal performance and the market trend.

30. Assets Pledged as Collateral or for security

The following assets have been provided as collateral for financing loans and customs deposits for imported raw materials:

	December 31, 2022	December 31, 2021
Pledged time deposits(Accounted as financial assets at amortized cost)	\$117,619	\$294,096
Refundable deposits(Accounted as other non-current assets)	8,246	28,225
Property, plant and equipment	483,176	<u></u>
	<u>\$609,041</u>	<u>\$990,292</u>

31. Significant Contingent Liabilities and Unrecognized Commitments

- a. As of December 31, 2022, the Company had tariff guarantee facilities of \$5,000 thousand provided by financial institutions.
- b. On November 16, 2022, the Company signed an equity transfer agreement with Centre Testing International Group Co. Ltd., and the amendment registration was completed on December 29, 2022. According to the agreement, the equity transfer price was the basis price of underlying equity, and the possible impairment amount and known losses before settlement shall be deducted. After the evaluation of the Company, there was no significant impairment or loss, and there had no significant impact on the Company's finance and business.

32. Significant Subsequent Events

- a. The Board of Directors of the Company approved by the resolution on December 5, 2022 that the direct and indirect 100% shareholding subsidiary, Shanghai Infinet Technology Co., bought back 68,376 shares of Hefei Spirox Technology Co., Ltd. held by KAiA Capital Fund IL.P. ("KAiA") at RMB34,707 thousand. The two parties signed an equity buyback contract on January 11, 2023, and the amendment registration was completed on January 17, 2023.
- b. The Group invested \$10,000 thousand and jointly invested in SCube Technologies Co., Ltd. with Southport Corporation in January 2023 to develop business opportunities of compound semiconductor testing. The Group holds 33.26% of the shareholding.

33. Significant assets and liabilities denominated in foreign currencies

The following information is presented in the aggregate in foreign currencies other than the functional currency of each entity of the Company. The disclosed exchange rates refer to the exchange rates converted from these foreign currencies to the functional currencies. Assets and liabilities denominated in foreign currencies that have a significant effect are as follows:

			(In thousands of foreign currencies)			
	I	Foreign				
	c	urrency	Exchange rate	Carry	ing amount	
December 31, 2022						
Monetary items of financial assets						
USD	\$	22,128	30.71	\$	679,551	
EUR		1,790	32.72		58,569	
JPY		201,814	0.2324		46,902	
(To be continued)						

	Foreign currency	Exchange rate	Carrying amount
(Continued)	currency	<u>Exchange</u> fate	Carrying amount
Monetary items of financial			
liabilities			
USD	2,317	30.71	71,155
JPY	234,253	0.2324	54,440
USD(Note 2)	19,967	6.9669	139,108
JPY(Note 3)	176,860	0.0527	9,321
December 31, 2021			
Monetary items of financial assets			
USD	\$ 30,126	27.68	\$ 833,888
EUR	4,257	31.32	133,330
JPY	106,042	0.2405	25,503
RMB	12,192	4.344	52,962
USD(Note 2)	4,110	6.3720	26,189
Monetary items of financial			
liabilities			
USD	7,040	27.68	194,867
EUR	2,523	31.32	79,020
USD(Note 2)	38,535	6.3720	245,545
JPY(Note 3)	182,921	0.0554	10,134

Note 1: Unless specified otherwise, the rest of the exchange rates are the amount converted from one unit of foreign currency to New Taiwan dollars.

Note 2: Indicates the amount converted from US dollar to RMB per unit.

Note 3: Indicates the amount converted from JPY to RMB per unit.

For the year ended December 31, 2022 and 2021, net foreign currency exchange gains (losses) were \$5,918 thousand and (\$5,932) thousand, respectively. Due to the various types of functional currencies, it is not able to disclose the exchange profits and losses according to the foreign currencies of each significant impact.

34. Separately disclosure items

- a. Information on significant transactions and b. information on investees;
 - 1) Financing provided to others: Table 1.
 - 2) Endorsements/ guarantees provided: Table 2.
 - 3) Marketable securities held: Table 3.
 - 4) Marketable securities acquired and disposed of at costs or prices at least NT\$300 million or 20% of the paid-in capital: None.
 - 5) Acquisition of individual real estate at costs of at least NT\$300 million or 20% of the paid-in capital: None.
 - 6) Disposal of individual real estate at prices of at least NT\$300 million or 20% of the paid-in capital: None.
 - 7) Total purchases from or sales to related parties amounting to at least NT\$100 million or 20% of the paid-in capital: Table 4.
 - 8) Receivables from related parties amounting to at least NT\$100 million or 20% of the paid-in capital: Table 5.
 - 9) Trading in derivative instruments: None.

- Others: Intercompany relationships and significant intercompany transactions: Table
 6.
- 11) Information on investees (excluding any investee company in Mainland China): Table 7.
- c. Information on investments in Mainland China
 - 1) Information on any investee company in Mainland China, showing the name, principal business activities, paid-in capital, method of investees, inward and outward remittance of funds, ownership percentage, net income of investees, investment income or loss, carrying amount of the investment at the end of the period, repatriations of investment income, and limit on the amount of investment in Mainland China area: Table 8.
 - 2) Any of the following significant transactions with companies in mainland China, either directly or indirectly through a third party, and their prices, payment terms, and unrealized gains or losses: Table 6.
- d. Information of major shareholders: List all shareholders with ownership of 5% or greater showing the name of the shareholder, the number of share owned, and percentage of ownership of each shareholder: Table 9.

35. Segment Information

Based on the chief operating decision maker's regular reviews of operating results for resource allocation and performance measurement, the Company's reportable segments are semiconductor and fast moving consumer goods ("FMCG"). The basis of measurement of operating profit and loss and assets and liabilities is the same as that of preparing financial reports.

a. Segment revenue and operating results

The income and operating results of the continuing operation unit of the Company were analyzed below by reportable segment:

For the year ended December 31, 2022

<u>I of the year chaca December 51, 2022</u>	
	Semiconductor
	Department
Revenue from external customers	\$ 1,914,645
Revenue from inter-segments	636,199
Segment income	<u>\$ 2,550,844</u>
Internal write-off	(<u>636,199</u>)
Consolidated income	<u>\$ 1,914,645</u>
Segment income (loss)	(\$ 416,246)
Other gains or losses	700,090
Other income	45,165
Interest income	18,460
Financial costs	(25,796)
Expected credit impairment gains	(<u>4,574</u>)
Net loss before tax for continuing operations	<u>\$ 371,099</u>

For the year ended December 31, 2021

<u>1 of the Jour chaca December 01, 2021</u>	
	Semiconductor
	Department
Revenue from external customers	\$ 2,646,239
Revenue from inter-segments	667,795
Segment income	<u>\$ 3,314,034</u>
Internal write-off	(<u>667,795</u>)
Consolidated income	<u>\$ 2,646,239</u>
Segment income (loss)	(\$ 353,740)
Other gains or losses	(7,738)
Other income	36,807
Interest revenue	5,737
Financial costs	(<u>30,602</u>)
Net loss before tax for continuing operations	(<u>\$ 349,536</u>)

Segment profit represents the profit earned by each segment, excluding other revenue to be amortized, other gains or losses and financial costs. This measure is provided to the chief operating decision maker for the purpose of allocating resources to the segments and evaluating their performance.

b. Segment's total assets and liabilities

As of December 31, 2022

<u> </u>	Semiconductor Department	FMCG Department	Total
Segment assets	Department	Department	10tal
Segment of continuing			
operation	\$ 4,048,138	\$ -	\$ 4,048,138
Assets related to discontinued	φ 1,010,150	Ŷ	\$ 1,010,150
operation	-	-	-
Total consolidated assets	\$ 4,048,138	<u>\$ </u>	<u>\$ 4,048,138</u>
Segment liabilities			
Segment of continuing			
operation	\$ 1,210,914	\$ -	\$ 1,210,914
Liabilities related to			
discontinued operation			
Total consolidated assets	<u>\$ 1,210,914</u>	<u>\$</u>	<u>\$ 1,210,914</u>
As of December 31, 2021			
	Semiconductor	FMCG	
	Department	Department	Total
Segment assets			
Segment of continuing			
operation	\$ 4,496,509	\$ -	\$ 4,496,509
Assets related to discontinued			
operation	-	1,910,158	1,910,158
Total consolidated assets	<u>\$ 4,496,509</u>	<u>\$ 1,910,158</u>	<u>\$ 6,406,667</u>

	Semiconductor Department	FMCG Department	Total
Segment liabilities			
Segment of continuing			
operation	\$ 2,125,040	\$ -	\$ 2,125,040
Liabilities related to			
discontinued operation		1,640,752	1,640,752
Total consolidated assets	<u>\$ 2,125,040</u>	<u>\$ 1,640,752</u>	<u>\$ 3,765,792</u>

c. Revenue from main products and services

Please refer to Note 20.

d. Location information

The information on continuing operation unit income from external customers of the Company by location of operation and non-current assets by area are as below:

	Revenue from ex	ternal customers		
	For the year end	For the year ended December 31		ent assets
			December 31,	December 31,
	2022	2021	2022	2021
Taiwan	\$ 314,693	\$ 375,430	\$ 606,567	\$ 875,760
China	1,572,432	2,257,804	46,434	614,301
Others	27,520	13,005		
	<u>\$ 1,914,645</u>	<u>\$ 2,646,239</u>	<u>\$ 653,000</u>	<u>\$ 1,490,061</u>

e. Major customer information

Sales income from a single customer which accounts for more than 10% of the Company's operating revenue for the year is as below:

	For the year ende	For the year ended December 31	
	2022	2021	
Customer A	<u>\$ 328,924</u>	(Note)	
Note: The single sustemar accounted for	r no more than 10% of the	Company's operating	

Note: The single customer accounted for no more than 10% of the Company's operating revenue.

SPIROX CORPORATION AND SUBSIDIARIES Financing Provided to Others For the Year Ended December 31, 2022

				-		-										ecified otherwise
No. (Not	Financing company	Counterparty	Financial statement	Related party	Maximum balance for the	Balance at December 31,	Actual drawdown	Interest rate	Nature of financing	Transaction amounts	Reasons for short-term	Allowance for		ateral	Financing limits for each borrowing	Financing company's total financing amount
e 1)		1 2	account (Note 2)	(Note 9)	period (Note 3)	2022 (Note 8)	amounts		(Note 4)	(Note 5)	financing (Note 6)	impairment loss	Item	Value	company (Note 7)	limits (Note 7)
0	Spirox Corporation	Spirox Technology (Shanghai) Co., Ltd.	Other receivables	Y	\$ 117,560	\$ -	\$ -	4.70%	Short-term financing	\$ -	Operating capital	\$ -	_	\$ -	\$ 417,048	\$ 834,096
		Spirox International Limited	Other receivables	Y	93,884	-	-	4.70%	Short-term financing	-	Operating capital	-	_	-	417,048	834,096
		Global Future Investment Limited	Other receivables	N	48,323	46,065	46,065	4.70%	Short-term financing	-	Operating capital	-	_	-	417,048	834,096
		VESP Technology Corporation	Other receivables	N	100,000	100,000	100,000	2.10%	Short-term financing	-	Operating capital	-	_	-	417,048	834,096
1	Spirox Cayman Corporation	n Spirox Technology (Shanghai) Co., Ltd.	Other receivables	Y	144,968	138,195	138,195	4.70%	Short-term financing	-	Operating capital	-	_	-	556,883	779,636
2	Shanghai Infine Technology Co. Ltd.	t Spirox	Other receivables	Y	27,036	-	-	4.70%	Short-term financing	-	Operating capital	-	_	-	76,610	76,610
3	HIBON INVESTMENT CORPORATION	VESP Technology	Other receivables	Ν	140,000	-	-	4.70%	Short-term financing	-	Operating capital	-	_	-	351,401	351,401
		Spirox International Limited	Other receivables	Y	61,420	61,420	61,420	4.70%~7.3%	Short-term financing	-	Operating capital	-	_	-	351,401	351,401
		VESP Technology Co., Ltd.	Other receivables	N	156,030	-	-	4.70%	Short-term financing	-	Operating capital	-	_	-	351,401	351,401
		Spirox Cayman Corporation	Other receivables	Y	96,645	15,355	15,355	4.70%	Short-term financing	-	Operating capital	-	—	-	351,401	351,401
		Spirox Technology (Shanghai) Co., Ltd.	Other receivables	Y	198,360	198,360	-	4.00%	Short-term financing	-	Operating capital	-	—	-	351,401	351,401
4	VESP Technolog Corporation		Other receivables	Y	47,099	-	-	4.70%	Short-term financing	-	Operating capital	-	_	-	-	-
		Global Future Investment Limited	Other receivables	Y	47,904	-	-	3.00%	Short-term financing	-	Operating capital	-	_	-	-	-

Note 1: The numbers filled in are as follows:

(1) The Company is '0'.

(2) The subsidiaries are numbered in order starting from '1'.

Note 2: Fill in the name of account in which the loans are recognised, such as receivables-related parties, current account with shareholders, prepayments, temporary payments, etc.

Note 3: The maximum balance of funds loaned to others in the current year.

Note 4: The nature of loans shall be filled in as a business transaction or a need for short-term financing.

Note 5: If the nature of loans is a business transaction, the transaction amount shall be filled in. The business transaction amount refers to the transaction amount between the creditor and the borrower in the most recent year. Note 6: If the nature of loans is a need for short-term financing, the reason and purpose of the loan shall be specified, such as repayment of loans, purchase of equipment, business turnover, etc.

(To be continued on the next page)

Table 1

Unit:	In thousands of NT dollars,	
	unless specified otherwise	

(Continued from the previous page)

- Note 7:(1) The total amount of loans shall not exceed 40% of the Company's net worth; the total amount of loans to companies or entities that have short-term financing needs shall not exceed 30% of the Company's net worth; individual loans amount shall not exceed 15% of the Company's net worth.
 - (2) The Company's subsidiary Spirox Cayman Corp. ("SCC") is limited to a total loan amount of no more than 40% of the SCC's net worth. Loans lending to subsidiaries that directly hold 100% of the voting shares, or to the parent company or subsidiaries of the parent company that directly hold 100% of the voting shares, are not limited to the amount restrictions in the preceding paragraphs. However, the amount of individual loans is limited to no more than 50% of the SCC's net worth, and the total amount of loans is limited to no more than 70% of the Company's net worth.
 - (3) The Company's subsidiary Shanghai Infinet Technology Co., Ltd. ("Infinet") is limited to a total loan amount of no more than 40% of the Infinet's net worth to companies or entities that need short-term financing, and the amount of individual loans is no more than 40% of the Infinet's net worth. If a 100% owned subsidiary of Infinet's parent company needs short-term financing due to material procurements or operational turnover needs, the total amount of loans shall not exceed 50% of the Infinet's net worth, and the amount of individual loans shall not exceed 50% of the Infinet's net worth.
 - (4) The Company's subsidiary Spirox Technology (Shanghai) Co., Ltd. ("Spirox Shanghai") is limited to a total loan amount of no more than 40% of the Spirox Shanghai's net worth to companies or entities that need short-term financing, and the amount of individual loans is no more than 40% of the Spirox Shanghai's net worth. Loans lending to subsidiaries that directly and indirectly 100% of the voting shares owned by the parent company, the individual loan amount is limited to no more than 50% of the Spirox Shanghai's net worth. (5) The Company's subsidiary HIBON INVESTMENT CORPORATION ('HIBON') is limited to a total loan amount of no more than 40% of the HIBON's net worth to companies or entities that need short-term financing, and the amount of individual loans is no more than 40% of the HIBON's net worth.
- Note 8: The amounts of funds to be loaned to others which have been approved by the Board of Directors of a public company in accordance with Article 14, Item 1 of "Regulations Governing Loaning of Funds and Making of Endorsements/Guarantees by Public Companies" should be included in its published balance of loans to others at the end of the reporting period to reveal the risk of loaning the public company bears, even though they have not yet been appropriated. However, this balance should exclude the loans repaid when repayments are done subsequently to reflect the risk adjustment. In addition, if the Board of Directors of a public company has authorized the Chairman to loan funds in instalments or in revolving within certain lines and within one year in accordance with Article 14, Item 2 of the "Regulations Governing Loaning of Funds and Making of Endorsements/Guarantees by Public Companies", the published balance of loans to others at the end of the reporting period should also include these lines of loaning approved by the Board of Directors, and these lines of loaning should not be excluded from this balance even though the loans are repaid subsequently, for taking into consideration that they could be loaned again thereafter.
- Note 9: Bright Future Cayman Limited, a subsidiary of the Company, disposed all 75.59% shares of its subsidiary, VESP Technology Co., Ltd. on November 16, 2022, and completed the amendment registration on December 29, 2022. The above disposal of shares caused the Company loss of control over VESP Technology Co., Ltd., Global Future Investment Limited and VESP Technology Corporation, and since December 29, 2022 they are no longer subsidiaries of the Company's funds lent to Global Future Investment Limited and VESP Technology Corporation were recovered in February and March, 2022, respectively.

SPIROX CORPORATION AND SUBSIDIARIES Endorsements/Guarantees Provided For the Year Ended December 31, 2022

				-								unless spech	tied otherwise
No. (Note 1)	Name of endorser/ guarantor	Endorsee/G Company name	uarantee Relationship (Note 2.8.9)	Limit on endorsements/guar antees amount provided to each entity (Note 3)	endorsed/guarantee d during the period (Note 4)	guarantees (Note 5)	Amount actually drawn (Note 6)	Amount of endorsements/ guarantees collateralized by Property	Ratio of accumulated endorsement/ guarantee to net equity per latest financial statements		Guarantee provided by parent company (Note 7)	Guarantee provided by a subsidiary (Note 7)	Guarantee provided to subsidiaries in Mainland China (Note 7)
0	Spirox	Spirox	2	\$ 1,390,160	\$ 257,720	\$ 245,680	\$ 93,933	\$ -	8.84%	\$ 1,390,160	Y	Ν	Ν
	Corporation	International											
		Limited											
		Spirox Technology	2	1,390,160	250,588	199,656	38,711	117,619	7.18%	1,390,160	Y	Ν	Y
		(Shanghai) Co., Ltd.											
		VESP Technology	2	_	354,430	337,420	143,509	_	12.14%	_	Ν	Ν	Ν
		Corporation	-		55 1, 150	557,120	110,000		12.1170		11	1,	11
		Maximo	2	-	540,720	132,240	-	-	4.76%	-	Ν	Ν	Y
		(Shanghai) Trading Co.											
		VESP Technology	2	_	132,020	127,540	71,227	-	4.59%	_	Ν	Ν	Y
		Co., Ltd.	2		152,020	127,540	/1,22/	_	4.5570	_	1	14	1
		Jetek Technology	2	1,390,160	45,000	45,000	13,432	_	1.62%	1,390,160	Y	Ν	Ν
		Corp.	-	1,0,0,100	,	10,000	10,102		1102/0	1,0,0,100	-		
		Global Future	2	-	55,410	-	-	-	-	-	Ν	Ν	Ν
		Investment			, ,								
		Limited											
1	Spirox	VESP Technology	4	-	67,590	66,120	18,073	-	2.38%	-	Ν	Ν	Y
	Technology	Co., Ltd.											
	(Shanghai)												
	Co., Ltd.	in for the and areamou											

Note 1: The numbers filled in for the endorsements/guarantees provided by the company or subsidiaries are as follows:

(1) The Company is '0'.

(2) The subsidiaries are numbered in order starting from '1'.

Note 2: Relationship between the endorser/guarantor and the party being endorsed/guaranteed is classified into the following seven categories; fill in the number of category each belongs to:

(1) Having business relationship.

- (2) The endorser/guarantor parent company directly or indirectly owns more than 50% voting shares of the endorsed/guaranteed company.
- (3) The endorsed/guaranteed parent company directly or indirectly owns more than 50% voting shares of the endorser/guarantor subsidiary.
- (4) The parent company directly or indirectly owns more than 90% voting shares of the companies that make endorsements/guarantees for each other.

(5) Due to joint venture, all capital contributing shareholders make endorsements/guarantees to the endorsed/guaranteed company in proportion to its ownership.

(6) The parent company fulfills its constructual obligations by providing mutual endorsements/guarantees for another company in the same industry or for joint builders for purpose of undertaking a construction project.

(7) Companies in the same industry provide among themselves joint and several security for a performance guarantee of a sales contract for pre-construction homes pursuant to the Consumer Protection Act for each other.

- Note 3: Spirox Corporation's endorsement/guarantee limit for a single enterprise shall not exceed 50% of the net worth of Spirox Corporation's latest balance sheets. For subsidiaries that directly or indirectly hold 100% of the voting shares, the endorsement/guarantee amount shall not exceed 50% of the net worth of Spirox Corporation's latest balance sheets. Spirox Shanghai's endorsement/guarantee limit for subsidiaries that directly or indirectly hold non-100% of the voting shares shall not exceed 50% of the net worth of Spirox Shanghai's latest balance sheets, and that for a single enterprise shall not exceed 20% of the net worth of Spirox Shanghai's latest balance sheets.
- Note 4: The maximum balance of endorsements/guarantees for others in the current year.
- Note 5: As of the end of the year, any of endorsement/guarantee contract signed by the Company with the bank or the amount of the bill was approved, the Company began to bear the endorsement/guarantee responsibility; other related endorsements/guarantees shall be included in the balance of endorsements and guarantees.
- Note 6: The actual usage amount of the endorsed/guaranteed company within the scope of the endorsement/guarantee balance shall be filled in.
- Note 7: Y' shall be filled in only for the endorsements/guarantees of the listed (OTC-listed) parent company to its subsidiaries, the subsidiaries to the listed (OTC-listed) parent company and the locations in the Mainland China.
- Note 8: The Company had loss of control over Maximo (Shanghai) Trading Co. on January 19, 2022, therefore it was derecognized from the subsidiaries of the Company and transferred to an affiliated enterprise. As an affiliated, it is not qualified for endorsement/guarantee, the Company has implemented the improvement plan of endorsement/guarantees on December 30, 2022, and reported it to the Board of Directors on January 11, 2023.
- Note 9: Bright Future Cayman Limited, a subsidiary of the Company, disposed of all 75.59% shares of its subsidiary, VESP Technology Co., Ltd. on November 16, 2022, and completed the amendment registration on December 29, 2022. The above disposal of shares caused the Company loss of control over VESP Technology Co., Ltd., Global Future Investment Limited and VESP Technology Corporation, since December 29, 2022 they are no longer subsidiaries of the Company and not qualified for endorsement/guarantee. The Company's improvement plan for VESP Technology Co., Ltd. and VESP Technology Co., Ltd. were continuously reported to the Board of Directors on January 11 and March 23, 2023. Of which, the Company's endorsement/guarantee amount for VESP Technology Corporation had been submitted to the Board of Directors on March 23, 2023 for the full recovery. In addition, the Company's endorsement/guarantee amount for VESP Technology Co., Ltd. had been submitted to the Board of Directors on March 23, 2023 to recover USD 2 million (NT\$61,420 thousand), and the balance amount of RMB 15 million (NT\$66,120 thousand) is subject to the alteration of improvement plan schedule. Spirox Technology (Shanghai) Co., Ltd.'s endorsement/guarantee amount for VESP Technology Co., Ltd. had been reported to the Board of Directors on March 23, 2023 to change the improvement plan schedule.

Table 2

Unit: In thousands of NT dollars, unless specified otherwise

SPIROX CORPORATION AND SUBSIDIARIES Marketable Securities Held December 31, 2022

					5	nber 31, 2022		unicss spe	cified otherwise
Holding company name	Type and name of marketable securities	Relationship with the holding company	Financial statement account	Number of shares	Carrying amount (Foreign currencies in Thousands)	Percentage of Ownership	(Foreign	value currencies usands)	Note
Spirox Corporation	SILICON-BASED MOLECULAR SENSORING TECHNOLOGY CO., LTD., stock	_	Non-current financial assets measured at fair value through other comprehensive income	4,000,000	\$ 3,560	10.69%	\$	3,560	_
	National Petroleum Co., Ltd., stock	_	Non-current financial assets measured at fair value through other comprehensive income	293,000	15,090	0.09%		15,090	_
HIBON INVESTMENT CORPORATION	Spirox Corporation, stock	Parent company of HIBON INVESTMENT CORPORATION	Non-current financial assets measured at fair value through other comprehensive income	355,030	8,787	0.30%		8,787	_
	DIGITIMES INC., stock	_	Non-current financial assets measured at fair value through other comprehensive income	315,000	14,729	1.60%		14,729	_
Spirox Cayman Corporation	Xjet Ltd., stock	_	Non-current financial assets measured at fair value through other comprehensive income	40,970	USD 4.10	0.24% of common stock	USD	4.10	_
	Movella, Inc., stock	_	Non-current financial assets measured at fair value through other comprehensive income	704,994	USD 451.20	8.06% of Series B preferred stock	USD	451.20	_
	Movella, Inc., stock	_	Non-current financial assets measured at fair value through other comprehensive income	176,248	USD 112.80	1.34% of Series C preferred stock	USD	112.80	_
	PATH, stock	_	Non-current financial assets measured at fair value through profit or loss	870	USD 11.06	-	USD	11.06	—
	PTON, stock	—	Non-current financial assets measured at fair value through profit or loss	1,430	USD 11.35	-	USD	11.35	_
(Shanghai) Co., Ltd.	Union Semiconductor (Hefei) Co., Ltd., stock	-	Non-current financial assets measured at fair value through profit or loss	17,000,000	RMB 146,710	2.04%	RMB	146,710	

Note: Renamed from Mcube Inc. to Movella Inc., and effective from September 20, 2021.

Table 3

Unit: In thousands of NT dollars, unless specified otherwise

SPIROX CORPORATION AND SUBSIDIARIES Total Purchase From or Sales to Related Parties Amounting to At Least NT\$100 Mmillion or 20% of the Paid-in Capital For the Year Ended December 31, 2022

Table 4

													WISC
Company name	Related party	Relationship			Transact	on details		Transactions different fr (Not	om others	No	otes/accounts payable or receivable		Note
		_	Purchase/ sale Amount		% to total	Payment terms	Unit price	Payment terms	End	ing balance	% to total	(Note 2)	
Spirox International	Spirox Technology	Same ultimate parent	Sales	\$	150,906	7.30%	Net 60 days	\$ -	—	\$	241,718	47.75%	
Limited	(Shanghai) Co., Ltd.	company					from the end of						
							the month						
VESP Technology Co.,	Spirox Technology	Same ultimate parent	Sales	\$	283,489	13.71%	Net 60 days	\$ -	_	\$	128,750	25.43%	Note 4
Ltd.	(Shanghai) Co., Ltd.	company					from the end of						
							the month						

Note 1: If terms of related party transactions conditions are different from third-party transactions, the differences and reasons shall be stated in the columns of unit price and payment terms.

Note 2: In case related-party transaction terms involve advance receipts (prepayments) transactions, explain in the note the reasons, contractual provisions, related amounts, and differences in types of transactions compared to third-party transactions.

Note 3: Paid-in capital refers to the paid-in capital of the parent company. If the issuer's share has no par value or the par value per share is not NT\$10, the transaction amount requirement of 20% of the paid-in capital shall be calculated on the basis of 10% of the equity attributable to the owner of the parent company on the balance sheet.

Note 4: Bright Future Cayman Limited, a subsidiary of the Company, disposed all 75.59% shares of its subsidiary, VESP Technology Co., Ltd. on November 16, 2022, and completed the amendment registration on December 29, 2022. The above disposal of shares caused the Company loss of control over VESP Technology Co., Ltd., Global Future Investment Limited and VESP Technology Corporation, and since December 29, 2022 they are no longer subsidiaries of the Company.

Unit:	In thousands of N	NT dollars,
	unless	specified
	otherwise	

SPIROX CORPORATION AND SUBSIDIARIES Receivables from Related Parties Amounting to At Least NT\$100 Million or 20% of the Paid-in Capital December 31, 2022

Table 5

										unless otherwise	specified
					Turnover rate	Over	due	Amount	received in	Allowanc	e for
Company name	Related Party	Relationship	Ending balance		(Note 1)	Amount	Actions taken	-	ent period ote 2)	impairmen	
Spirox Corporation	Spirox Technology	Subsidiary	\$	237,908	21.48%	\$ 235,549	_	\$	7,674	\$	-
Spirox International Limited	(Shanghai) Co., Ltd. Spirox Technology (Shanghai) Co., Ltd.	Same ultimate parent company		241,718	75.14%	207,860	_		17,305		-

Note 1: Other accounts receivable-related parties are not included in the calculation of turnover rate. Note 2: The amount received in subsequent period as of March 23, 2023.

Unit: In thousands of NT dollars,

SPIROX CORPORATION AND SUBSIDIARIES Business Relationships and Significant Intercompany Transactions For the Year Ended December 31, 2022

						Transaction	
No. (Note 1)	Company name	Counter-party (Note 5)	Relationship(Note 2)	Account title	Amount	Transaction terms	Percentage of consolidated total operating revenues or total assets (Note 3)
0	The Company	Spirox International Limited	1	Accounts receivable	78,495	Monthly settlement	1.94%
_	I I I J		1	Sales revenue	18,450	Monthly settlement	0.96%
			1	Sales returns	18,425	Monthly settlement	0.96%
		Spirox Technology (Shanghai) Co., Ltd.	1	Accounts receivable	237,908	Monthly settlement	5.88%
			1	Other receivables	5,628	According to agreed time	0.14%
			1	Sales revenue	46,117	Monthly settlement	2.41%
			1	Interest income	1,011	According to agreed time	0.05%
		VESP Technology Corporation	1	Interest income	1,622	According to agreed time	0.08%
		Jetek Technology Corp.	1	Accounts payable	1,672	Monthly settlement	0.04%
			1	Purchases	6,202	Monthly settlement	0.32%
		Hefei Spirox Technology Co., Ltd.	1	Accounts receivable	1,122	Monthly settlement	0.03%
			1	Sales revenue	1,620	Monthly settlement	0.08%
			1	Other income	3,850	According to agreed time	0.20%
		Global Future Investment Limited	1	Interest income	1,864	According to agreed time	0.10%
1	VESP Technology Corporation	VESP Technology Co., Ltd.	2	Sales revenue	29,193	Monthly settlement	1.52%
			2	Purchases	3,196	Monthly settlement	0.17%
			2	Sale of tangible assets	11,868	According to agreed time	0.29%
		Global Future Investment Limited	2	Interest income	1,017	According to agreed time	0.05%
2	Spirox Cayman Corporation	Spirox Technology (Shanghai) Co., Ltd.	1	Other receivables	151,294	According to agreed time	3.74%
			1	Interest income	6,401	According to agreed time	0.33%
		HIBON INVESTMENT CORPORATION	3	Other payables	17,494	According to agreed time	0.43%
			3	Interest expenses	2,079	According to agreed time	0.11%
	Spirox International Limited	Spirox Technology (Shanghai) Co., Ltd.	3	Accounts receivable	241,718	Monthly settlement	5.97%
			3	Sales revenue	150,906	Monthly settlement	7.88%
			3	Services expense	60,116	According to agreed time	3.14%
		VESP Technology Co., Ltd.	3	Sales revenue	28,697	Monthly settlement	1.50%
		HIBON INVESTMENT CORPORATION	2	Other payables	61,775	According to agreed time	1.53%
3	Spirox Technology (Shanghai) Co., Ltd.	VESP Technology Co., Ltd.	3	Service revenue	4,109	According to agreed time	0.21%
			3	Purchases	283,489	Monthly settlement	14.81%
4	HIBON INVESTMENT CORPORATION	VESP Technology Co., Ltd.	3	Interest income	4,162	According to agreed time	0.22%
5	BEYOND ENGINEERING CORP.	Hefei Spirox Technology Co., Ltd.	3	Service revenue	22,954	According to agreed time	1.20%
		The Company	2	Right-of-use assets	5,411	According to agreed time	0.13%
		The Company	2	Lease liabilities	4,745	According to agreed time	0.12%

Table 6

Unit:	In thousands of NT dollars
-------	----------------------------

Note 1: The numbers filled in for the transaction company in respect of inter-company transactions are as follows:

- (1) Parent company is '0'.
- (2) The companies are numbered in order starting from '1'.
- Note 2: The relationship with the trader can be marked in one of the following three categories: (If it is the same transaction between the parent company and the subsidiaries or among the subsidiaries, there is no need to disclose it repeatedly. For example, if the parent company has disclosed a transaction with a subsidiary company, the subsidiary part does not need to be disclosed repeatedly; for a transaction between subsidiaries, if one of them has disclosed it, the other subsidiary does not need to disclose it repeatedly.):
 - (1) Parent company to subsidiary.
 - (2) Subsidiary to parent.
 - (3) Subsidiary to subsidiary.
- Note 3: Regarding percentage of transaction amount to consolidated total operating revenues or total assets, it is computed based on period-end balance of transaction to parent company only total assets for balance sheet accounts and based on accumulated transaction amount for the period to consolidated total operating revenues for income statement accounts.
- Note 4: The important transactions in this form can be determined by the Company based on the principle of materiality.
- Note 5: Bright Future Cayman Limited, a subsidiary of the Company, disposed all 75.59% shares of its subsidiary, VESP Technology Co., Ltd. on November 16, 2022, and completed the amendment registration on December 29, 2022. The above disposal of shares caused the Company loss of control over VESP Technology Co., Ltd., Global Future Investment Limited and VESP Technology Corporation, and since December 29, 2022 they are no longer subsidiaries of the Company.

SPIROX CORPORATION AND SUBSIDIARIES Name, Location and Related Information of the Investees (excluding investees in Mainland China) For the Year Ended December 31, 2022

Table 7

					Investmen	nt amour	nt	Balance	at the end of the	he period				Decomized	
Investor	Investee	Location	Major businesses and products		mber 31, 2022	1	mber 31, 2021	Shares (in thousands)	Percentage of ownership (%)	Carrying a	mount		ncome (loss) he investee	Recognized investment income (loss) (Note 1)	Note
Spirox Corporation	HIBON INVESTMENT CORPORATION	Taiwan	General investment	\$	393,272	\$	393,272	53,000,000	100	\$ 86	9,116	\$	153,537	\$ 156,194	
	VESP Technology Corporation	Taiwan	IC verification service		-		200,000	-	-		-	(79,835)	(18,085)	(Note 3 and 4)
	Spirox Cayman Corporation	Cayman Islands	General investment		222,847		308,641	9,000,000	60	66	5,015		333,436	333,436	,
	BEYOND ENGINEERING CORP.	Taiwan	Electronic material retailing		1,472		57,499	397,296	100		1,402)	(6,597)	(Note 2)	
	Spirox Cayman Corporation	Cayman Islands	General investment		197,406		228,272	6,000,000	40	44	5,506		333,436	(Note 2)	
	Jetek Technology Corp.	Taiwan	Semiconductor test equipment sales and solution provision		64,357		64,357	3,000,000	100	4	3,407		4,563	(Note 2)	
Spirox Cayman Corporation	Spirox International Limited	Hong Kong	International trade	USD	7,751	USD	7,751	60,147,500	100	8	8,383	(5,409)	(Note 2)	
	Spirox Corporation U.S.A.	America	Agency of semiconductor equipment and warehousing logistics	USD	1,674	USD	1,674	8,000	100		5,049	(666)	(Note 2)	
	Bright Future Cayman Limited	Cayman Islands	General investment	USD	9,549	USD	5,970	66,039,392	87.08	31	8,718		316,741	(Note 2)	
VESP Technology Co., Ltd.	Global Future Cayman Limited		General investment		-		-	-	-		-	(63,853)	(Note 2)	(Note 4)
Global Future Cayman Limited	VESP Technology Corporation	Taiwan	IC verification service		-		-	-	-		-	(79,835)	(Note 2)	(Note 3 and 4)
Hefei Spirox Technology Co., Ltd.	Excellent Future Limited	Cayman Islands	General investment		-		-	-	100		-		-	-	

Note 1: The investment income (losses) recognized in the current period have been considered the impact of unrealized gains and losses from inter-company transactions.

Note 2: The income of the investee company has been included in its investment company, and will not be expressed separately here to avoid confusion.

Note 3: It was an adjustment of the Group's organizational structure. Since March 31, 2022, 100% of the equity has been transferred from Spirox Corporation to Global Future Cayman Limited.

Note 4: Bright Future Cayman Limited, a subsidiary of the Company, disposed all 75.59% shares of its subsidiary, VESP Technology Co., Ltd. on November 16, 2022, and completed the amendment registration on December 29, 2022. The above disposal of shares caused the Company loss of control over VESP Technology Co., Ltd., Global Future Investment Limited and VESP Technology Corporation, and since December 29, 2022 they are no longer subsidiaries of the Company.

Unit: In thousands of NT dollars, unless specified otherwise

SPIROX CORPORATION AND SUBSIDIARIES Information on Investment in Mainland China For the Year Ended December 31, 2022

				Accumulated		ows during the iod	Accumulated outflow					
Investee company	Main businesse and products	Total amount of paid-in capital (Foreign currencies in Thousands)	Method of	outflow of investment from Taiwan as of January 1, 2022 (Foreign currencies in Thousands)	Outflow	Inflow	of investment from Taiwan to Mainland China as of December 31, 2022 (Foreign currencies in Thousands)	Net income (loss) of investee as of December 31, 2022	Ownership through direct or indirect investment	Investment income (loss) for the year ended December 31, 2022(Note 2)	Carrying value as of Dec emb er 31, 2022	Accumulated inward remittance of earnings as of December 31, 2022
Spirox Technology (Shanghai) Co.,	Development, design, production and sales	\$ 205,065	2 (Spirox Cayman Corporation)	\$ 205,065	\$ -	\$ -	\$ 205,065	\$ 87,168	100%	\$ 92,908 (Note2(2)之 B)	\$ 285,746	\$ -
Ltd.	of IC software		Corporation)									
Shanghai Infinet Technology Co., Ltd.	Computer parts, computer testing, electronic	51,952	1	51,952	-	-	51,952	(25,837)	100%	(25,837) (Note2(2)之 B)	153,220	-
Liu.	components											
(Shanghai)	Fast moving consumer goods agency and	134,937	2 (Spirox Cayman Corporation)	137,520	-	-	137,520	(123,770)	-	(3,007) (Note2(2)之 C)	-	-
U	distribution IC verification service	429,380	2 (Bright Future Cayman	180,000	-	-	180,000	(155,770)	-	(127,824) (Note2(2)之 B)	-	-
Hefei Spirox Technology Co., Ltd.	Development, design, production and sales of IC software	4,648	Limited) 3 (Shanghai Infinet Technology Co., Ltd.)	-	-	-	-	(28,377)	91.73%	(26,041) (Note2(2)之 B)	106,654	-

Accumulated investment in Mainland China as of December 31, 2022 (Foreign currencies in Thousands)	Investment amounts authorized by Investment Commission, MOEA (Foreign currencies in Thousands)	Upper limit on investment authorized by the Investment Commission, MOEA
\$ 574,537	\$ 951,654	\$ 1,668,192

Note 1: Investment methods are classified into the following three categories; fill in the number of category each case belongs to:

(1) Direct investment in the Mainland China.

(2) Indirect investment in Mainland China through companies registered in a third region (the investment companies in the third region shall be specified).(3) Others.

Note 2: In the column of investment income or loss for the year ended December 31, 2022:

(1) It should be indicated if the investee was still in the incorporation arrangements and had not yet any profit or loss during this period.

(2) Indicated the basis for investment profit or loss recognition in the number of one of the following four categories:

A. Financial statements are audited and attested by an international accounting firm which has cooperative relationship with accounting firm in R.O.C.

B. Financial statements are audited and attested by R.O.C. parent company's CPA.

C. Financial statements are prepared by the internal and not audited by an accountant.

D. Financial statements are audited by an accountant

Note 3: New Taiwan Dollar is presented in this table.

Table 8

Unit: In thousands of NT dollars, unless specified otherwise

SPIROX CORPORATION Information of Major Shareholders December 31, 2022

Table 9

	Shares				
Name of major shareholders	Total Shares Owned	Ownership			
	Total Shales Owned	Percentage			
Qin, Jia-qi	12,479,000	10.50%			
Ji-pin Investment Co., Ltd.	9,766,000	8.22%			
Jun-yue Investment Co., Ltd.	8,835,000	7.44%			
Xi-wei Investment Co., Ltd.	8,330,000	7.01%			
MPI CORPORATION	7,000,000	5.89%			

Note 1: The major shareholders' information was derived from the data that the Company issued common shares (including treasury shares) and preference shares in dematerialized form which were registered and held by the shareholders above 5% on the last operating date of each quarter and was calculated by Taiwan Depository & Clearing Corporation. The share capital which was recorded in the financial statements may differ from the actual number of shares issued in dematerialized form because of a different calculation basis.

Note 2: If the aforementioned data contains shares which were held in trust by the shareholders, the data disclosed is the settlor's separate account for the fund set by the trustee. As for the shareholder who reports share equity as an insider whose shareholding ratio is greater than 10% in accordance with Securities and Exchange Act, the shares include the self-owned shares and shares held in trust, and at the same time, the shareholder has the power to decide how to allocate the trust assets. The information on the reported share equity of insider is provided in the "Market Observation Post System".

SPIROX CORPORATION Parent Company Only Financial Statements for the Years Ended December 31, 2022 and 2021 and Independent Auditor's Report

For the convenience of readers, in independent auditors' report and the accompanying parent company only financial statements have been translated into English from the original Chinese version prepared and used in the Republic of China. If there is any conflict between the English version and the original Chinese version or and difference in the interpretation of the two versions, the Chinese-language independent auditors' report and parent company only financial statements shall prevail.

Independent Auditor's Report

The Board of Directors and Shareholders of Spirox Corporation

Opinion

We have audited the accompanying parent company only financial statements of Spirox Corporation, which comprise the parent company only balance sheets as of December 31, 2022 and 2021, and the parent company only statements of comprehensive income, changes in equity and cash flows for the years then ended, and the notes to the parent company only financial statements, including a summary of significant accounting policies.

In our opinion, based on our audits the reports of other independent accountants, the accompanying parent company only financial statements present fairly, in all material respects, the accompanying parent company only financial position of Spirox Corporation as of December 31, 2022 and 2021, and its parent company only financial performance and its parent company only cash flows for the years then ended in accordance with the Regulations Governing the Preparation of Financial Reports by Securities Issuers.

Basis for Opinion

We conducted our audits in accordance with the Regulations Governing Auditing and Attestation of Financial Statements by Certified Public Accountants and auditing standards generally accepted in the Republic of China. Our responsibilities under those standards are further described in the Auditors' Responsibilities for the Audit of the Parent Company Only Financial Statements section of our report. We are independent of Spirox Corporation in accordance with The Norm of Professional Ethics for Certified Public Accountant of the Republic of China, and we have fulfilled our other ethical responsibilities in accordance with these requirements. Based on our audits and the reports of other independent accountants. We believe that the audit evidence we have obtained is sufficient and appropriate to provide a basis for our opinion.

Key Audit Matters

Key audit matters are those matters that, in our professional judgement, were of most significance in our audit of the parent company only financial statements for the year ended December 31, 2022. These matters were addressed in the context of our audit of the parent company only financial statements as a whole, and in forming our opinion thereon, and we do not provide a separate opinion on these matters.

Key audit maters for Spirox Corporation's parent company only financial statements for the year ended December 31, 2022 are stated as follows:

Appropriateness of sales revenue recognition

Spirox Corporation's sales revenue mainly comes from the agency of sales of semiconductor equipment. We consider that whether the recognition time of sales revenue was fairly, is an area of high concern in the audit.

Please refer to Note 4(17) for the accounting policy on revenue recognition.

We performed the following audit procedures:

- 1. Understand the related internal control system and procedures for sales transactions, and further evaluate the effectiveness of the design and implementation of internal control system regarding the sales transactions.
- 2. Ascertain whether the content and classification of the main operating revenue are appropriate, and confirm whether the operating revenue is recognized in accordance with regulations.
- 3. Test the consistency of operating revenue, accounts receivable and credit terms from major customers:
 - (1) Obtain or compile a comparative analysis table of major customers' operating revenue, accounts receivable and credit terms.
 - (2) Obtain and review credit information of the inspected company to its major customers.
 - (3) Whether the maturity for the collection of accounts receivable complies with the credit terms of the inspected company.
- 4. Test authenticity of major customers:
 - (1) Inspect the relevant industry background and other information of manufacturers and customers for the main agency brand to confirm the authenticity of customers.
 - (2) Sample and check the original orders, shipping lists or export declarations of relevant external customers to confirm the consistency of sales revenue recognition amount and time.
- 5. Test the consistency of transactions content with major customers:
 - (1) Whether the collection period of accounts receivable is abnormal.
 - (2) Find out whether the object of significant accounts receivable is consistent with the sales object.
 - (3) Inspect the top ten purchase objects, and check whether there are situations where the purchase and sale objects are the same.

Other Matters

Using the reports of other independent accountants

Among the associates included in the financial statements of Spirox Corporation, Jetek Technology Corp., was prepared according to a different framework for financial reporting that was not been audited by us, but by other accountants. We conducted our audits of the above-mentioned financial statements that have been converted into adjustments made in accordance with the Regulations Governing the Preparation of Financial Reports by Securities Issuers and International Financial Reporting Standards ("IFRS"), International Accounting Standards ("IAS"), Interpretations of IFRS ("IFRIC"), and Interpretations of IAS ("SIC") endorsed by the Financial Supervisory Commission ("FSC") of the Republic of China ("ROC"). Therefore, our opinion on the parent company only financial statements referred to above, which relates to the amount and other financial disclosures of the aforementioned financial statements, were based on the audited reports of other auditors. As of December 31, 2022 and 2021, the total investment accounted for using equity method was NT\$43,407 thousand and NT\$50,875 thousand, accounting for 1.25% and 1.54% of total assets, respectively. For the years ended December 31, 2022 and 2021, share of profits (losses) of subsidiaries accounted for using the equity method was recognized NT\$4,563 thousand and NT\$(4,700) thousand, accounting for 1.59% and 1.33% of profit (loss) before income tax, respectively.

Responsibilities of Management and Those Charged with Governance for the Parent Company Only Financial Statements

Management is responsible for the preparation and fair presentation of the parent company only financial statements in accordance with the Regulations Governing the Preparation of Financial Reports by Securities Issuers, and for such internal control as management determines is necessary to enable the preparation of parent company only financial statements that are free from material misstatement, whether due to fraud or error.

In preparing the parent company only financial statements, management is responsible for assessing Spirox Corporation's ability to continue as a going concern, disclosing, as applicable, matters related to going concern and using the going concern basis of accounting unless management either intends to liquidate Spirox Corporation or to cease operations, or has no realistic alternative but to do so.

Those charged with governance (including members of the Audit Committee) are overseeing Spirox Corporation's financial reporting process.

Auditors' Responsibilities for the Audit of the Parent Company Only Financial Statements

Our objectives are to obtain reasonable assurance about whether the parent company only financial statements as a whole are free from material misstatement, whether due to fraud or error, and to issue an auditors' report that includes our opinion. Reasonable assurance is a high level of assurance, but is not a guarantee that an audit conducted in accordance with the auditing standards generally accepted in the Republic of China will always detect a material misstatement when it exists. Misstatements can arise from fraud or error and are considered material if, individually or in the aggregate, they could reasonably be expected to influence the economic decisions of users taken on the basis of these parent company only financial statements.

As part of an audit in accordance with the auditing standards generally accepted in the Republic of China, we exercise professional judgment and maintain professional skepticism throughout the audit. We also:

- 1. Identify and assess the risks of material misstatement of the parent company only financial statements, whether due to fraud or error, design and perform audit procedures responsive to those risks, and obtain audit evidence that is sufficient and appropriate to provide a basis for our opinion. The risk of not detecting a material misstatement resulting from fraud is higher than for one resulting from error, as fraud may involve collusion, forgery, intentional omissions, misrepresentations, or the override of internal control.
- 2. Obtain an understanding of internal control relevant to the audit in order to design audit procedures that are appropriate in the circumstances, but not for the purpose of expressing an opinion on the effectiveness of Spirox Corporation's internal control.
- 3. Evaluate the appropriateness of accounting policies used and the reasonableness of accounting estimates and related disclosures made by management.
- 4. Conclude on the appropriateness of management's use of the going concern basis of accounting and, based on the audit evidence obtained, whether a material uncertainty exists related to events or conditions that may cast significant doubt on Spirox Corporation's ability to continue as a going concern. If we conclude that a material uncertainty exists, we are required to draw attention in our auditors' report to the related disclosures in the parent company only financial statements or, if such disclosures are inadequate, to modify our opinion. Our conclusions are based on the audit evidence obtained up to the date of our

auditors' report. However, future events or conditions may cause Spirox Corporation to cease to continue as a going concern.

- 5. Evaluate the overall presentation, structure and content of the parent company only financial statements, including the disclosures, and whether the parent company only financial statements represent the underlying transactions and events in a manner that achieves fair presentation.
- 6. Obtain sufficient appropriate audit evidence regarding the financial information of the entities or business activities within Spirox Corporation to express an opinion on the parent company only financial statements. We are responsible for the direction, supervision and performance of the group audit. We remain solely responsible for our audit opinion.

We communicate with those charged with governance regarding, among other matters, the planned scope and timing of the audit and significant audit findings, including any significant deficiencies in internal control that we identify during our audit.

We also provide those charged with governance with a statement that we have complied with relevant ethical requirements regarding independence, and to communicate with them all relationships and other matters that may reasonably be thought to bear on our independence, and where applicable, related safeguards.

From the matters communicated with those charged with governance, we determine those matters that were of most significance in the audit of the parent company only financial statements for the year ended December 31, 2022 and are therefore the key audit matters. We describe these matters in our auditors' report unless law or regulation precludes public disclosure about the matter or when, in extremely rare circumstances, we determine that a matter should not be communicated in our report because the adverse consequences of doing so would reasonable be expected to outweigh the public interest benefits of such communication.

The engagement partners on the audit resulting in this independent auditors' report are Kuan Chao Lin and Ming Yu Wen.

PKF Taiwan

Republic of China

March 23, 2023

The accompanying parent company only financial statements are intended only to present the financial position, financial performance and cash flows in accordance with accounting principles and practices generally accepted in the Republic of China and not those of any other jurisdictions. The standards, procedures and practices to audit such financial statements are those generally applied in the Republic of China. For the convenience of readers, in independent auditors' report and the accompanying parent company only financial statements have been translated into English from the original Chinese version prepared and used in the Republic of China. If there is any conflict between the English version and the original Chinese version or and difference in the interpretation of the two versions, the Chinese-language independent auditors' report and parent company only financial statements shall prevail. As the parent company only financial statements are the use of, or reliance on, the English translation or for any errors or misunderstandings that may derive form the translation.

SPIROX CORPORATION PARENT COMPANY ONLY BALANCE SHEETS December 31, 2022 and 2021 (Expressed in Thousands of New Taiwan Dollars)

]	December 31, 20)22		December 31, 20)21
ASSETS	Note		Amount	%		Amount	%
CURRENT ASSETS	4						
Cash and cash equivalents	6	\$	453,205	13	\$	186,431	6
Financial assets measured at amortized cost, current	8,28		117,619	3		289,970	9
Notes receivable, net	9		-	-		17	-
Accounts receivable, net	9		95,418	3		314,191	10
Accounts receivable from related parties, net	9,27		318,154	9		264,699	8
Other receivables, net	10		151,210	5		5,713	-
Other receivables from related parties	27		5,726	_		75,824	2
Current tax assets	21		89	-		7,577	-
Inventories, net	11		126,626	4		110,414	3
Prepayments	27		70,995	2		126,080	4
Total current assets	2,		1,339,042	39		1,380,916	42
Non-current assets	4		1,559,612			1,500,510	
Financial assets at fair value through other comprehensive	,						
income, non-current	7,26		18,650	1		1,160	_
Investments accounted for using equity method	12, 27		1,534,131	44		1,305,461	40
Property, plant and equipment	13, 27, 28		566,147	16		578,868	17
	13, 27, 28		500,147	10		<i>,</i>	17
Right-of-use assets	14		-	-		35	-
Intangible assets			6,782	-		4,493	-
Deferred tax assets	21		10,951	-		20,958	1
Other non-current assets	28		4,655	-		5,542	-
Total non-current assets		¢	2,141,316	61	¢	1,916,517	
Total assets		\$	3,480,358	100	\$	3,297,433	100
LIABILITIES AND EQUITY	<u> </u>						
CURRENT LIABILITIES	4						
Short-term borrowings	16, 28	\$	-	-	\$	206,414	6
Contract liabilities	19		42,578	1		41,401	1
Accounts payable			146,971	4		250,920	8
Accounts payable to related parties	27		1,672	-		5,076	-
Other payables			51,326	1		49,006	2
Lease liabilities, current	14		-	-		36	-
Current portion of long-term borrowings	16		108,070	3		-	-
Other current liabilities			1,986	1		10,133	
Total current liabilities			352,603	10	_	562,986	17
NON-CURRENT LIABILITIES	4						
Long-term borrowings	16, 28		200,930	6		309,000	10
Deferred tax liabilities	21		139,669	4		95,859	3
Net defined benefit liabilities, non-current	17		4,304	-		9,568	-
Guarantee deposits			2,532	-		1,896	-
Total non-current liabilities			347,435	10		416,323	13
Total liabilities			700,038	20		979,309	30
Equity	4, 18, 23					<i>,</i> <u>,</u>	
Share capital	, ,						
Ordinary shares			1,187,419	34		1,187,419	36
Capital surplus			618,213	17		466,828	14
Retained earnings			010,210	17		100,020	
Legal reserve			683,421	20		683,421	21
Special reserve			235,388	20		370,564	11
Unappropriated earnings			416,282	12		45,384	1
Other equity							
			(211,866) (148,537)	(6) (4)		(238,573)	(7)
Treasury shares			(148,537)	(4)		(196,919)	(6)
Total equity Total liabilities and equity		¢	2,780,320	80	¢	2,318,124	$\frac{70}{100}$
Total liabilities and equity		\$	3,480,358	100	\$	3,297,433	100

The accompanying notes are an integral part of the parent company only financial statements. (With PKF Taiwan auditors' report dated March 23, 2023)

Chairman: Peter Chin

President: Paul Yang

SPIROX CORPORATION PARENT COMPANY ONLY STATEMENTS OF COMPREHENSIVE INCOME For the years ended December 31, 2022 and 2021

(Expressed in Thousands of New Taiwan Dollars, Except for Earnings Per Share)

		2022			2021			
Item	Note		Amount	%		Amount	%	
Operating revenue, net	4, 19, 27	\$	618,294	100	\$	1,190,179	100	
Operating costs	11, 20, 27		514,774	83		969,940	81	
Gross profit	, , , ,		103,520	17		220,239	19	
1								
Operating expenses	20, 27							
Selling expenses			106,095	17		128,306	12	
Administrative expenses			89,014	15		106,473	9	
Research expenses			30,759	5		79,093	7	
Expected credit impairment gains	9		(3,329)	(1)		(7,240)	(1)	
Total operating expenses			222,539	36		306,632	27	
Other operating income and expenses, net	20, 27		5			445		
Operating loss			(119,014)	(19)		(85,948)	(8)	
Non-operating income and expenses								
Interest income	20, 27		7,403	1		4,936	-	
Other income	20, 27		20,653	3		33,530	3	
Other gains or losses	20		59,562	10		(13,367)	(1)	
Financial costs	20		(6,186)	(1)		(12,511)	(1)	
Expected credit impairment losses	10		(4,574)	(1)		-	-	
Share of profit or loss of subsidiaries accounted for using the								
equity method	4, 12		329,720	54		(280,254)	(24)	
Total non-operating income and expenses			406,578	66		(267,666)	(23)	
Profit (loss) before income tax			287,564	47		(353,614)	(31)	
Income tax expense	4, 21		(47,408)	(8)		(3,860)		
Net profit (loss) for the year			240,156	39		(357,474)	(31)	
Other comprehensive income (loss)								
Items that will not be reclassified subsequently to profit or loss			4 702			6 770		
Remeasurement of defined benefit plan			4,793	1		5,772	-	
Unrealized gains (losses) on investments in equity instruments			2 522			0.494	1	
at fair value through other comprehensive income			2,533	-		9,484	1	
Share of the other comprehensive income (loss) of subsidiaries			(0.052)	(1)		15 000	1	
accounted for using the equity method			(8,852)	(1)		15,233	1	
Income tax related to items that will not be reclassified			(959)			(1,154)		
Total items that will not be reclassified to profit or loss Items that may be reclassified subsequently to profit or loss			(2,485)			29,335	2	
Exchange differences on translating the financial statements of								
foreign operations	4, 18		22,288	4		(9,635)	(1)	
Share of the other comprehensive income (loss) of subsidiaries	4, 10		22,200	-		(9,033)	(1)	
accounted for using the equity method			14,561	2		(6,009)		
Income tax related to items that may be reclassified			(5,873)	(1)		3,128	-	
Total items that may be reclassified subsequently to profit or loss			30,976	5		(12,516)	(1)	
Total other comprehensive income			28,491	5		16,819	1	
Total comprehensive income for the year		\$	268,647	44	\$	(340,655)	(30)	
2 cm comprenentive meane for the year		Ψ	200,047		Ψ	(310,033)		
Earnings (loss) per share	4, 22							
Basic	., 	\$	2.14		\$	(3.70)		
Diluted		\$	2.13		\$	(3.70)		
		-			-	<u> </u>		

The accompanying notes are an integral part of the parent company only financial statements. (With PKF Taiwan auditors' report dated March 23, 2023)

President: Paul Yang

SPIROX CORPORATION PARENT COMPANY ONLY STATEMENTS OF CHANGES IN EQUITY For the years ended December 31, 2022 and 2021 (Expressed in Thousands of New Taiwan Dollars)

				Retained earnings			Other equity			
Item	Ordinary share	Capital surplus_	Legal reserve	Special reserve	Unappropriated earnings	Exchange differences on translating the financial statements of foreign operations	Unrealized gains (losses) on financial assets measured at fair value through other comprehensive income	Others	Treasury shares	Total equity
Balance, January 1, 2021	\$ 1,024,419	\$ 238,477	\$ 683,421	\$ 378,009	\$ 514,639	\$ (56,189)	\$ (308,915)	\$ (9,514)	\$ (203,341)	\$ 2,261,006
Appropriation of earnings:										
Reversal of special reserve	-	-	-	(7,445)	7,445	-	-	-	-	-
Cash dividends from capital surplus-NT\$0.2 per share	-	(19,123)	-	-	-	-	-	-	-	(19,123)
Net loss for the year ended December 31, 2021	-	-	-	-	(357,474)	-	-	-	-	(357,474)
Other comprehensive income (loss) for year ended December 31, 2021, net of income tax					3,649	(12,516)	25,686	-		16,819
Total comprehensive income (loss) for the year ended December 31, 2021			-		(353,825)	(12,516)	25,686			(340,655)
Issue of shares	163,000	228,200	-	-	-	-	-	-	-	391,200
Share-based payment transactions	-	10,494	-	-	-	-	-	-	-	10,494
Treasury shares transferred to employees	-	57	-	-	-	-	-	-	6,422	6,479
Adjustments due to dividends that subsidiaries received from parent company	-	71	-	-	-	-	-	-	-	71
Changes in ownership interests in subsidiaries	-	8,652	-	-	-	-	-	-	-	8,652
Disposals of investments in equity instruments at fair value through other comprehensive										
income	-	-	-	-	10,556	-	(10,556)	-	-	-
Disposals of investments in equity instrument at fair value through other comprehensive										
income of subsidiaries accounted for using the equity method					(133,431)		133,431			
Balance, December 31, 2021	1,187,419	466,828	683,421	370,564	45,384	(68,705)	(160,354)	(9,514)	(196,919)	2,318,124
Appropriation of earnings:										
Reversal of special reserve	-	-	-	(135,176)	135,176	-	-	-	-	-
Cash dividends from capital surplus-NT\$0.19992 per share	-	(22,413)	-	-	-	-	-	-	-	(22,413)
Net profit for the year ended December 31, 2022	-	-	-	-	240,156	-	-	-	-	240,156
Other comprehensive income (loss) for year ended December 31, 2022, net of income tax		-	-	-	3,814	30,976	(6,299)	-		28,491
Total comprehensive income (loss) for the year ended December 31, 2022				. <u> </u>	243,970	30,976	(6,299)			268,647
Share-based payment transactions	-	1,460	-	-	-	-	-	-	-	1,460
Treasury shares transferred to employees	-	(1,979)	-	-	(8,248)	-	-	-	48,382	38,155
Adjustments due to dividends that subsidiaries received from parent company	-	71	-	-	-	-	-	-	-	71
Changes in ownership interests in subsidiaries		174,246				(7,484)		9,514		176,276
Balance, December 31, 2022	\$ 1,187,419	\$ 618,213	\$ 683,421	\$ 235,388	\$ 416,282	\$ (45,213)	\$ (166,653)	\$ -	\$ (148,537)	\$ 2,780,320

The accompanying notes are an integral part of the parent company only financial statements. (With PKF Taiwan auditors' report dated March 23, 2023)

President: Paul Yang

Chairman: Peter Chin

SPIROX CORPORATION PARENT COMPANY ONLY STATEMENTS OF CASH FLOWS

For the years ended December 31, 2022 and 2021

(Expressed in Thousands of New Taiwan Dollars)

		2022		2021
Cash flows from operating activities:	¢	005 544	¢	
Net profit (loss) before income tax	\$	287,564	\$	(353,614)
Adjustments for :		10 100		20 415
Depreciation		18,182		20,415
Amortization		3,392		1,485
Expected credit impairment losses (gains)		1,245		(7,240)
Provision for inventory market price decline and lobsolete and slow-moving inventories		20 541		7 225
		29,541		7,225
Gains on financial assets measured at fair value through profit or loss, net		-		-
Financial costs		6,186		12,511
Interest income		(7,403)		(4,936)
Share-based payment		1,460		10,494
Share of profit or loss of subsidiaries accounted for using the equity method		(329,720)		280,254
Gains on disposal of property, plant and equipment, net		(5)		(455)
Losses on lease modification		-		10
Gains on foreign exchange, net		(45,732)		(500)
Changes in operating assets and liabilities		17		(17)
Decrease (increase) in notes receivable		17		(17)
Decrease (increase) in accounts receivable		232,134		(22,547)
Increase in accounts receivable from related parties		(24,453)		(89,904)
Decrease (increase) in other receivables		360		(3,017)
Decrease (increase) in other receivables from related parties		6,713		(5,163)
Decrease (increase) in inventories		(45,753)		158
Decrease (increase) in prepayments		55,085		(48,810)
Increase in contract liabilities		1,177		21,273
Increase (decrease) in accounts payable		(109,398)		109,085
Increase (decrease) accounts payable to related parties		(3,404)		3,815
Increase (decrease) other payables		2,411		(1,886)
Decrease in other payables to related parties		-		(14,655)
Increase (decrease) other current liabilities		(8,147)		7,407
Decrease in net defined benefit liabilities		(471)		(5,095)
Cash generated from (used in) operations		70,982		(83,707)
Interest received		4,871		5,567
Interest paid		(6,300)		(12,595)
Income tax refund		7,065		-
Income tax paid		-		(231)
Net cash generated from (used in) operating activities		76,618		(90,966)
Cash flows from investing activities:				
Acquisitions of financial assets at fair value through other comprehensive income		(14,957)		-
Proceeds from disposal of financial assets at fair value through other comprehensive income		-		76,519
Decrease (increase) in financial assets at amortized cost		177,087		(86,040)
Proceeds from disposals of investment accounted for using equity method		219,600		-
Proceeds from capital return of investments accounted for using equity method		85,794		-
Acquisitions of property, plant and equipment		(5,624)		(19,546)
Proceeds from disposal of property, plant and equipment		203		21,046
Decrease in refundable deposits		887		230
Increase in other receivables		(146,065)		-
Decrease in other receivables from related parties		66,432		35,932
Acquisitions of intangible assets		(5,681)		(5,484)
Net cash generated from investing activities		377,676		22,657

	2022		2021	
(Continued)				
Cash flow from financing activities:				
Decrease in short-term borrowing	\$	(206,640)	\$	(539,542)
Proceeds from long-term borrowings		-		139,000
Increase in guarantee deposits		636		55
Cash payment for the principal portion of the lease liabilities		(36)		(248)
Cash dividends		(22,413)		(19,123)
Proceeds from issuing shares		-		391,200
Proceeds from treasury shares transferred to employees		38,155		6,479
Net cash used in financing activities		(190,298)		(22,179)
Effects of foreign exchange rate changes on cash and cash equivalents		2,778		(912)
Increase (decrease) in cash and cash equivalents		266,774		(91,400)
Cash and cash equivalents at the beginning of the year		186,431		277,831
Cash and cash equivalents at the end of the year	\$	453,205	\$	186,431

The accompanying notes are an integral part of the parent company only financial statements. (With PKF Taiwan auditors' report dated March 23, 2023)

President: Paul Yang

SPIROX CORPORATION NOTES TO PARENT COMPANY ONLY FINANCIAL STATEMENTS For the Years Ended December 31, 2022 and 2021 (Amounts in Thousands of New Taiwan Dollars, Unless Specified Otherwise)

1. General Information

Spirox Corporation (the "Company") was established in December 11, 1987. The Company's main business includes the design and sales of computer parts, computer inspection machines, electronic components, computer disk drivers and power supplies, sales and repair of microcomputers and their peripheral devices, computer software designs, and the importing and exporting trade business for the aforesaid products, as well as agency, quotation, bidding and distribution business of the related products of domestic and foreign manufactures.

On December 12, 2002, the Company's shares were listed and traded on the Taiwan Stock Exchange.

On April 29, 2003, the Company was resolved by the Board of Directors to merge with Spirox Systems Corporation by an absorption merger. On September 29, 2003 as the base date for the merger and capital increase was approved by the resolution of the Board of Directors on April 29, 2003. Spirox Corporation would be the surviving company while Spirox Systems Corporation would be dissolved in the merger. The name of the surviving company after the merger is still Spirox Corporation.

The Company was approved by the resolution of the Board of Directors on May 10, 2017 to divide and transfer the relevant business of design and integration service department to VESP Technology Corporation, which was newly established and 100% owned by the Company. VESP Technology Corporation issued new shares to the Company as consideration, and September 1, 2017 was the base date for the division. In addition, due to the reorganization, the Company's 100% shareholding of VESP Technology Corporation in 2022 had been transferred to Global Future Investment Limited. Please refer to Note 12 for details.

The financial statements of the Company are presented in the Company's functional currency, the New Taiwan Dollar.

2. The Authorization of Financial Statements

The accompanying parent company only financial statements were approved and authorized for issue by the Board of Directors on March 23, 2023.

3. Application of New and Revised International Financial Reporting Standards

a. Initial application of amendments to the International Financial Reporting Standards (IFRS), International Accounting Standards (IAS), IFRIC Interpretations (IFRIC), and SIC Interpretations (SIC), (collectively, the "IFRSs") endorsed and issued into effect by the Financial Supervisory Commission (FSC).

New standards, interpretations and amendments endorsed by FSC effective since 2022 are as follows:

New, Revised or Amended Standards and Interpretations	Effective Date Issued by IASB
Amendments to IFRS 3 "Reference to the Conceptual	January 1, 2022
Framework"	
Amendments to IAS 16 "Property, Plant and Equipment -	January 1, 2022
Proceeds before Intended Use"	
Amendments to IAS 37 "Onerous Contracts-Cost of Fulfilling a	January 1, 2022
Contract"	
Annual Improvements to IFRS Standards 2018-2020 Cycle	January 1, 2022
minuar improvements to it his standards 2010 2020 Cycle	Junuary 1, 2022

b.Amendments to the IFRSs issued by International Accounting Standards (IASB) and endorsed by the FSC with effective date starting 2023

New standards, interpretations, and amendements endorsed by FSC effective since 2023 are as follows:

New Deviced on Amended Standards and Intermetations	Effective Date
New, Revised or Amended Standards and Interpretations	Issued by IASB
Amendments to IAS 1 "Disclosure of Accounting Policies"	January 1, 2023
Amendments to IAS 8 "Definition of Accounting Estimates"	January 1, 2023
Amendments to IAS 12 "Deferred Tax related to Assets and	January 1, 2023
Liabilities arising from a Single Transaction"	

c. The IFRSs issued by IASB but not yet endorsed and issued into effect by the FSC

New, Revised or Amended Standards and Interpretations	Effective Date
Thew, Revised of Americaed Standards and interpretations	Issued by IASB
Amendments to IFRS 10 and IAS 28 "Sale or Contribution of	To be determined by
Assets between an Investor and its Associate or Joint Venture"	IASB
Amendments to IFRS 16 "Lease Liability in a Sale and	January 1, 2024
Leaseback"	-
IFRS 17 "Insurance Contracts" and Amendments to IFRS 17	January 1, 2023
"Insurance Contracts" replace IFRS 4 "Insurance Contracts"	-
Amendments to IAS 1 "Classification of Liabilities as Current	January 1, 2024
or Noncurrent"	
Amendments to IAS 1 "Non-current Liabilities with	January 1, 2024
Covenants"	-

As of the date the accompany parent company only financial statements were authorized for issue, the Company continues in evaluating the impact on its financial position and financial performance as a result of the initial adoption of the aforementioned standards or interpretations. The related impact will be disclosed when the Company completes the evaluation.

4. Summary of Significant Accounting Policies

a. Statement of compliance

The accompanying parent company only financial statements have been prepared in conformity with the Regulations Governing the Preparation of Financial Reports by Securities Issuers.

b. Basis for preparation

The parent company only financial statements have been prepared on the historical cost basis except for financial instruments which are measured at fair values and net defined benefit liabilities which are measured at the present value of the defined benefit obligation less the fair value of plan assets.

The fair value measurements, which are grouped into Levels 1 to 3 based on the degree to which the fair value measurement inputs are observable and based on the significance of the inputs to the fair value measurement in its entirety, are described as follows:

- 1) Level 1 inputs are quoted prices (unadjusted) in active markets for identical assets or liabilities.
- 2) Level 2 inputs are inputs other than quoted prices included within Level 1 that are observable for assets or liabilities, either directly (i.e., as prices) or indirectly (i.e., derived from prices).
- 3) Level 3 inputs are unobservable inputs for an assets or liabilities.

When preparing these parent company only financial statements, the Company used the equity method to account for its investment in subsidiaries. In order for the amounts of net profit for the year, other comprehensive income for the year and total equity in these parent company only financial statements to be the same as the amount attributable to owners of the Company in its consolidated financial statements, adjustments arising from the differences in accounting treatment between parent company only basis and consolidated basis were made to the investments accounted for by the equity method, the share of profit or loss of subsidiaries and the equity items, as, appropriate, in these parent company only financial statements.

c. Classification of assets and liabilities as current and non-current

Current asset are assets held for trading purposes and assets expected to be converted to cash, sold or consumed within 12 months from the end of the reporting period. Current liabilities are obligations incurred for trading purposes and obligations expected to be settled within 12 months from the end of the reporting period. Assets and liabilities that are not classified as current are noncurrent assets and liabilities, respectively.

d. Foreign currencies

Items include in the financial statements are measured using the currency of the primary economic environment in which the entity operates (the "functional currency"). The parent company only financial statements are presented in New Taiwan Dollars, which is the Company's junctional and presentation currency.

In preparing the parent company only financial statements, transactions in currencies other than the entity's functional currency (foreign currencies) are recognized at the rates of exchange prevailing at the dates of the transactions. At the end of each reporting period, monetary items denominated in foreign currencies are retranslated at the rates prevailing at that date. Such exchange differences are recognized in profit or loss in the year in which they arise. Non-monetary items measured at fair value that are denominated in foreign currencies are retranslated at the rates prevailing at the date when the fair value was determined Exchange differences arising on the retranslation of non-monetary items are included in profit or loss for the year except for exchange differences arising on the retranslation of non-monetary items in respect of which gains and losses are recognized directly in other comprehensive income, in which case, the exchange differences are also recognized directly in other comprehensive income. Non-monetary items that are measured in terms of historical cost in foreign currencies are not retranslated.

For the purposes of presenting parent company only financial statements, the assets and liabilities of the Company's foreign operations are translated into NT\$ using the exchange rates prevailing at the end of each reporting period. Income and expense items are translated at the average exchange rates for the period. Exchange differences arising, if any, are recognized in other comprehensive income and accumulated in equity.

e. Cash and cash equivalents

Cash and cash equivalent include cash on hand, demand deposits, time deposits with original maturities of less than 3 months, and highly liquid investments that are readily convertible to known amounts of cash with insignificant risk of changes in value.

f. Inventories

Inventories are recorded at cost and calculated using the weighted-average method. The purchase cost of inventories includes the purchase price, import taxes and other taxes (except for the part that can be recovered by the enterprise from the taxation authority), as well as transportation, handling and other costs directly attributable to the acquisition of the goods. Trade discounts, concessions and other similar items are deducted from determining the cost of purchase.

Inventories are measured at the lower of cost or net realizable value. Net realizable value refers to estimated selling price, minus the estimated cost to be completed and the estimated cost required to complete the sale. When the comparative cost and the net realizable value are lower, the comparison is made item by item. The amount of inventories written down from cost to net realizable value is recognized as cost of goods sold and will be re-evaluated the net realizable value of inventories in each subsequent period. If the factors that previously caused the net realizable value of the inventory to be lower than the cost have vanished, or there is evidence that the net realizable value has increased due to changes in economic conditions, within the scope of the original offset amount, the increase in the net realizable value of the inventory shall be reversed and recognized as the reduction of the cost of goods sold in the current period.

g. Investments in subsidiaries

The Company uses the equity method to account for its investments in subsidiaries.

A subsidiary is an entity that is controlled by the Company.

Under the equity method, investments in subsidiaries are initially recognized at cost and adjusted thereafter to recognize the Company's share of the profit or loss and other comprehensive income of those subsidiaries. The Company also recognizes the changes in the Company's share of the equity of subsidiaries.

Changes in the Company's ownership interest in a subsidiary that do not result in the Company losing control of the subsidiary are equity transactions. The Company recognizes directly in equity any difference between the carrying amount of such investments and the fair value of the consideration paid or received.

When the Company's share of losses of an associate equals or exceeds its interest in that associate (including carrying amount of investments in associates using equity method and other long-term interests of net investment in associates and joint ventures), the Company continues recognizing its share of further losses.

Any excess of the cost of an acquisition over the Company's share of the net fair value of the identifiable assets and liabilities of a subsidiary that constitutes a business at the date of acquisition is recognized as goodwill, which is included within the carrying amount of the investment and is not amortized. Any excess of the Company's share of the net fair value of the identifiable assets and liabilities over the cost of the acquisition is recognized immediately in profit or loss.

The Company assesses its investment for any impairment by comparing the carrying amount with the estimated recoverable amount as assessed based on the entire financial statements of the invested company. Impairment loss is recognized when the carrying amount exceeds the recoverable amount. If the recoverable amount of the investment subsequently increases, the Company recognizes reversal of the impairment loss; the adjusted post-reversal carrying amount should not exceed the carrying amount that would have been recognized (net of amortization or depreciation) had no impairment loss been recognized in prior years. An impairment loss recognized on goodwill cannot be reversed in a subsequent period.

When the Company loses control of a subsidiary, it recognizes the investment retained in the former subsidiary at its fair value at the date when control is lost. The difference between the fair value of the retained investment plus any consideration received and the carrying amount of the previous investment at the date when control is lost is recognized as a gain or loss in profit or loss. Besides, the Company accounts for all amounts previously recognized in other comprehensive income in relation to that subsidiary on the same basis as would be required if the Company had directly disposed of the related assets or liabilities.

Profits or losses resulting from downstream transactions are eliminated in full in the parent company only financial statements. Profits and losses resulting from upstream transactions and transactions between subsidiaries are recognized in the parent company only financial statements only to the extent of interests in the subsidiaries that are not related to the Company.

h. Property, plant and equipment

Property, plant and equipment are initially measured at cost and subsequently measured at cost less accumulated depreciation and accumulated impairment loss.

Except for freehold land is not depreciated, depreciation of property, plant and equipment is recognized using the straight-line method. Each significant part is depreciated separately. The estimated useful lives, residual values and depreciation methods are reviewed at the end of each reporting period, with the effects of any changes in the estimates accounted for on a prospective basis.

On derecognition of an item of property, plant and equipment, the difference between the sales proceeds and the carrying amount of the asset is recognized in profit or loss.

i. Leases

If a contract transfers control over the use of an identified asset for a period of time in exchange for consideration, the contract is a lease or includes a lease.

Lessor

The lessor classifies each lease as an operating lease or a finance lease. A lease that transfers almost all the risks and rewards attached to the ownership of the underlying asset is financial lease; if a lease does not transfer almost all the risks and rewards attached to the ownership of underlying asset, it is an operating lease.

If it is an operating lease, the lessor recognizes the lease payments as income on a straightline basis, but if other systematic basis is more representative of the form of the reduced use efficiency of the underlying asset, this basis applies. If it is a financial lease, the lessor shall recognize the finance lease receivables and the unearned finance income of the finance lease on the lease start date, and adopts a systematic and reasonable basis to allocate the finance income to the lease period, so that each period of the lease period has a fixed rate of return.

Lessee

The Company recognizes right-of-use assets and lease liabilities for all the commencement date of the lease. The right-of-use asset is measured at cost, and the lease liability is based on the present value of the lease payment not yet paid on that date.

The right-of-use assets shall be depreciated, and its depreciation period shall be the earlier of the period from the beginning of the end of useful life of the right-of-use asset or the expiration of the lease terms ; However, if the lessee will acquire the ownership of leased asset at the end of the lease term, or if the cost of the right-of-use asset reflects the exercise of the purchase option, the depreciation period is from the lease start date to the useful life of the underlying asset.

Lease liabilities use the effective interest rate method to calculate interest expense, so that the interest rate of each period calculated based on the lease liability balance is fixed. Lease payments are used to pay interest and reduce lease liabilities. The interest on the lease liabilities is recognized in profit or loss.

j. Intangible assets

1) Intangible assets acquired separately

Intangible assets with finite useful lives that are acquired separately are initially measured at cost and subsequently measured at cost less accumulated amortization and accumulated impairment loss. Amortization is recognized on a straight-line basis. The estimated useful life, residual values, and amortization method are reviewed at the end of each reporting period, with the effect of any changes in estimate accounted for on a prospective basis.

Intangible assets with indefinite useful lives that are acquired separately are measured at cost less accumulated impairment loss. Intangible assets with indefinite useful lives are stated at cost less accumulated impairment losses.

2) Derecognition of intangible assets

On derecognition of an intangible asset, the difference between the net disposal proceeds and the carrying amount of the asset is recognized in profit or loss.

k. Impairment

At the end of each reporting period, the consolidated company reviews the carrying amounts of its assets, to determine whether there is any indication that those assets have suffered an impairment loss. If any such indication exists, the recoverable amount of the asset is estimated in order to determine the extent of the impairment loss. When it is not possible to estimate the recoverable amount of an individual asset, the Company estimates the recoverable amount of an individual asset, the recoverable amount of the cash-generating unit to which the asset belongs. Corporate assets are allocated to the individual cash-generating units on a reasonable and consistent basis of allocation.

If the recoverable amount of an asset or cash-generating unit is estimated to be less than its carrying amount, the carrying amount of the asset or cash-generating unit is reduced to its recoverable amount, with the resulting impairment loss recognized in profit or loss.

If the carrying amount of an asset or cash-generating unit is estimated to be more than its recoverable amount, the carrying amount of the asset or cash-generating unit is reduced to its recoverable amount, with the resulting impairment loss recognized in current profit or loss.

When an impairment loss is subsequently reversed, the carrying amount of the corresponding asset or cash-generating unit is increased to the revised estimate of its recoverable amount, but only to the extent of the carrying amount that would have been determined had no impairment loss been recognized on the asset or cash-generating unit in prior years. A reversal of an impairment loss is recognized in profit or loss.

1. Financial instruments

Financial assets and financial liabilities are recognized only when the Company becomes a party to the contractual terms of the financial instruments. At the time of initial recognition, it should be measured at fair value. If it is not a financial asset or financial liability that is measured at fair value through profit or loss, the transaction costs directly attributable to the acquisition or the issuance of the financial asset or financial liability should be added or subtracted. However, accounts receivable that do not contain a significant financial component should be measured at the transaction price when initially recognized.

Financial assets are only delisted when one of the following conditions is met:

- a) Invalidation of contractual rights from cash flow of financial assets;
- b)Almost all risks and rewards of transferring ownership of financial assets, or almost all risks and rewards of ownership of the financial assets are neither transferred not retained, and control of the financial assets is not retained.

For financial products with an active market, the fair value is based on the public quoted prices in the active market; for financial products without an active market, the fair value is estimated by evaluation method.

The recognition and delisting of conventional transaction financial assets are based on the transaction day accounting treatment.

2) Financial assets

Financial assets are based on the business model for managing financial assets and the contractual cash flow characteristics of financial assets. Financial assets held by the Company are classified into measured at amortized cost, at fair value through profit or loss and at fair value through other comprehensive income:

Measured at amortized cost

If a financial asset meets the following two conditions at the same time, it will be measured at the amortized cost:

- a) Financial assets are held under a certain business model. The purpose of this model is to hold financial assets to collect contractual cash flows.
- b) The contractual terms of the financial asset generate cash flows on a specific date, and these cash flows are all interest on the payment of the principal and the amount of principal in circulation.

For financial assets measured at amortized cost, their benefits or losses are recognized in profit and loss, but if they are part of a hedging relationship, they are treated as hedging accounting. Interest income is calculated using the effective interest method.

Interest income is calculated using the effective interest method.

At fair value through other comprehensive income

If a financial asset meets the following two conditions at the same time, it will be measured at fair value through other comprehensive income :

- a) Financial assets are held under a certain business model whose purpose is achieved by collecting contractual cash flows and selling financial assets ; and
- b) The contractual terms of the financial asset generate cash flows on a specific date, and these cash flows are all interest on the payment of the principal and the amount of principal in circulation.

Gains or losses are recognized in other comprehensive profit and loss, except for derogation benefits or losses and foreign currency exchange gains and losses. When assets are delisted, the accumulated benefits or losses listed in other comprehensive profit and loss are reclassified from equity to profit and loss.

If the investment in a specific equity instrument that should be measured at fair value through profit and loss is not held for trading, nor is it a contingent consideration recognized in a business combination, an irrevocable choice can be made at the time of

initial recognition and its subsequent fairness Changes in value are reported in other comprehensive income. In this case, the profit or loss is recognized in other comprehensive profits and losses, but dividends that are not investment cost recovery are included in the profits and losses. When assets are delisted, the accumulated benefits or losses listed in the other comprehensive profit and loss shall not be reclassified to profit and loss.

Measured at fair value through profit or loss

Financial assets are all measured at fair value through profit and loss, except when measured at amortized cost or at fair value through other comprehensive profits and losses.

At the time of initial recognition, financial assets can be irrevocably designated as measured at fair value through profit and loss to eliminate or significantly reduce. If not designated, it will be measured by using different basis to measure assets or liabilities or recognizing its benefits and losses. Or the recognition is inconsistent.

The benefit or loss is recognized in the profit and loss, but if it is part of the hedging relationship, it shall be treated as hedging accounting.

2) <u>Financial liabilities</u>

Financial liabilities shall be classified as measured at amortized cost, except for derivatives that do not comply with hedging accounting, designated as measured at fair value through profit and loss, and contingent consideration in a business combination that shall be classified as measured at fair value through profit or loss. Measured, except for financial liabilities that are not in compliance with delisted transfers or continuous participation in transferring assets, financial guarantee contracts, and commitments to provide loans at lower than market interest rates.

3) Impairment

Financial assets measured at amortized cost, financial assets measured at fair value through other comprehensive gains and losses, contract assets and loan commitments under applicable impairment regulations, and financial guarantee contracts to measure impairment based on the expected credit loss model. If the credit risk of a financial instrument has increased significantly since its initial recognition, the allowable loss is measured in the amount of expected credit loss during the duration of each reporting day ; If the credit risk of a financial instrument has not increased significantly since the initial recognition, the 12-month expected credit loss amount will be used to measure the allowable loss on the reporting date.

m. Provisions

The reserve for liabilities shall be recognized when the company has a present obligation as a result of a past event, and it is probable that an outflow of resources embodying economic benefits will be required to settle the obligation, and a reliable estimate can be made of the amount of the obligation.

n. Employee benefits

1) <u>Short-term employee benefits</u>

Liabilities recognized in respect of short-term employee benefits are measured at the undiscounted amount of the benefits expected to be paid in exchange for the related services.

2) <u>Retirement benefits</u>

Payments to defined contribution retirement benefit plans are recognized as expenses when employees have rendered services entitling them to the contributions. For defined retirement benefits plan, the pension shall be recognized according to the actuarial results. Remeasurement, comprising actuarial gains and losses and the return on plan assets (excluding interest), is recognized in other comprehensive income in the period in which it occurs. Remeasurement recognized in other comprehensive income is reflected immediately in retained earnings and will not be reclassified to profit or loss.

o. Share-based payment arrangement

Employee share option

Employee share option is recognized as expenses on a straight-line basis during the vesting period based on the fair value of the equity instrument on the grant date and the best estimated quantity expected to be acquired, and the capital reserve-employee share option is adjusted at the same time. If it is immediately vested on the grant date, it shall be fully recognized as an expense on the grant date. The signing date that the Company transfers treasury stocks to employees is the date of grant.

The Company revises the estimated number of employee share option expected to be vested on each balance sheet date. If there is a revision to the original estimated quantity, the affected number is recognized as profit or loss, so that the accumulated expenses reflect the revised estimate, and the capital reserve-employee share option is adjusted accordingly.

p. Government grants

Government grants are recognized only when it is reasonably certain that the Company will comply with the conditions attached to the government subsidies and will receive such subsidies.

Government grants are recognized in the profit and loss on a systematic basis during the period when the related costs that they intend to compensate are recognized as expenses by the Company. Government grants that are conditional on the acquisition, construction or other means of acquisition of non-current assets of the Company are recognized as deferred income and transferred to profit and loss during the useful life of the relevant assets at a reasonable and systematic basis.

If the government grants are used to compensate for expenses or losses that have occurred, or is for the purpose of providing immediate financial support to the Company and there is

no future related costs, it is recognized in the profit and loss during the period when it can be received.

q. Revenue recognition

The Company allocates the transaction price to each contractual performance obligation after the contractual performance obligation is identified in the customer contract and recognized revenue when each performance obligation is satisfied.

Sales revenue comes from the agency sales of related products of integrated circuit (IC) design and verification equipment and the agency of fast-moving consumer goods. The Company recognizes revenue and accounts receivable at the time when the customer has the right to set the price and use the products and has the primary responsibility for re-selling the products and bears the risk of obsolescence of the products when the goods are shipped or delivered to the location designated by the customers.

r. Income tax

The income tax consists of current income tax and deferred income tax. The current income tax and deferred income tax shall be recognized in profit or loss, other than the income tax related to combined entities, and items stated into other comprehensive income or stated into equity directly.

The current income tax includes the projected income tax payable or tax refund receivable based on the current taxable income (loss), and the adjustment of income tax payable or tax refund receivable in the previous years. The amount refers to the best estimates of the expected payables or receivables measured on the basis of the statutory tax rate or tax rate substantially enacted on the reporting date. Adjustments of prior years' tax liabilities are added to or deducted from the current year's tax provision.

According to the Income Tax Law, an additional tax on unappropriated earnings is provided for as income tax in the year the shareholders approve to retain the earnings.

Deferred tax assets and deferred tax liabilities are offset, if a legally enforceable right exists to set off current income tax assets against current income tax liabilities and the deferred taxes relate to the same taxable entity and the same taxation authority.

Deferred tax assets are recognized only to the extent that it is probable that future taxable profit will be available against which the temporary differences can be utilized. At each balance sheet date, unrecognized and recognized deferred tax assets are reassessed.

s. Earnings (loss) per share

The basic profit (loss) per share is calculated by the current net profit (loss) divided by the weighted average number of shares outstanding. However, upon capitalization of retained earnings or capitalization of capital reserves, or if the decrease is due to capital reduction to write off losses, it will be adjusted retrospectively according to the ratio of capital increase and capital reduction. Diluted earnings (loss) per share is calculated using the same manner as basic profit (loss) per share, but only after the effect of all dilutive potential ordinary shares are adjusted.

t. Employees' compensation and directors' remuneration

Employees' compensation and directors' remuneration are recognized as current expense and liability, provided that such recognition is required under legal or constructive obligation and those amounts can be reliably estimated. If there is any change in the amount after the shareholders' meeting in the following year, the change in accounting estimate will be adjusted and recorded to profit or loss of the following year.

u. Operating segments report

An operating segment is a component of an entity, that engages in business activities from which it may earn revenues and incur expenses (including revenues and expenses relating to transactions with other components of the same entity). Whose operating results are regularly reviewed by the entity's chief operating decision maker to make decisions about resources to be allocated to the segment and assess its performance, and for which discrete financial information is available.

5. <u>Critical Accounting Judgments and Key Sources of Estimation and Uncertainty</u>

The parent company only financial reports of the Company are affected by accounting policies, accounting assumptions and estimates, and the management must make appropriate professional judgments when preparing the consolidated financial reports.

The assumptions and estimates of the Company are the best estimates made in accordance with the relevant International Financial Reporting Standards. Estimates and assumptions are based on historical experience and other relevant factors, but actual results may differ from these estimates and assumptions.

The estimates and assumptions are reviewed on an ongoing basis. Revisions to accounting estimates are recognized in the period in which the estimates are revised if the revisions affect only that period or in the period of the revisions and future periods if the revisions affect both current and future periods.

The Company considers the economic implications of the COVID-19 in domestic when making its critical accounting estimates, including cash flow estimates, growth rate, discount rate and profitability, etc. The management will continue to review the estimates and underlying assumptions.

a. Fair value measurement and valuation process of financial assets

When there is no market quotation for financial assets measured at fair value in an active market, the Company will decide whether to outsource the valuation and determine the appropriate fair value valuation technique in accordance with relevant laws or judgments.

If input values at Level 1 cannot be obtained when estimating the fair value, the Company or the appraiser appointed shall refer to information of the analysis of the investee's financial status and operating results, recent transaction prices, quotations of the same equity instruments in inactive markets, quotations of similar instruments in active markets and valuation multiples of comparable companies, etc. to determine the input values. If the actual changes in future input values differ from expectations, changes in fair value may occur. Please refer to Note 26 for descriptions of fair value valuation techniques and input values.

b.Estimated impairment of financial assets

The estimated impairment of accounts receivable is based on the Company's assumptions about the default rate and expected loss rate. The Company considers historical experience as well as forward-looking information to make assumptions and select inputs for impairment assessments.

6. Cash and Cash Equivalents

	December 31, 2022	December 31, 2021
Cash on hand	\$ -	\$ 20
Demand deposits	208,205	186,411
Cash equivalents (investments with		
original maturities less than 3		
months)-Time deposits	_245,000	
	<u>\$453,205</u>	<u>\$186,431</u>

The market rate intervals of time deposits at the end of the reporting period were as follows:

	December 31, 2022	December 31, 2021
Time deposits with original maturities of		
less than 3 months	0.32%~1.035%	-

7. Financial assets measured at fair value through other comprehensive income ("FVTOCI")

	December 31, 2022	December 31, 2021
<u>Non-current</u> Equity instrument investment	<u>\$ 18,650</u>	<u>\$ 1,160</u>
Investments in equity instruments		
	December 31, 2022	December 31, 2021
Non-current		
Domestic investment		
Listed and emerging market shares	\$ 15,090	\$ -
Unlisted shares	3,560	1,160
	<u>\$ 18,650</u>	<u>\$ 1,160</u>

The Company invests in equity instruments for medium- and long-term strategic purposes, and expects to make profits through long-term investments. Accordingly, the management chose to designate these investments in equity instruments as at FVTOCI as they believe that recognizing short-term fluctuations in these investments' fair value in profit or loss would not be consistent with the Company's strategy of holding these investments for long-term purposes.

In 2021, in order to realize some long-term investments profits and adjust investments positions to diversify risks, the Company sold some investments at a fair value of \$76,519 thousand, and related other equity - unrealized gains from financial assets measured at FVTOCI of \$10,556 thousand were transferred to retained earnings.

8. Financial assets at amortized cost		
	December 31, 2022	December 31, 2021
Current		
Domestic investment		
Time deposits with original maturities of		
more over 3 months	<u>\$117,619</u>	<u>\$289,970</u>

a. As of December 31, 2022 and 2021, the interest rate ranges for time deposits with original maturities of more than 3 months are 2.45% to 3.5% and 0.03% to 0.35% per annum, respectively.

b.Refer to Note 28 for information relating to investments in financial assets at amortized cost pledged as sevurity.

9. Notes and accounts receivable, net

	December 31, 2022	December 31, 2021		
Notes receivable				
At amortized cost				
Carrying amount	\$ -	\$ 17		
Less: Allowance for losses -non				
related parties				
	<u>\$ -</u>	<u>\$ 17</u>		
Accounts receivable				
At amortized cost				
Carrying amount	\$416,581	\$585,228		
Less: Allowance for losses -non				
related parties	(<u>3,009</u>)	(<u>6,338</u>)		
	<u>\$413,572</u>	<u>\$578,890</u>		

The credit period of the Company to customers is different according to the evaluation of each transaction. In principle, the credit period is 90 days after the invoice is issued.

The Company measures the loss allowance of notes and accounts receivable at an amount equal to lifetime ECLs. The expected credit losses on receivables are estimated using a provision matrix by reference to the past default experience with the respective debtors and an analysis of the debtors' current financial positions, GDP growth rate, unemployment rate and industrial indicators. As the Company's historical credit loss experience does not show significantly different loss patterns for different customer segments, the expected credit loss rate based on the account opening days of receivables is not further distinguished according to different segments of the Company's customer base.

The Company can reasonably expect to recover accounts receivable from related parties, and continues to pursue recovery activities, so no allowance for impairment loss is provided.

If there is any evidence shows that the counter-party is in serious financial difficulty and the Company cannot reasonably expect to recover the amount, the Company directly writes off the related accounts receivable. The Company continues to engage in enforcement activity to attempt to recover the receivables due. Where recoveries are made, they are recognized in profit or loss.

The loss allowance of notes and accounts receivable measured using the provision matrix are as follows:

December 31, 2022

	Overdue			Overdue								
			less	s than 90	C	verdue	O	verdue	mor	re than 365		
	Not	past due		days	91 to	o 180 days	181 t	o 365 days		days		Total
Expected credit loss rate	09	%~0.5%	0	%~4%	0	%~6%	0	%~8%	0	%~100%		
Carrying amount	\$	49,178	\$	45,787	\$	39,368	\$	68,099	\$	214,149	\$	416,581
Allowance for losses												
(lifetime ECLs)	(245)	(1,028)	(1,283)	(453)			(3,009)
Amortized cost	\$	48,933	\$	44,759	\$	38,085	\$	67,646	\$	214,149	\$	413,572

December 31, 2021

	Overdue			Overdue			
		less than 90	Overdue	Overdue	more than 365		
	Not past due	days	91 to 180 days	181 to 365 days	days	Total	
Expected credit loss rate	0%~0.4%	0%~3%	0%~5%	0%~10%	0%~20%		
Carrying amount Allowance for	\$ 250,024	\$ 48,284	\$ 108,651	\$ 94,277	\$ 84,009	\$ 585,245	
losses(lifetime ECLs) Amortized cost	(<u>855</u>) <u>\$249,169</u>	$(\frac{877}{\$ 47,407})$	$(\underline{1,172}) \\ \underline{\$ 107,479} $	$(\frac{931}{\$ 93,346})$	$(\frac{2,503}{\$ 81,506})$	(<u>6,338</u>) <u>\$578,907</u>	

The movements of the loss allowance of accounts receivable are as follows:

	For the year ended December 31			
	2022	2021		
Balance at January 1	\$ 6,338	\$ 13,578		
Less: Reversal impairment loss	(3,329)	(<u>7,240</u>)		
Balance at December 31	<u>\$ 3,009</u>	<u>\$ 6,338</u>		

For the year ended December 31, 2022, the total carrying amount of accounts receivable and loss allowance decreased \$168,647 thousand and \$3,329 thousand, respectively; For the year ended December 31, 2021, the total carrying amount of accounts receivable increased \$115,111 thousand and the loss allowance decreased \$7,240 thousand, due to the combined effect of changes and total carrying amount increased in notes receivable and accounts receivable of different aging risk groups. Among them, the loss allowance for the year ended December 31, 2022 decreased \$3,329 thousand, and it was evaluated with reference of possibilities of the overdue accounts receivable recovered in subsequent period; the loss allowance for the year ended December 31, 2021 decreased \$7,240 thousand, and it was evaluated with reference of the overdue accounts receivable recovered in subsequent period; the loss allowance for the year ended December 31, 2021 decreased \$7,240 thousand, and it was evaluated with reference of the overdue accounts receivable recovered in subsequent period; the loss allowance for the year ended December 31, 2021 decreased \$7,240 thousand, and it was evaluated with reference of the overdue accounts receivable recovered in subsequent period; the loss allowance for the year ended December 31, 2021 decreased \$7,240 thousand, and it was evaluated with reference of the overdue accounts receivable recovered in subsequent period;

10. Other receivables, net

<u>other receivables, net</u>	December 31, 2022	December 31, 2021
	December 51, 2022	December 51, 2021
Other receivables		
Measured at amortized cost		
Carrying amount	\$155,784	\$ 5,713
Less: Loss allowance	(4,574)	()
	\$151,210	\$ 5,713

The movements of loss allowance of other rec	For the year end	ed December 31
	2022	2021
Balance at January 1	\$ -	\$ -
Less: Provision impairment loss	(4,574)	(
Balance at December 31	\$ 4,574	<u>\$ </u>
11. <u>Inventories</u>		
	December 31, 2022	December 31, 2021
Merchandise	<u>\$126,626</u>	<u>\$110,414</u>
Cost of sales is as follows:		
Cost of sales is as follows.	For the year end	ed December 31
	2022	2021
Cost of good sold	\$485,233	\$962,715
Provision for inventory market price		
decline and slow-moving		
inventories	29,541	7,225
	<u>\$514,774</u>	<u>\$969,940</u>
12. Investments accounted for using equity method	bd	
12. Investments accounted for using equity metho		
Investments in subsidiaries		
	December 31, 2022	December 31, 2021
HIBON INVESTMENT CORPORATION	\$ 869,116	\$ 670,801
Spirox Cayman Corporation	665,015	520,823
VESP Technology Corporation	<u> </u>	113,837
	<u>\$1,534,131</u>	<u>\$1,305,461</u>
	Proportion of ov	unarchin interact
	and voti	-
Subsidiary	December 31, 2022	December 31, 2021
HIBON INVESTMENT CORPORATION	100%	100%
Spirox Cayman Corporation	60.00%	62.94%
VESP Technology Corporation	-	100%

The movements of loss allowance of other receivables were as follows:

Spirox Cayman Corporation conducted a non-proportional cash capital reduction on March 15, 2021, resulting in an increase in the Company's shareholding ratio to 62.94%. In addition, a non-proportional cash capital reduction was carried out on March 1, 2022, which reduced the Company's shareholding ratio to 60%. Since the Company and its subsidiary, HIBON INVESTMENT CORPORATION, merged to hold 100% of the shares of Spirox Cayman Corporation, the Company managed according to organizational restructuring.

The Company sold 100% shareholding of VESP Technology Corporation at approximate USD7,738 thousand (NT\$219,600 thousand) to Global Future Investment Limited, and the amendment registration was completed on March 31, 2022. As the Company holds 100% shareholding of Global Future Investment Limited, it recognized capital surplus of 123,848 thousand according to reorganization handling.

The share of profit or loss of subsidiaries accounted for using the equity method and the share of other comprehensive income of the investments in 2022 and 2021 were recognized based on the financial statements of each subsidiary audited by accountants for the same period.

13. Property, plant and equipment

	December 31, 2022	December 31, 2021
Company-owned	\$537,747	\$549,610
Operating lease	28,400	29,258
	\$566,147	<u>\$578,868</u>

a. Company-owned

i. Company-owned								
	Land	Buildings	Machinery and equipment	Office equipment	Leasehold improvements	Other equipment	Equipment awaiting examination	Total
<u>Cost</u> Balance at January 1, 2022 Additions Disposals Balance at December 31, 2022	\$ 378,156 <u>-</u> <u>\$ 378,156</u>	\$ 186,912 538 (<u>3,210</u>) <u>\$ 184,240</u>	\$ 59,293 1,607 (<u>1,286</u>) <u>\$ 59,614</u>	$ \begin{array}{c} \$ & 6,643 \\ 876 \\ (\underline{1,948}) \\ \underline{\$ & 5,571} \end{array} $	\$ 575 - <u>\$ 575</u>	\$ 1,038 887 <u>-</u> <u>\$ 1,925</u>	\$ 4,902 1,716 <u>-</u> <u>\$ 6,618</u>	$\begin{array}{r} & 637,519 \\ & 5,624 \\ (\underline{ 6,444}) \\ \underline{\$ \ 636,699} \end{array}$
Accumulated depreciation Balance at January 1, 2022 Depreciation Disposals Balance at December 31, 2022 Carrying amount at January 1, 2022 Carrying amount at December 31,	\$ 			$\begin{array}{c} \$ & 3,329 \\ 1,471 \\ (\underline{ 1.841}) \\ \underline{\$ & 2,959} \\ \underline{\$ & 3,314} \\ \end{array}$		\$ 302 409 <u>-</u> <u>\$ 711</u> <u>\$ 736</u>	\$ - <u>-</u> <u>\$</u> - <u>\$</u> - <u>\$</u> 4,902	$ \begin{array}{r} \$ 87,909 \\ 17,289 \\ (\underline{6,246}) \\ \$ 98,952 \\ \underline{\$ 549,610} \\ \end{array} $
2022 <u>Cost</u> Balance at January 1, 2021 Additions Disposals Reclassification Balance at December 31, 2021	<u>\$ 378,156</u> \$ 378,156 - - - <u>\$ 378,156</u>	<u>\$ 114,064</u> \$ 186,716 196 - <u>\$ 186,912</u>	$\frac{\$ 34,738}{\$ 75,847}$ $\$ 75,847$ $3,418$ $(23,458)$ $\underline{3,486}$ $\underline{\$ 59,293}$	$ \frac{\$ 2,612}{\$ 5,167} $ $ \$ 5,167 $ $ 1,801 $ $ (264) $ $ (61) $ $ \frac{\$ 6,643}{\$ 6,643} $	<u>\$ 345</u> \$ 575 <u>-</u> <u>-</u> <u>\$ 575</u>	<u>\$ 1,214</u> \$ 308 730 - <u>\$ 1,038</u>		\$ <u>537,747</u> \$ <u>647,751</u> <u>19,546</u> (<u>23,722</u>) (<u>6,056</u>) <u>\$ <u>637,519</u></u>
Accumulated depreciation Balance at January 1, 2021 Depreciation Disposals Reclassification Balance at December 31, 2021	\$ - - <u>-</u> <u>-</u>	\$ 62,214 5,804 <u>-</u> <u>\$ 68,018</u>	\$ 7,920 11,092 (2,867) <u>\$ 16,145</u>	$ \begin{array}{c} \$ & 1,524 \\ 2,073 \\ (& 264) \\ (& \underline{4}) \\ \underline{\$ & 3,329} \end{array} $	\$ - 115 - <u>\$ 115</u>	\$ 77 225 <u>-</u> <u>\$ 302</u>	\$ - - - <u>\$ -</u>	$ \begin{array}{c} \$ & 71,735 \\ 19,309 \\ (& 3,131) \\ (& \underline{4}) \\ \underline{\$ & 87,909} \end{array} $
Carrying amount at January 1, 2021 Carrying amount at December 31, 2021	<u>\$ 378,156</u> <u>\$ 378,156</u>	<u>\$ 124,502</u> <u>\$ 118,894</u>	<u>\$ 67,927</u> <u>\$ 43,148</u>	<u>\$ 3,643</u> <u>\$ 3,314</u>	<u>\$575</u> <u>\$460</u>	<u>\$ 231</u> <u>\$ 736</u>	<u>\$ 982</u> <u>\$ 4,902</u>	<u>\$ 576,016</u> <u>\$ 549,610</u>

As of December 31, 2022 and 2021, the Company did not have any impairment on property, plant and equipment.

Depreciation expenses were accrued on a straight-line basis over the following estimated useful lives:

Buildings	3 to 51 years
Machinery and equipment	3 to 6 years
Office equipment	1 to 11 years
Leasehold improvements	5 years
Other equipment	3 years

Please refer to Note 28 for the amount of property, plant and equipment used by the Company pledged as security for loans.

b.Operating lease

	Buildings
<u>Cost</u> Balance at January 1, 2022 Balance at December 31, 2022	<u>\$ 43,781</u> <u>\$ 43,781</u>
Accumulated depreciation Balance at January 1, 2022 Depreciation Balance at December 31, 2022	\$ 14,523 <u>858</u> <u>\$ 15,381</u>
Carrying amount at January 1, 2022 Carrying amount at December 31, 2022	<u>\$ 29,258</u> <u>\$ 28,400</u>
<u>Cost</u> Balance at January 1, 2021 Balance at December 31, 2021	<u>\$ 43,781</u> <u>\$ 43,781</u>
Accumulated depreciation Balance at January 1, 2021 Depreciation Balance at December 31, 2021	\$ 13,664 <u>859</u> <u>\$ 14,523</u>
Carrying amount at January 1, 2021 Carrying amount at December 31, 2021	<u>\$ 30,117</u> <u>\$ 29,258</u>

The Company rents out buildings and structures under operating lease with the lease period of 2020 to 2024, and has no right to renew the contract. At the end of the lease period, the lessee does not have right of preferential refusal of the asset.

The total amount of lease payments to be received in the future for renting out the buildings used by the Company under operating lease was as follows:

	December 31, 2022	December 31, 2021
First year	\$ 13,455	\$ 9,517
$1 \sim 5$ years	5,332	6,120
	<u>\$ 18,787</u>	<u>\$ 15,637</u>

Depreciation were accrued on a straight-line basis over the following estimated useful lives:

Buildings

51 years

Please refer to Note 28 for the operating lease amount of property, plant and equipment pledged as security for loans.

14. Lease agreement

a. Right-of-use assets

Dight of use assets comming amount	December 31, 2022	December 31, 2021
Right-of-use assets carrying amount Buildings	<u>\$</u>	<u>\$ 35</u>
	For the year ende	d December 31
	2022	2021
Additions to right-of-use assets Depreciation charge for right-of-use assets	<u>\$</u>	<u>\$</u>
Buildings	<u>\$ 35</u>	<u>\$ 247</u>
b.Lease liabilities		
	December 31, 2022	December 31, 2021
Lease liabilities carrying amount		
Current	<u>\$</u>	<u>\$ 36</u>
Non-current	<u>\$</u>	<u>\$</u>
Ranges of discount rates for lease liabilities a	are as follows:	
	December 31, 2022	December 31, 2021
Buildings	-	1.9%
c. Other lease information		
	For the year ende	d December 31
	2022	2021
Expenses relating to short-term lease	<u>\$ 415</u>	<u>\$ 734</u>
Total cash outflow for leases	<u>\$ 451</u>	<u>\$ 986</u>
The Company's leases of parking space q elected to apply the recognition exemption and lease liabilities for these leases.		
ст, <u>ч</u> і і		

15. Intangible assets

. <u>Intangible assets</u>	
	Computer software
Cost	
Balance at January 1, 2022	\$ 6,487
Acquired separately	5,681
Disposals	(<u>687</u>)
Balance at December 31, 2022	<u>\$ 11,481</u>
Accumulated amortization and impairment	
Balance at January 1, 2022	\$ 1,994
Amortization	3,392
(To be continued)	

	Computer software
(Continued)	
Disposals	(<u>687</u>)
Balance at December 31, 2022	<u>\$ 4,699</u>
Carrying amount at January 1, 2022	<u>\$ 4,493</u>
Carrying amount at December 31, 2022	<u>\$ 6,782</u>
Cost	
Balance at January 1, 2021	\$ 1,452
Acquired separately	5,484
Disposals	(<u>449</u>)
Balance at December 31, 2021	<u>\$ 6,487</u>
Accumulated amortization and	
<u>impairment</u>	
Balance at January 1, 2021	\$ 958
Amortization	1,485
Disposals	$(\underline{449})$
Balance at December 31, 2021	<u>\$_1,994</u>
Carrying amount at January 1, 2021	<u>\$ 494</u>
Carrying amount at December 31, 2021	<u>\$ 4,493</u>

Amortizationswere accrued on a straight-line basis over the following estimated useful lives: Computer software 2 years

The intangible assets are not pledged as security for loans.

16. Borrowings

a. Short-term borrowing		
-	December 31, 2022	December 31, 2021
Unsecured borrowings		
Bank loans	<u>\$</u>	<u>\$206,414</u>

The interest rate of bank revolving loans was 1.18%~1.375% as of December 31, 2021.

b.Long-term borrowings

Creditors	Dec	cember 31, 2022	Dec	cember 31, 2021	Interest rate (%)	Repayment period and method
Secured borrowings(Note28) Bank loans						
First Bank Hsinchu Branch	\$	120,000	\$	120,000	2.225	Repayment grace period is 24 months. From January 10, 2023, principal and interest are amortized in 24 installments according to annuity method.
First Bank Hsinchu Branch		50,000		50,000	2.225	Repayment grace period is 24 months. From January 28, 2023, principal and interest are amortized in 24 installments according to annuity method.
First Bank Hsinchu Branch		47,000		47,000	2.125	Repayment grace period is 24 months. From May 13, 2023, principal and interest are amortized in 24 installments according to annuity method.

(To be continued)

Creditors	December 31, 2022	December 31, 2021	Interest rate (%)	Repayment period and method
(Continued)				
First Bank Hsinchu Branch	70,000	70,000	2.125	Repayment grace period is 24 months. From October 2, 2023, principal and interest are amortized in 24 installments according to annuity method.
First Bank Hsinchu Branch	22,000	22,000	2.125	Repayment grace period is 24 months. From January 7, 2024, principal and interest are amortized in 24 installments according to annuity method.
Less: Current portion	309,000 (<u>108,070</u>) <u>\$200,930</u>	309,000 () <u>\$ 309,000</u>		

Land and buildings as collateral provided for loans borrowed from banks (refer to Note 28) with maturity dates were December 10, 2024, December 28, 2024, April 13, 2025, September 2, 2025 and December 7, 2025.

17. Post-employment benefit plans

a. Defined contribution plans

The Company adopted a pension plan under the Labor Pension Act (LPA), which is a government managed defined contribution plan. Under the LPA, an entity makes monthly contributions to employees' individual pension accounts at 6% of monthly salaries and wages.

b. Defined benefit plans

The defined benefit plan adopted by the Company in accordance with the Labor Standards Law is operated by the government. Pension benefits are calculated on the basis of the length of service and average monthly salaries of the 6 months before retirement. The Company contributes amounts equal to 2% of total monthly salaries and wages to a pension fund administered by the pension fund monitoring committee. Pension contributions are deposited in the Bank of Taiwan in the committee's name. Before the end of each year, the Company assesses the balance in the pension fund. If the amount of the balance in the pension fund is inadequate to pay retirement benefits for employees who conform to retirement requirements in the next year, the Company is required to fund the difference in one appropriation that should be made before the end of March of the next year. The pension fund is managed by the Bureau of Labor Funds, Ministry of Labor (the "Bureau"); the Company has no right to influence the investment policy and strategy.

The amounts included in the parent company only balance sheets in respect of the Company's defined benefit plans were as follows:

	December 31, 2022	December 31, 2021
Present value of defined benefit obligation	\$ 23,306	\$ 39,754
Fair value of plan assets	(<u>19,002</u>)	(<u>30,186</u>)
Net defined benefit liabilities	<u>\$ 4,304</u>	<u>\$ 9,568</u>

Movements in net defined benefit liabilities (assets) were as follows:

	defir ot	ent value of ned benefit bligation	pla	r value of an assets	benefi (;	t defined it liabilities assets)
January 1, 2021	\$	50,138	(\$	29,703)	\$	20,435
Service cost						
Service cost in current period		-		-		-
Interest expenses (income)		170	(101)		69
Settlement benefit	(4,422)		_	(4,422)
Recognized in profit or loss	(4,252)	(101)	(4,353)
Benefit actually paid	(813)		813		_
Remeasurements						
Actuarial loss (benefit)						
-Changes in demographic						
hypothesis		286		-		286
-Changes in financial						
assumptions	(1,308)		-	(1,308)
-Experience adjustments	(4,297)	(453)	(4,750)
Recognized in other	` <u> </u>		` <u> </u>	,	` <u> </u>	
comprehensive loss (income)	(5,319)	(453)	(5,772)
Contributions from the employer			(742)	(742)
Balance at December 31, 2021	\$	39,754	(\$	30,186)	\$	9,568
Service cost						
Service cost in current period		-		-		-
Interest expenses (income)		234	(178)		56
Recognized in profit or loss		234	(<u> </u>		56
Benefit actually paid	(14,185)		14,185		_
Remeasurements						
Actuarial loss (benefit)						
-Changes in demographic						
hypothesis		815		-		815
-Changes in financial						
assumptions	(3,093)		-	(3,093)
-Experience adjustments	Ì	219)	(2,296)	(2,515)
Recognized in other	< <u> </u>		\ <u> </u>		\	/
comprehensive loss (income)	(2,497)	(2,296)	(4,793)
Contributions from the employer	`	,	(527)	(527)
Balance at December 31, 2021	\$	23,306	(<u>\$</u>	19,002)	\$	4,304

Through the defined benefit plans under the Labor Standards Law, the Company is exposed to the following risks:

1) Investment risk: The plan assets are invested in domestic and foreign equity and debt securities, bank deposits, etc. The investment is conducted at the discretion of the Bureau or under the mandated management. However, in accordance with relevant regulations, the return generated by plan assets should not be below the interest rate for a 2-year time deposit with local banks.

- 2) Interest rate risk: The decrease in interest rates on government bonds will increase the current value of the defined benefit obligation, but the return on investment in plan assets will also increase, which will have a partially offsetting effect on the net defined benefit obligation.
- 3) Salary risk: The present value of the defined benefit obligation is calculated by reference to the future salaries of plan participants. As such, an increase in the salary of the plan participants will increase the present value of the defined benefit obligation.

The actuarial valuations of the present value of the defined benefit obligation were carried out by qualified actuaries. The significant assumptions used for the purposes of the actuarial valuations were as follows:

	December 31, 2022	December 31, 2021
Discount rate	1.61%	0.59%
Expected rate of salary increase	3.00%	3.00%

If possible reasonable change in each of the significant actuarial assumptions will occur and all other assumptions will remain constant, the present value of the defined benefit obligation would increase (decrease) as follows:

	December 31, 2022	December 31, 2021
Discount rate		
0.5% increase	(<u>\$ 1,398</u>)	(<u>\$ 2,482</u>)
0.5% decrease	<u>\$ 1,508</u>	<u>\$ 2,688</u>
Expected rate of salary increase		
0.5% increase	<u>\$ 3,058</u>	<u>\$ 5,402</u>
0.5% decrease	(<u>\$ 2,677</u>)	(<u>\$ 4,715</u>)

The sensitivity analysis presented above may not be representative of the actual change in the present value of the defined benefit obligation as it is unlikely that the change in assumptions would occur in isolation of one another as some of the assumptions may be correlated.

	December 31, 2022	December 31, 2021
Expected contributions to the plan for the next year Average duration of the defined benefit	<u>\$ 20,460</u>	<u>\$ 32,290</u>
obligation	12 years	13 years
18. <u>Equity</u>		
a. Share capital		
Ordinary share		
	December 31, 2022	December 31, 2021
Authorized shares (in thousands)	300,000	300,000
Authorized capital	<u>\$ 3,000,000</u>	<u>\$3,000,000</u>
Issued and fully paid shares (in thousands)	<u> 118,742</u>	118,742
Issued capital	<u>\$1,187,419</u>	<u>\$1,187,419</u>

As of December 31, 2022 and 2021, the number of shares authorized were 300,000 thousand shares with a par value of \$10 per share, carry one vote per share and the right to receive dividends. Among the shares authorized, there were 30,000 thousand shares reserved for the issuance of employee share option certificates.

The Board of Directors resolved on March 25, 2021 to make capital increase by issuing new shares for cash of 12,000 thousand ordinary shares with a par value of \$10 per share to repay the loans and improve the Company's financial structure. The above cash capital increase proposal was canceled by the Board of Directors on May 11, 2022 resolution.

The Company was approved by the resolution of the extraordinary shareholders' meeting on November 2, 2021 for private placement of ordinary shares. The private placement price shall not be lower than 1, 3 or 5 business days before the pricing date, and a certain percentage of the closing price of ordinary shares shall be calculated. The number of shares shall not exceed 20,000 thousand shares. On November 25, 2021, the Board of Directors resolved to issue 16,300 thousand shares at \$24 per share. The total amount of private placement was \$391,200 thousand. The base date of capital increase was November 30, 2021, and the amendment registration was completed on December 17, 2021. The difference of \$228,200 thousand between the par value and the issuance price was listed as additional paid-in capital arising from the shares issued.

Within 3 years from the delivery date, the aforesaid private placement securities shall not be resold to other parties except for the parties specified in the Securities and Exchange Act.

Besides the above-mentioned private placement of ordinary shares which are subject to restrictions on circulation and transfer in accordance with the Securities and Exchange Act, and can only be listed and traded after 3 years from the delivery date and retroactive handling for publicly issuance, the rights and obligations of private placement are the same as those of public companies which issue ordinary shares.

b.Capital surplus

	December 31, 2022	December 31, 2021
May be used to offset a deficit, distributed		
as cash dividends, or transferred to		
share capital (Note)		
Additional paid-in capital	\$216,811	\$239,224
From merger	78,174	78,174
The difference between the		
consideration received or paid and		
the carrying amount of the		
subsidiaries' net assets during actual		
disposal or acquisition	40,907	40,907
Treasury share transactions	-	1,908
May be used to offset a deficit only		
Changes in ownership interests in		
subsidiaries	168,773	-
Employee share option	95,908	95,908
May not be used for any purpose		
Employee share option	17,640	10,707
	<u>\$618,213</u>	<u>\$466,828</u>

- Note: Such capital surplus may be used to offset a deficit; in addition, when the Company has no deficit, such capital surplus may be distributed as cash dividends or transferred to share capital (limited to a certain percentage of the Company's capital surplus and to once a year).
- c. Retained earnings and dividend policy

Under the Company's dividend policy as set forth in the Articles, where the Company made a profit in a fiscal year, the profit shall be first utilized for paying taxes, offsetting losses of previous years, setting aside as a legal reserve of 10% of the remaining profit, setting aside or reversing a special reserve in accordance with the laws and regulations, and then any remaining profit together with any undistributed retained earnings shall be used by the Company's board of directors as the basis for proposing a distribution plan, which should be resolved in the shareholders' meeting for the distribution of dividends and bonuses to shareholders. For the policies on the distribution of employees' compensation and remuneration of directors in Note 20(9).

Dividends to shareholders can be distributed in cash or shares, of which the cash portion of dividends shall not less than 10% of the distribution. The dividend policy is proposed by the Board of Directors every year according to law, and submitted to the shareholders' meeting for resolution, subject to factors such as Company's current and future investment environment, capital demand, domestic and foreign competition conditions and capital demand budgets, as well as shareholders' interests, balancing dividends and the Company's long-term financial planning.

An appropriation of earnings to a legal reserve shall be made until the legal reserve equals the Company's paid-in capital. The legal reserve may be used to offset deficits. If the Company has no deficit and the legal reserve has exceeded 25% of the Company's paid-in capital, the excess may be transferred to capital or distributed in cash.

The amendments of the Company's Articles were resolved by the Board of Directors on May 13, 2021 and approved by the Shareholders' Meeting on August 13, 2021, which clearly stipulated that special reserve shall be allocated from the cumulative net amount of other deductions from equity in the preceding period and the cumulative net amount of increase in investment property fair value in the preceding period. If there remains any insufficiency, allocate it from the amount of the after-tax net profit for the period, that are included in the undistributed earnings of the period. Before the amendments, the Company allocated it from the unappropriated retained earnings in the preceding to the law.

The Company resolved to distribute earnings and capital surplus for the years 2021 and 2020 at the Shareholders' Meetings held on June 22, 2022 and August 13, 2021 (originally scheduled for June 24, 2021, postponed due to epidemic prevention measures), the distributions were as follows:

	For the year ended December 31	
	2021	2020
Legal reserve	<u>\$</u>	<u>\$ -</u>
Reversal of special reserve	(<u>\$135,176</u>)	(<u>\$ 7,445</u>)
Cash dividends distributed from earnings	<u>\$ </u>	<u>\$ -</u>
Cash distributed from capital surplus	<u>\$ 22,413</u>	<u>\$ 19,123</u>
Cash dividends per share (NT\$)	<u>\$0.19992</u>	<u>\$ 0.2</u>

Note: The total numbers of ordinary shares outstanding were affected due to the transfer of treasury shares to employees. The cash distribution from capital surplus in 2021 was adjusted from \$0.2 per share to \$0.19992.

The appropriations of earnings and capital surplus in cash for 2022 were proposed by the Board of Directors on March 23, 2023:

	For the year ended
	December 31, 2022
Legal reserve	<u>\$ 24,397</u>
Reversal of special reserve	(<u>\$ 15,364</u>)
Cash dividends distributed from earnings	<u>\$ 68,586</u>
Cash distributed from capital surplus	<u>\$ 45,724</u>
Cash dividends per share (NT\$)	<u>\$ 1</u>

The appropriations of earnings and capital surplus in cash for 2022 are subject to the resolution of the shareholders' meeting to be held on June 21, 2023.

d.Special reserve

	For the year ended December 31	
	2022	2021
Balance at January 1	\$370,564	\$378,009
Reversal of special reserve		
Reversal of in respect of debits to		
other equity items	(<u>135,176</u>)	(<u>7,445</u>)
Balance at December 31	<u>\$235,388</u>	<u>\$370,564</u>

As of December 31, 2022 and 2021, the special reserves both were \$10,948 thousand for the first time using IFRSs.

The reversal amount of special reserve 2022 refers to the part of the special reserve accrued for the difference between the market price of the parent Company's shares held by the subsidiaries and the carrying amount based on the shareholding ratio, and the net amount which the rise of market price in the current period and the reduction in the unrealized loss of financial assets deduct the increase amount of exchange losses from exchange differences on translation of foreign financial statements.

e. Other equity

1) Exchange differences on translating the financial statements of foreign operations

	For the year ended December 31		
	2022	2021	
Balance at January 1	(\$ 68,705)	(\$ 56,189)	
Exchange differences on translating the			
financial statements of foreign operations	22,288	(9,635)	
Share of the other comprehensive income			
(loss) of subsidiaries accounted for using			
the equity method	14,561	(6,009)	
Income tax related to items that may be			
reclassified	(5,873)	3,128	
Changes in ownership interests in			
subsidiaries	(<u>7,484</u>)		
Balance at December 31	(<u>\$ 45,213</u>)	(<u>\$ 68,705</u>)	

2) Unrealized gains or losses of financial assets measured at FVTOCI

	For the year ended December 31	
	2022	2021
Balance at January 1	(\$ 160,354)	(\$ 308,915)
Recognized for the year		
Unrealized gains from equity		
instruments	2,533	9,484
Share of the other comprehensive (loss)		
income of subsidiaries accounted for		
using the equity method	(8,832)	16,202
Cumulative unrealized gain of equity		
instruments transferred to retained		
earnings due to disposal	-	(10,556)
Cumulative unrealized gain of equity		
instruments transferred to retained		
earnings due to disposal which accounted		
for using equity method		133,431
Balance at December 31	(<u>\$166,653</u>)	(<u>\$160,354</u>)

3) Others

	For the year ended December 31	
	2022	2021
Balance at January 1	(\$ 9,514)	(\$ 9,514)
Changes in ownership interests in		
subsidiaries	9,514	
Balance at December 31	<u>\$</u>	(<u>\$ 9,514</u>)

f. Treasury shares

1) Reasons and quantities of shares reacquired:

		December	31, 2022
		Shares (in	
Reacquired from	Purpose of reacquired	thousands)	Amount
The Company	For transferring shares to employees	4,917	\$ 131,593
HIBON INVESTMENT	Subsidiary held shares of the		
CORPORATION	Company	355	16,944
		5,272	<u>\$ 148,537</u>
		December	31, 2021
		December Shares (in	31, 2021
Reacquired from	Purpose of reacquired		Amount
Reacquired from The Company	Purpose of reacquired For transferring shares to employees	Shares (in	
· · · · · · · · · · · · · · · · · · ·		Shares (in thousands)	Amount
The Company	For transferring shares to employees	Shares (in thousands)	Amount

- 2) According to the Securities and Exchange Act, the number of shares bought back may not exceed 10% of the total number of issued and outstanding shares of the Company. The total amount of the shares bought back may not exceed the amount of retained earnings plus premium on capital shares plus realized capital surplus.
- 3) The treasury shares held by the Company shall not be pledges in accordance with the Securities and Exchange Act, nor shall they be entitled to dividend distributions and voting rights. Shares of the Company held by the subsidiaries are treated as treasury shares, except that they cannot participate in the Company's cash capital increase and have no voting rights; they enjoy the same rights as ordinary shareholders.
- 4) According to the Securities and Exchange Act, the shares bought back by the Company for transferring shares to employees shall be transferred within 3 years from the date of buyback. The shares not transferred within the said time limit shall be deemed as not issued by the Company, and amendment registration for the shares cancelling shall be processed. Where the buyback was required to maintain the Company's credit and shareholders' rights and interests, the shares so purchased shall be cancelled and the amendment registration shall be affected within 6 months from the date of buyback. The Board of Directors resolved on May 12, 2020 to amend the time limit set out in Article 3 of the "procedures of transferring shares to employees for the first time buyback in 2018" from 3 years to 5 years in accordance with Article 28-2 of the Securities and Exchange Act amended on June 21, 2019.
- 5) The 8,000 thousand treasury shares of the Company's sixth buyback were transferred in installments as follows:

For the first transfer to employees, the total of 1,035 thousand shares were transferred with an amount of \$27,697 thousand, and the subscription base date was set as July 28, 2020. (The treasury shares transferred as employees share option was completed on July 28, 2020.)

For the second transfer to employees, the total of 140 thousand shares were transferred with an amount of \$3,746 thousand, and the subscription base date was set as February 1, 2021.

For the third transfer to employees, the total of 45 thousand shares were transferred with an amount of \$1,204 thousand, and the subscription base date was set as March 26, 2021. For the fourth transfer to employees, the total of 55 thousand shares were transferred with an amount of \$1,472 thousand, and the subscription base date was set as August 13, 2021. For the fifth transfer to employees, the total of 46 thousand shares were transferred with an amount of \$1,231 thousand, and the subscription base date was set as January 21, 2022.

For the sixth transfer to employees, the total of 47 thousand shares were transferred with an amount of \$1,258 thousand, and the subscription base date was set as March 24, 2022.

For the seventh transfer to employees, the total of 695 thousand shares were transferred with an amount of \$18,598 thousand, and the subscription base date was set as August 11, 2022.

For the eighth transfer to employees, the total of 1,020 thousand shares were transferred with an amount of \$27,295 thousand, and the subscription base date was set as November 9, 2022.

6) The subsidiary, HIBON INVESTMENT CORPORATION held 355 thousand shares of the Company's share on December 31, 2022 and 2021, and the average book value per shares both were \$47.73. The shares were registered as treasury shares, and the fair value of each share was \$24.75 and \$29.90, respectively.

19. Operating revenue

	For the year ended December 31	
	2022	2021
Revenue from contracts with customers		
Sales revenue	\$ 594,052	\$ 1,155,564
Service revenue	5,083	7,619
Repair and maintenance revenue	19,159	26,996
	<u>\$ 618,294</u>	<u>\$ 1,190,179</u>

The revenue of the Company comes from sales revenue transferred at a certain point in time and service and repair and maintenance revenue gradually transferred over time.

a. Contract balances

	December 31, 2022	December 31, 2021
Contract liability-current	<u>\$ 42,578</u>	<u>\$ 41,401</u>

Changes in contract liabilities are primarily attributable to differences in the timing of satisfaction of performance obligations and the timing of payment by customers.

b.Disaggregation of revenue

	For the year ended Dec	
By region	2022	2021
Taiwan	\$ 201,314	\$ 186,832
China	404,321	996,395
Others	12,658	6,952
	<u>\$ 618,294</u>	<u>\$1,190,179</u>

For the year anded December 21

20. Net profit for the continuing operations

a. Other operating income and expenses, net

a. Other operating income and expenses, net	For the year ended December 31	
	2022	2021
Gains on disposal of property, plant and equipment Losses on lease modification	$\begin{array}{c} \$ 5\\ \hline \hline \$ 5\\ \hline \hline \$ 5\\ \hline \end{array}$	$ \begin{array}{r} $
b.Interest income		
	For the year end	led December 31
	2022	2021
Bank deposits Financing provided to related parties	\$ 2,808 <u>4,595</u> <u>\$ 7,403</u>	\$ 357 <u>4,579</u> <u>\$ 4,936</u>
c. Other income		
	For the year end	ed December 31
	2022	2021
Income and expenses of leased assets		
Rent income	\$ 11,661	\$ 10,116
Government grants	-	5,760
Other income	<u>8,992</u>	<u>17,654</u>
	<u>\$ 20,653</u>	<u>\$ 33,530</u>
d. Other gains or losses		
d. Other guills of 103563	For the year end	led December 31
	2022	2021
Net foreign exchange gain (loss)	<u>\$ 59,562</u>	(\$ 13,367)
		(/
e. Financial costs		
		led December 31
T, ,	2022	2021
Interest expenses	ф с 17 0	¢ 1 2 400
Bank loans Lease liabilities	\$ 6,170	\$ 12,489
Others	- 16	4 18
oulors	\$ 6,186	<u>\$ 12,511</u>
	<u> </u>	<u> </u>
f. Depreciation and amortization		
-	For the year ended December 31	
	2022	2021
An analysis of depreciation by function		
Operating costs	\$ -	\$ -
Operating expenses	18,182	20,415
	<u>\$ 18,182</u>	<u>\$ 20,415</u>
An analysis of amortization by function	¢	¢
Operating costs	\$-	\$ - 1 495
Operating expenses	<u>3,392</u> <u>\$3,392</u>	$\frac{1,485}{\$$ 1,485
	<u>Ψ 3,374</u>	φ 1,40J

	For the year ended December 31	
	2022	2021
Research expenses	<u>\$_30,759</u>	<u>\$ 79,093</u>
h.Employee benefit expenses		
	For the year en	ded December 31
	2022	2021
Post-employment benefits		
Defined contribution plans	\$ 5,761	\$ 8,975
Defined benefit plans (Note 17)	56	(4,353)
Other employee benefits	160,217	239,993
	<u>\$166,034</u>	<u>\$244,615</u>
Summary by function		
Operating costs	\$ -	\$ -
Operating expenses	166,034	244,615
	<u>\$166,034</u>	<u>\$244,615</u>

g. Research and development expenditures recognized as expenses as incurred

i. Compensation of employees and remuneration of director

In accordance with the Company's Articles of Incorporation, the Company allocates no less than 2% and no higher than 5% for the distributions of compensation to employees and remuneration to directors, respectively, from the balance after deducting the cumulative losses depends on the condition of current year benefit. The recipients of cash or share distributions for employees' compensation include employees of affiliated companies who meet certain criteria. 2022 and 2021 employees' compensation and directors' remunerations were resolved by the Board of Directors on March 23, 2023 and March 23, 2022, respectively. The resolutions were as follows:

	For the year ended December 31		
	2022	2021	
Compensation of employees	\$ 11,982	\$ -	
Remuneration of directors	-	-	

If there is any change in the amount after the adoption of the annual parent company only financial statements, the change in accounting estimate will be adjusted and recorded in the following year.

The Company held board meetings on March 23, 2022 and March 25, 2021, respectively to decide not to allocate remunerations to employees and directors, and the annual financial report did not recognize the relevant amount.

	For the year ended December 31			
	2021		2020	
	Compensation of employees	Remuneration of directors	Compensation of employees	Remuneration of directors
Amount to be distributed resolved by the board of directors Amount recognized in annual financial statements	<u>\$</u> <u>\$</u>	<u>\$</u> <u>\$</u>	<u>\$</u> <u>\$</u>	<u>\$</u> <u>\$</u>

Information on compensation of employees and remuneration of directors resolved by the Company's board of directors in 2022 and 2021 is available at the Market Observation Post System website of the Taiwan Stock Exchange.

21. Income tax

a. Income tax recognized in profit or loss

Major components of tax expense recognized are as follows:

For the year ended December 31	
2022	2021
303	\$ 224
120	1,181
423	1,405
46,985	2,455
<u>47,408</u>	<u>\$ 3,860</u>
	2022 303 120 423

A reconciliation of accounting profit and income tax expense and the applicable tax rate is as follows:

	For the year ended December 31	
	2022	2021
Profit (loss) before tax for continuing operations Tax expense (income) calculated at statutory	<u>\$ 287,564</u>	(<u>\$ 353,614</u>)
rate	\$ 57,513	(\$ 70,722)
Nondeductible expenses in determining taxable		
income	(25,266)	32,880
Tax-exempt income	-	(1,152)
Unrecognized loss carryforwards and deductible		
temporary differences	14,738	41,449
Adjustments for prior years	120	1,181
Tax effects of payment of foreign tax credit	303	224
Income tax expense recognized in profit or loss	<u>\$ 47,408</u>	<u>\$ 3,860</u>

b.Income tax expense (income) recognized in other comprehensive income

	For the year ended December 31	
	2022	2021
Deferred tax		
In respect of the current year		
-Translation of foreign operations	(\$ 5,873)	\$ 3,128
-Remeasurements of defined benefit		
plans	(<u>959</u>)	$(\underline{1,154})$
Income tax recognized in other		
comprehensive income	(<u>\$ 6,832</u>)	<u>\$ 1,974</u>

c. Current tax assets and liabilities

	December 31, 2022	December 31, 2021
Current tax assets		
Tax refund receivable	<u>\$ 89</u>	<u>\$ 7,577</u>
Current tax liabilities		
Tax payable	<u>\$</u>	<u>\$ -</u>

d. Deferred tax assets and liabilities

The movements of deferred tax assets and liabilities were as follows:

For the year ended December 31, 2022

Deferred tax assets	·	ing balance		ognized in fit or loss	comp	gnized in other orehensive ncome	Endi	ng balance
Temporary differences	.		<i>.</i>		*		*	
Unrealized exchange loss	\$	3,892	(\$	3,892)	\$	-	\$	-
Unrealized gross profit		385	(242)		-		143
Exchange differences on								
translation of foreign operations		16,681			(<u>5,873</u>)		10,808
	<u>\$</u>	20,958	(<u>\$</u>	4,134)	(<u></u>	5,873)	<u>\$</u>	10,951
Deferred tax liabilities								
Temporary differences	-							
Gains on foreign investments								
accounted for using equity								
method	\$	88,921	\$	37,503	\$	-	\$	126,424
Defined retirement benefit plans		6,938		94		959		7,991
Unrealized exchange income		-		5,254		-		5,254
C	\$	95,859	\$	42,851	\$	959	\$	139,669

For the year ended December 31, 2021

Deferred tax assets		eginning palance		ognized in it or loss	comp	gnized in other rehensive acome	Endiı	ng balance
Temporary differences								
Unrealized exchange loss Unrealized gross profit Defined retirement benefit plans Exchange differences of foreign	\$	3,932 626 1,303	(\$ ((40) 241) 1,303)	\$	- -	\$	3,892 385
operating institutions	<u>\$</u>	<u>13,553</u> <u>19,414</u>	(<u>\$</u>	<u>-</u> <u>1,584</u>)	\$	3,128 3,128	<u>\$</u>	<u>16,681</u> 20,958
Deferred tax liabilities Temporary differences Gains on foreign investments accounted for using equity								
method	\$	88,921	\$	-	\$	-	\$	88,921
Defined retirement benefit plans	\$	4,913 93,834	\$	<u>871</u> 871	\$	<u>1,154</u> <u>1,154</u>	\$	6,938 95,859

e. The unrecognized deductible temporary differences of deferred tax assets and unused amount of loss carry forwards in the parent company only balance sheets

	December 31, 2022	December 31, 2021
Loss carryforwards		
Due in 2030	\$ 76,956	\$ 80,456
Due in 2031	83,447	83,447
Due in 2032	49,624	
Total	<u>\$210,027</u>	<u>\$163,903</u>
Deductible temporary differences	<u>\$ 42,005</u>	<u>\$ 32,780</u>

f. Income tax assessments

The income tax returns of the Company through 2020 have been assessed by the tax authorities.

22. Earnings per share

		Unit: NTD per share	
	For the year ended December 31		
	2022	2021	
Basic earnings (loss) per share	<u>\$ 2.14</u>	(<u>\$ 3.70</u>)	
Diluted earnings (loss) per share	<u>\$ 2.13</u>	(<u>\$ 3.70</u>)	

The earnings (loss) and weighted average number of ordinary shares outstanding that were used in the computation of earnings per share were as follows:

Net profit (loss) for the year

	For the year ended December 31			
_	2022 2021			
Net profit (loss) attributable to the Company's				
owners	\$240,156	(\$357,474)		
Effect of dilutive potential ordinary shares	<u> </u>			
Net profit (loss) used in the computation of				
diluted earnings per share	<u>\$240,156</u>	(<u>\$357,474</u>)		

The weighted average number of ordinary shares outstanding (in thousand shares)

	For the year ended December 31		
	2022	2021	
Weighted average number of ordinary shares used in the computation of basic earnings			
per share	112,086	96,721	
Effect of potentially dilutive ordinary shares:			
Compensation to employees	484		
Weighted average number of ordinary shares used in the computation of diluted earnings			
per share		96,721	

If the Company has the option to pay employees in shares or cash, the calculation of diluted earnings per share assumes that employee compensation will be paid in shares and is included in the weighted-average number of ordinary shares outstanding for the purpose of calculating diluted earnings per share when the potential ordinary shares have a dilutive effect. The dilutive effect of these potential ordinary shares will continue to be considered in the calculation of diluted earnings per share prior to the issuance of employee compensation shares in the following year.

23. Share-based payment arrangements

a. Share option plan of the Company

In order to attract and retain professional talents demanded, and to bring employees together and feel a sense of belonging to the Company, the Company and its subsidiary, VESP Technology Corporation ("VESP Corp.") offered a total of 2,960 thousand units and 6,387 thousand units of employee share option on January 12, 2022 and April 1, 2020, respectively, to jointly create corporate interests. In addition, to jointly create the interests of the Company and shareholders with the strategic partners and professionals needed for the business operation of VESP Corp. and its affiliated enterprises, there were 450 thousand units and 811 thousand units of share option provided for specific individuals as an incentive mechanism.

Each unit of share option can subscribe for one ordinary share of the subsidiary, Bright Future Cayman Limited ("BF Limited"), and the subscription price is RMB 1 per share. The lifetime of the share option is 0.112 year and 0.072 year, respectively.

According to the employee share subscription method and related contracts, employees shall maintain their employment status of the Company and its subsidiaries within 3 years from the signing date and gradually vest during the employment. If an employee loses his/her status as an employee, the employee shall compensate 1.5 times the total subscription price, and the amount of compensation shall be the shares of BF Limited held by him/her to be purchased by Spirox Cayman Corporation, the shareholder of BF Limited, at the original contract price as subscription price. From the capital increase base date, any share subscribed by the employees shall not be transferred within 2 years. In addition, under certain conditions, employees may request Spirox Cayman Corporation to purchase the shares of BF Limited held by them.

According to the employee share subscription method and related contracts signed with the specific person, this person must aggressively contribute to knowledge or technique required for the business operation of VESP Corp. and its affiliated enterprises within 3 years from the signing date, and this person agrees to this statement that will be fully determined by VESP Corp. If this person violates the contracts, this person shall compensate 1.5 times the total subscription price, and the amount of compensation shall be the shares of BF Limited held by this person to be purchased by Spirox Cayman Corporation, the shareholder of BF Limited, at the original contract price as subscription price. From the capital increase base date, any share subscribed by the person shall not be transferred within 2 years. In addition, under certain conditions, the specific person may request Spirox Cayman Corporation to purchase the shares of BF Limited held by the person.

	For the year ender 202		For the year ended December 31, 2021			
		Weighted-		Weighted-		
	Number of average			average		
	options	exercise price	options	exercise price		
Share option	(in thousands)	(RMB)	(in thousands)	(RMB)		
Beginning balance	7,198	\$ 1	7,198	\$ 1		
Granted	3,410	1	-	-		
Vested	-	-	-	-		
Expired	(<u>615</u>)	-		-		
Ending balance	9,993		7,198			
Weighted-average						
fair value of						
share option						
granted (RMB)	<u>\$0.075~0.079</u>		<u>\$ 0.075</u>			

The relevant information of share option are as follows:

The Company uses the Binomial Option Pricing Model ("CRR model") for the subscription of shares granted on January 12, 2022 and April 1, 2020, respectively. The input values used in the CRR model are as follows:

	January 12, 2022	April 1, 2020
Lifetime (Year)	0.112	0.072
Risk-free interest rate	2.00%	1.41%
Expected volatility	25.77%	39.58%
Expected dividend yield	-	-
Strike price (RMB)	1.000	1.000
Current price (RMB)	1.065	1.052
Fair value of share option (RMB)	0.079	0.075

The weighted-average values of the share option are RMB 0.079 and RMB 0.075 per unit, respectively.

b. Share option plan of the employee

The Company signed a treasury share transfer contract (seniority plan) with the employees of the Company and a treasury share transfer contract (performance achievement plan) with the employees of the Company in October 2020. According to the treasury share transfer method and related contracts, the main terms are as follows:

1) Seniority plan

The contract stipulates that the total number of shares to be subscribed is 4,410 thousand shares, and the number of shares to be subscribed shall be submitted within the aforesaid total number of shares on seven specific dates agreed in the contract. The subscription price is based on NT\$27 per share or the employee's subscription price of treasury shares approved by the board of directors and the shareholders' meeting, whichever is lower. The employee must maintain the current employment status of the Company and its

subsidiaries by December 31, 2022; if the employment identity is lost, the employee shall compensate the Company for the number of shares subscribed multiplied by \$10.

As of the audit report date, the employee share option plan has offered 7 times subscription of treasury shares, and the information is as follows:

Approved by Board of Directors	Base date of subscription	Shares subscribed
2021.01.29	2021.02.01	140
2021.03.25	2021.03.26	65
2021.08.11	2021.08.13	55
2022.01.20	2022.01.21	46
2022.03.23	2022.03.24	34
2022.08.10	2022.08.11	660
2022.11.08	2022.11.09	1,020

2) Performance achievement plan

The contract stipulates that the total number of shares to be subscribed is 1,065 thousand shares, and the number of shares to be subscribed shall be submitted within the maximum number of shares on five specific dates agreed in the contract. The subscription price is based on NT\$27 per share or the employee's subscription price of treasury shares approved by the board of directors and the shareholders' meeting, whichever is lower. Employees shall be current employees of the Company or its subsidiaries when receiving the share subscription.

As of the audit report date, the employee share option plan has offered 2 times subscription of treasury shares, and the information is as follows:

Approved by Board of Directors	Base date of subscription	Shares subscribed
2022.03.23	2022.03.24	13
2022.08.10	2022.08.11	35

The relevant information of the treasury share transfer contract is summarized as follows:

	Performance ac	hievement plan	Seniority plan			
	Number of	Weighted- average	Number of	Weighted- average		
For the year ended	options	exercise price	options	exercise price		
December 31, 2022	(in thousands)	(NTD)	(in thousands)	(NTD)		
Beginning balance	471	\$ 27.00	3,385	\$ 27.00		
Granted	-	-	-	-		
Vested	(48)	21.54	(1,760)	21.09		
Expired	(<u>349</u>)	21.00	(<u>705</u>)	21.00		
Ending balance	74	21.00	920	21.00		

	Performance achievement plan				Seniority plan			
	Number of	Weighted- average		Number of		Weighted- average		
For the year ended	options	exercise price		options		exercise price		
December 31, 2021	(in thousands)	(NTD)		(in thousands)		(NTD)		
Beginning balance	905	\$ 27			4,225	\$	27	
Granted	-		-		-		-	
Vested	-		-	(240)		27	
Expired	(<u>434</u>)		27	(<u>600</u>)		27	
Ending balance	471		27		3,385		27	

The extraordinary shareholders' meeting of the Company resolved for private placement of ordinary shares on November 2, 2021. Due to changes of the Company's ordinary shares, the transfer price shall be adjusted from \$27 to \$23 per share according to the formula stipulated in the share buyback for employee transfer method. And the shareholders' meeting on June 22, 2022 resolved that the transfer price of treasury shares to employees at a price lower than the average price of the actual buyback shares was adjusted from \$23 to \$21 per share.

			Unit: In th	ousands of shares
Approved by Board of Directors	Grant date	Shares issued	Fair valu	e on grant date
2021.01.29	2021.01.29	140	\$	2.32
2021.03.25	2021.03.25	45	\$	8.65
2021.08.11	2021.08.13	55	\$	3.09
2022.01.20	2022.01.20	46	\$	8.65
2022.03.23	2022.03.23	47	\$	5.00
2022.08.10	2022.08.11	695	\$	5.15
2022.11.08	2022.11.09	1,020	\$	6.01

The Company uses the Binomial Option Pricing Model and Black-Scholes Model for the share-based payment transaction granted, respectively. The input values used in the models are as follows:

	January 2021	March 2021	August 2021	January 2022
Share price on grant date	\$29.15	\$35.65	\$30.00	\$31.65
Exercise price	\$27.0	\$27.0	\$27.0	\$23.0
Expected volatility	44.880%	41.78%	43.56%	33.28%
Lifetime	0.02 year	0.02 year	0.032 year	0.036 year
Expected dividend yield	0.00%	0.00%	0.00%	0.00%
Risk-free interest rate	0.1053%	0.1099%	0.1199%	0.3907%
	March 2022	August 2022	November 2022	
Share price on grant date	\$28.00	\$26.15	\$27.00	
Exercise price	\$23.0	\$21.0	\$21.0	
Expected volatility	32.47 %	28.82 %	28.17 %	
Lifetime	0.036 year	0.028 year	0.028 year	
Expected dividend yield	0.00 %	0.00 %	0.00 %	
Risk-free interest rate	0.5614 %	0.7756 %	0.9900 %	

The compensation costs recognized in 2022 and 2021 were \$1,460 thousand and \$10,494 thousand, respectively.

24. Cash flows information

Changes in liabilities from financing activities

For the year ended December 31, 2022

			-cash nges	_				
	Janua	ary 1, 2022	ase of sing	C	ash flows	Ot	her	ember 31, 2022
Short-term borrowings	\$	206,414	\$ -	(\$	206,414)	\$	-	\$ -
Long-term borrowings		309,000	-		-		-	309,000
Guarantee deposits		1,896	-		636		-	2,532
Lease liabilities		36	 -	(36)		_	 _
	\$	517,346	\$ 	(<u></u>	205,814)	\$	_	\$ 311,532

For the year ended December 31, 2021

		Non-cash changes			
	January 1, 2021	Increase of leasing	Cash flows	Other	December 31, 2021
Short-term borrowings	\$ 746,402	\$ -	(\$ 539,988)	\$ -	\$ 206,414
Long-term borrowings	170,000	-	139,000	-	309,000
Guarantee deposits	1,841	-	55	-	1,896
Lease liabilities	338		$(\underline{}248)$	(54)	36
	<u>\$ 918,581</u>	<u>\$</u>	(<u>\$ 401,181</u>)	(<u>\$ 54</u>)	<u>\$ 517,346</u>

25. Capital management

The Company conducts capital management to ensure that the Company can be under the premise of continuous operation and maximize shareholder compensation by optimizing the balance of debt and equity. The capital management of the Company is to ensure that the sufficient financial resources are in place to meet needs of working capital, capital expenditure, research and development expenses, dividend payment, debt repayment and other operation demand within the next twelve months.

26. Financial instruments

a. Fair value of financial instruments that are not measured at fair value

The carrying amount of financial instruments not measured at fair value reasonably approaches their fair value, including cash and cash equivalents, financial assets at amortized cost, notes receivable, accounts receivable, other receivable, other non-current assets, short-term borrowing, notes payable, accounts payable, other payables, long-term borrowing and guarantee deposits (accounted as other non-current liabilities).

b.Fair value information of financial instruments that are measured at fair value on a recurring basis

1) Fair value hierarchy

December	31,	2022
----------	-----	------

Determot $51, 2022$				
	Level 1	Level 2	Level 3	Total
Financial assets				
Financial assets at FVTOCI				
-Listed shares and emerging market				
shares	\$ 15,090	\$ -	\$ -	\$ 15,090
-Unlisted shares			3,560	3,560
Total	<u>\$ 15,090</u>	<u>\$</u>	<u>\$ 3,560</u>	<u>\$ 18,650</u>
December 31, 2021				
	Level 1	Level 2	Level 3	Total
Financial assets				
Financial assets at FVTOCI				
-Listed shares and emerging market				
shares	\$ -	\$ -	\$ -	\$ -
-Unlisted shares			1,160	1,160
Total	<u>\$</u> -	<u>\$</u> -	<u>\$ 1,160</u>	<u>\$ 1,160</u>

2) Reconciliation of Level 3 fair value measurements of financial instruments

For the year ended December 31, 2022

	Financial assets at FVTOCI
Financial assets	Unlisted shares
Beginning balance	\$ 1,160
Purchase	-
Recognized in other comprehensive income (unrealized gains or losses of financial assets	
measured at FVTOCI)	2,400
Ending balance	<u>\$ 3,560</u>

For the year ended December 31, 2021

	Financial assets at FVTOCI
Financial assets	Unlisted shares
Beginning balance	\$ 7,360
Purchase	-
Recognized in other comprehensive income (unrealized gains or losses of financial assets	
measured at FVTOCI) Ending balance	$(\underline{-6,200})$ $\underline{\$-1,160}$

3) Valuation techniques and inputs applied for Level 3 fair value measurement

The fair value evaluation techniques for non-listed equity investments are as follows:

Comparable transaction method

It refers to the market transaction price and market conditions of similar investees to evaluate their fair value.

The Company's evaluation process for the fair value classified as Level 3 is carried out by using independent source data to make the evaluation results close to the market state and confirm that the evaluation result is reasonable. The evaluation parameters used by the Company on December 31, 2022 and 2021 were market quotations. When the market quotation increases (decreases) by 1%, the fair value of non-listed equity investments would increase (decrease) \$36 thousand and \$12 thousand on December 31, 2022 and 2021, respectively.

c. Categories of financial instruments

	December 31, 2022	December 31, 2021
Financial assets		
Financial assets at FVTOCI		
Assign specific equity instrument		
investment	<u>\$ 18,650</u>	<u>\$ 1,160</u>
At amortized cost		
Financial assets at amortized cost	\$ 117,619	\$ 289,970
Cash and cash equivalents	453,205	186,431
Accounts receivable, net	413,572	578,890
Notes receivable	-	17
Refundable deposits	4,655	5,542
Other receivable	<u> </u>	81,537
	<u>\$1,145,987</u>	<u>\$1,142,387</u>
Financial liabilities		
At amortized cost		
Accounts payable	\$ 148,643	\$ 255,996
Short-term borrowings	-	206,414
Other payable	51,326	49,006
Long-term borrowings	309,000	309,000
Guarantee deposits	2,532	1,896
-	<u>\$ 511,501</u>	<u>\$ 822,312</u>

d. Objective and policies of financial risk management

The Company financial risk management objective is to manage all risks that are relevant to operating activities, like market risk, credit risk and liquidity risk. In order to reduce related financial risks, the finance department of the Company is committed to identifying, assessing and avoiding market uncertainties to reduce the potential adverse effects of market changes on the financial performance of the group.

The important financial planning of the Company is reviewed by the Audit Committee and the Board of Directors in accordance with relevant regulations and internal control systems. When the financial department executes the financial plan, it strictly abides by the relevant financial operation procedures on the overall financial risk management and division of authority and responsibility.

1) Market risk

a) Foreign currency risk

The Company operates transnationally, so it is subject to currency risks arising from transactions that are relatively different from the functional currency of the Company and its subsidiaries, mainly the US dollar. The related currency risk arises from future commercial transactions and assets and liabilities recognized. The following table is the sensitivity analysis when the exchange rate of NT dollar to US dollar increases and decreases by 10%. The sensitivity analysis only includes monetary items in foreign currencies, and the conversion at the end of the period is adjusted with 10% of the exchange rate change.

Currency risk arises when future commercial transactions and assets or liabilities recognized are denominated in a foreign currency that is not the entity's functional currency. The management of the Company has established a policy, stipulating that each company in the group shall hedge its overall currency risk through the group finance department.

The Company holds investments in several foreign operations whose net assets are subject to foreign currency translation risk. Currency risk arising from the net assets of the Company's foreign operations is primarily managed through transactions denominated in the relevant foreign currency.

	Impact of	US Dollar
	2022	2021
Income	<u>\$ 41,557</u>	<u>\$ 44,050</u>

b) Interest rate risk

Due to the entities in the Company borrow funds at fixed and floating interest rates at the same time, interest rate risk is incurred. The Company manages interest rate risk by maintaining an appropriate combination of fixed and floating interest rates. The Company regularly evaluates hedging activities that are consistent with interest rate views and established risks to ensure the most cost-effective hedging strategies are adopted. Therefore, the impact of changes in interest rates at current stage is not significant, and there is not any hedging action undertook.

The carrying amount of the Company's financial assets and financial liabilities subject to interest rate risk on the balance sheet date are as follows:

	December 31, 2022	December 31, 2021
Fair value interest rate risk		
-Financial assets	\$362,619	\$289,970
-Financial liabilities	-	36
Cash flow interest rate risk		
-Financial assets	208,205	186,411
-Financial liabilities	309,000	515,414

2) Credit risk

Credit risk refers to the risk that the counterparty of the transaction defaults on contractual obligations and causes financial losses to the Company. The credit risk of the Company mainly comes from the receivables from operating activities and cash in banks from

investment activities. Operational credit risk and financial credit risk are managed separately. As of the balance sheet date, the Company's maximum exposure to credit risk due to non-performance of counter-parties' obligations mainly arise from the carrying amount of financial assets recognized in the Company's balance sheet.

Business related credit risk

The Company's outstanding accounts receivable are mainly from global customers, and most of the accounts receivable have not provided collateral or credit guarantee. Although the Company has established relevant procedures to supervise and manage and reduce the credit risk of accounts receivable, there is no guarantee that the procedures can completely and effectively eliminate credit risk and avoid losses.

As of December 31, 2022 and 2021, the accounts receivable balance of the top ten customers accounted for 58% and 72% of the Company's accounts receivable balance, respectively, and the concentration of credit risk of the remaining accounts receivable was relatively insignificant.

Financial related credit risk

The Company regularly adjusts the transaction limit according to market conditions and the financial and credit status of counterparties for the performance transactions. In addition, the Company also reduces credit risk by selecting financial institutions with good credit as transaction partners.

3) Liquidity risk

Cash flow forecast is performed by each operating entity within the group and summarized by the Group finance department. The Group finance department monitors the forecast of the Group's liquidity demand to ensure that it has sufficient funds to meet operating needs and maintain sufficient unused borrowing commitments at any time. The Group's debt financing plan is considered in these forecasts and meets the financial ratio target of the internal balance sheet.

When the remaining cash held by each operating entity exceeds the management needs of working capital, the Group finance department will invest the remaining funds in interest-bearing demand deposits, time deposits and securities. The instruments selected will be with adequate due date or sufficient liquidity to respond to the above forecast and provide sufficient movement level.

a) Liquidity and interest rate risk table of non-derivative financial liabilities

The remaining contract maturity analysis of non-derivative financial liabilities is based on the earliest date that The Company may be required to repay, and is compiled based on the undiscounted cash flows of the financial liabilities (including principal and estimated interest). Therefore, the bank loans that the Company can be required to repay immediately are within the earliest period in the table below, regardless of the probability of the bank immediately executing the right; the maturity analysis of other non-derivative financial liabilities is compiled in accordance with the agreed repayment date.

For interest cash flows paid at floating interest rates, the undiscounted interest amount is derived from the yield curve on the balance sheet date.

The following table summarizes the analysis of the Company's financial liabilities during the agreed repayment period according to the maturity date and undiscounted due amount:

		December	r 31, 2022	
	Less than 1		More than 3	
	year	1 to 3 years	years	Total
Non-derivative financial liabilities				
Short-term borrowings	\$ -	\$-	\$ -	\$ -
Accounts payable	146,971	-	-	146,971
Accounts payable-related parties	1,672	-	-	1,672
Other payable	51,326	-	-	51,326
Long-term borrowings	113,882	204,244	-	318,126
Guarantee deposits	1,355	1,177		2,532
	<u>\$ 315,206</u>	<u>\$ 205,421</u>	<u>\$</u>	\$ 520,627
		December	r 31, 2021	
	Less than 1	December	r 31, 2021 More than 3	
	Less than 1 year	December 1 to 3 years		Total
Non-derivative financial liabilities			More than 3	Total
<u>Non-derivative financial liabilities</u> Short-term borrowings			More than 3	Total \$ 206,665
	year	1 to 3 years	More than 3 years	
Short-term borrowings	year \$ 206,665	1 to 3 years	More than 3 years	\$ 206,665
Short-term borrowings Accounts payable	year \$ 206,665 250,920	1 to 3 years	More than 3 years	\$ 206,665 250,920
Short-term borrowings Accounts payable Accounts payable-related parties	year \$ 206,665 250,920 5,076	1 to 3 years	More than 3 years	\$ 206,665 250,920 5,076
Short-term borrowings Accounts payable Accounts payable-related parties Other payable	year \$ 206,665 250,920 5,076 49,006	1 to 3 years \$ - - -	More than 3 years \$ - - -	\$ 206,665 250,920 5,076 49,006

Further information on the maturity analysis of lease liabilities is as follows:

	Less than 1 year	1~5 year	More than 5 s years
Lease liabilities	<u>\$ 36</u>	\$	<u>-</u> <u>\$</u> -
b) Financing facilities			
Unsecured bank loan - Amount Used - Amount Unused	<u>December 3</u> \$ 5,0 <u>685,0</u> <u>\$ 690,0</u>	000 000	December 31, 2021 \$ 215,688 <u>1,004,312</u> <u>\$ 1,220,000</u>
Stand-by loan - Amount Used - Amount Unused	\$ 309,0 <u>\$ 309,</u> 0	_	\$ 309,000 <u>491,000</u> <u>\$ 800,000</u>

27. Transactions with related parties

In addition to those disclosed in other notes, the transactions between the Company and related parties were as follows:

a. Related party name and categories

Related party name	Related Party Categories
Spirox Corporation USA ("SCU")	Subsidiary indirectly 100% owned by the Company
VESP Technology Corporation ("VESP Corp.") (Note1)	-
Spirox Technology (Shanghai) Co., Ltd. ("Spirox Shanghai")	Subsidiary indirectly 100% owned by the Company
Spirox International Limited ("SI")	Subsidiary indirectly 100% owned by the Company
Maximo (Shanghai) Trading Co. ("Maximo Co.") (Note 2)	-
Jetek Technology Corp. ("Jetek Corp.")	Subsidiary indirectly 100% owned by the Company
BEYOND ENGINEERING CORP.("BEYOND CORP.")	Subsidiary indirectly 100% owned by the Company
Hefei Spirox Tech Corporation ("Hefei Spirox")	Subsidiary indirectly 91.73% owned by the Company
VESP Technology Co., Ltd.("VESP Ltd.")(Note 1)	-
Global Future Investment Limited("GF")(Note 1)	-

- Note 1: Bright Future Cayman Limited, a subsidiary of the Company, disposed all 75.59% shares of its subsidiary, VESP Technology Co., Ltd. on November 16, 2022, and completed the amendment registration on December 29, 2022. The above disposal of shares caused the Company loss of control over VESP Technology Co., Ltd., Global Future Investment Limited and VESP Technology Corporation, and since December 29, 2022 they are no longer subsidiaries of the Company.
- Note 2: The Company's subsidiary, Spirox Cayman Corporation, lost control of Maximo (Shanghai) Trading Co. due to the disposal of part of its shareholding on January 19, 2022, therefore it was derecognized and transferred to an investment accounted for using equity method. As Maximo (Shanghai) Trading Co. is no longer a substantial related-party, it became an affiliated enterprise of the Company. In addition, the remaining 26.46% of the shares held by Spirox Cayman Corporation were sold to Bold Lion Limited on December 1, 2022, and the amendment registration was completed on December 6, 2022. Since December 6, 2022, it was not an affiliate of the Company.
- b. Operating revenue

		For the year ended December 3		cember 31	
	Related party Caregories /				
Account item	Name		2022		2021
Sales revenue	Subsidiaries				
	Spirox Shanghai	\$	46,117	\$	139,870
	SI		18,450		74,463
	Other subsidiaries		2,224		1,165
		\$	66,791	\$	215,498
Sales return	Subsidiaries				

		For the year ended December 31	
Account item	Related party Caregories / Name	2022	2021
	SI	<u>\$ 18,425</u>	<u>\$</u>
Service revenue	Subsidiaries Other subsidiaries	<u>\$</u>	<u>\$ 150</u>
Repair and maintenance revenue	Subsidiaries		
	Other subsidiaries	<u>\$</u>	<u>\$ 151</u>

Sales to related parties are handled in accordance with the Company's general sales prices and conditions for non-related parties, and there is no major difference from ordinary customers.

c. Purchase of goods

	For the year ended December 31		
Related party Caregories / Name	2022	2021	
Other subsidiaries	<u>\$ 6,203</u>	<u>\$ 3,131</u>	

Purchase is handled according to the general purchase and conditions.

d. Accounts receivable from related parties

Account item	Related party Caregories /	December 31,	December 31,
	Name	2022	2021
Accounts receivable	Subsidiaries	237,908	\$ 191,502
	Spirox Shanghai	78,495	72,175
	SI	<u>1,751</u>	<u>1,022</u>
	Other subsidiaries	<u>\$ 318,154</u>	<u>\$ 264,699</u>
Other accounts receivable	Subsidiaries Spirox Shanghai Maximo Co. Other subsidiaries	\$ 5,628 - <u>-</u> <u>-</u> <u>-</u> <u>-</u> <u>-</u> <u>-</u> <u>-</u> <u>-</u> <u>-</u> <u></u>	\$ 4,983 2,512 <u>63</u> \$ 7,558

No guarantee was received for the outstanding accounts receivable from related parties. No allowance for losses was provided for the accounts receivable from related parties in 2022 and 2021.

e. Prepayments

	Related party Caregories /	December 31,	December 31,
Account item	Name	2022	2021
Prepayments	Subsidiaries		
	SI	<u>\$ </u>	<u>\$ 49,824</u>

Related party Caregories / Name Subsidiaries	December 31, 2022	December 31, 2021
Substatienes Spirox Shanghai	<u>\$</u>	<u>\$ 66,432</u>
Interest receivable Related party Caregories / Name Subsidiaries Spirox Shanghai Maximo Co.	<u>December 31, 2022</u> \$ - <u>-</u> <u>-</u> <u>-</u>	$\frac{\text{December 31, 2021}}{\$ 1,006}$ $\frac{\$ 28}{\$ 1,834}$
Interest income	For the year end	led December 31
Related party Caregories / Name	2022	2021
Subsidiaries	• • • •	* • • • • •
Maximo Co.	\$ 97	\$ 2,334
Spirox Shanghai	1,011	1,658
SI	-	587
VESP Corp	1,623	-
GF	1,864	<u> </u>
	<u>\$ 4,595</u>	<u>\$ 4,579</u>

f. Loans from related parties(Accounted as other accounts receivable)

The Company provides short-term unsecured loans to subsidiaries with an annual interest rate of 2.1% to 8.8%, and both agree to pay the interest together when the repayment is due.

g. Accounts payable to related parties

Account item	Related party Caregories / Name		ember 31, 2022		ember 31, 2021
Accounts payable	Subsidiaries Jetek Corp. Other subsidiaries	\$ <u>\$</u>	1,672 - 1,672	\$ <u>\$</u>	5,075 <u>1</u> <u>5,076</u>

h. Acquisition of property, plant and equipment

	For the year ended December 31		
Related party Caregories / Name	2022	2021	
Subsidiaries Other subsidiaries	<u>\$ 103</u>	<u>\$ 750</u>	

i. Disposal of property, plant and equipment

	Proc	ceeds	Gain (Los	ss) on Disposal	
	•	vear ended nber 31		e year ended ember 31	
Related party Caregories /	Decen				
Name	2022	2021	2022	2021	
Subsidiaries Other subsidiaries	<u>\$ 203</u>	<u>\$ -</u>	<u>\$</u> -	<u>\$</u>	
j. Disposal of subsidiaries					
		leration		ss) on Disposal	
		ear ended		year ended	
Related party Caregories	Decem	nber 31	Dec	ember 31	
/Name	2022	2021	2022	2021	
Subsidiaries					
GF	<u>\$ 219,600</u>	<u>\$ </u>	<u>\$ </u>	<u>\$</u>	
k.Research expenses		For the	year ended De	combor 31	
Related party Caregories /	Name	2022	year ended De	2021	
Subsidiaries	1 (unic			2021	
Other subsidiaries		<u>\$</u>	-	<u>\$ 1,600</u>	
1. Other income	<u></u>		year ended De		
Related party Caregories / Subsidiaries	Name	2022		2021	
SCU		\$	_	\$ 14,654	
Hefei Spirox		÷ 3,850)	φ 11,051 -	
Other subsidiaries		2,195		2,721	
		<u>\$ 6,045</u>		<u>\$ 17,375</u>	
m. Lease income					
Poloted porty Conserve		For the 2022	year ended De	<u>cember 31</u> 2021	
Related party Caregori Subsidiaries		2022		2021	
Other subsidiaries		<u>\$ 1,064</u>	Į	<u>\$</u>	
n.Remuneration to key managen	nent personnel				
Short-term employee benefits Share-based payment		2022 \$ 26,772 	<u><u></u></u>	2021 \$ 30,696	
		<u>\$ 28,918</u>	5	<u>\$ 30,696</u>	

The compensation of directors and other key management personnel were determined by the Remuneration Committee based on personal performance and the market trend.

28. Assets Pledged as Collateral or for security

The following assets have been provided as collateral for financing loans:

	December 31, 2022	December 31, 2021
Pledged time deposits (Accounted as financial assets at amortized cost)	\$117,619	\$289,970
Refundable deposits (Accounted as other non-current assets)	4,655	5,542
Property, plant and equipment	483,176	486,991
	<u>\$605,450</u>	<u>\$782,503</u>

29. Significant Subsequent Events

The Company invested \$10,000 thousand and jointly invested in SCube Technologies Co., Ltd. with Southport Corporation in January 2023 to develop business opportunities of compound semiconductor testing. The Company holds 33.26% of the shareholding.

30. Significant assets and liabilities denominated in foreign currencies

The following information is presented in the aggregate in foreign currencies other than the functional currency of the Company. The disclosed exchange rates refer to the exchange rates converted from these foreign currencies to the functional currencies. Assets and liabilities denominated in foreign currencies that have a significant effect are as follows:

			(In thousands of foreign currencies					
	Foreign currency		Exchange rate	Carry	ying amount			
December 31, 2022								
Monetary items of financial assets								
USD	\$	15,816	30.71	\$	485,709			
EUR		1,790	32.72		58,569			
JPY		201,814	0.2324		46,901			
Subsidiaries for using equity method								
USD		21,655	30.71		665,015			
Monetary items of financial liabilities								
USD		2,284	30.71		70,142			
JPY		229,945	0.2324		53,439			
December 31, 2021								
Monetary items of financial assets								
USD	\$	22,245	27.68	\$	615,741			
EUR		3,738	31.32		117,074			
JPY		106,042	0.2405		25,503			
RMB		12,191	4.344		52,958			

	Foreign currency	Exchange rate	Carrying amount
Subsidiaries for using equity			
method			
USD	18,816	27.68	520,823
Monetary items of financial liabilities			
USD	6,331	27.68	175,242
EUR	2,523	31.32	79,020
JPY	79,000	0.2405	19,000

Note: The exchange rates are the amount converted from one unit of foreign currency to New Taiwan dollars.

For the year ended December 31, 2022 and 2021, net foreign currency exchange gains (losses) were \$59,562 thousand and (\$13,367) thousand, respectively. Due to the various types of functional currencies, it is not able to disclose the exchange profits and losses according to the foreign currencies of each significant impact.

31. <u>Separately disclosure items</u>

- a. Information on significant transactions and b. information on investees;
 - 1) Financing provided to others: Table 1.
 - 2) Endorsements/ guarantees provided: Table 2.
 - 3) Marketable securities held: Table 3.
 - 4) Marketable securities acquired and disposed of at costs or prices at least NT\$300 million or 20% of the paid-in capital: None.
 - 5) Acquisition of individual real estate at costs of at least NT\$300 million or 20% of the paid-in capital: None.
 - 6) Disposal of individual real estate at prices of at least NT\$300 million or 20% of the paid-in capital: None.
 - 7) Total purchases from or sales to related parties amounting to at least NT\$100 million or 20% of the paid-in capital: Table 4.
 - 8) Receivables from related parties amounting to at least NT\$100 million or 20% of the paid-in capital: Table 5.
 - 9) Trading in derivative instruments: None.
 - 10) Information on investees (excluding any investee company in Mainland China): Table 6.
- c. Information on investments in Mainland China Information on any investee company in Mainland China, showing the name, principal business activities, paid-in capital, method of investees, inward and outward remittance of funds, ownership percentage, net income of investees, investment income or loss, carrying amount of the investment at the end of the period, repatriations of investment income, and limit on the amount of investment in Mainland China area: Table 7.
- d. Information of major shareholders: List all shareholders with ownership of 5% or greater showing the name of the shareholder, the number of share owned, and percentage of ownership of each shareholder: Table 8.

SPIROX CORPORATION Financing Provided to Others For the Year Ended December 31, 2022

No. (Note Fir 1)	inancing company		Financial	Related	Maximum	D I							Co	ollateral	Financing limits	Financing
(Note Fir	inancing company		Financial	Related										Jiluterui	I manenis minus	Financing
	inancing company					Balance at	A (11 1		Nature of	Transaction	Reasons for	A 11 C			for each	company's total
		Counterparty	statement	party	balance for the	December 31,	Actual drawdown	Interest rate	financing	amounts	short-term	Allowance for	-		borrowing	financing amount
- /	0 1 5	1 5	account	(Note	period	2022	amounts		(Note 4)	(Note 5)	financing	impairment loss	Item	Value	company	limits
			(Note 2)	9)	(Note 3)	(Note 8)			(11000 1)	(110000)	(Note 6)				(Note 7)	(Note 7)
0 Spi	pirox Corporation	Spirox	Other	Y	\$ 117,560	\$ -	\$ -	4.70%	Short-term	\$ -	Operating	\$ -	_	\$ -	\$ 417,048	\$ 834,096
		Technology	receivables						financing		capital					,
		(Shanghai)							0		1					
		Co., Ltd.														
		Spirox	Other	Y	93,884	-	-	4.70%	Short-term	-	Operating	-	_	-	417,048	834,096
		Internationa	receivables		,				financing		capital				- ,	,
		l Limited							8							
		Global Future	Other	Ν	48,323	46,065	46,065	4.70%	Short-term	-	Operating	-	_	-	417,048	834,096
		Investment	receivables		.0,020	10,000	10,000		financing		capital				,0.10	00 1,09 0
		Limited							8							
		VESP	Other	Ν	100,000	100,000	100,000	2.10%	Short-term	-	Operating	-	_	-	417,048	834,096
		Technology	receivables		100,000	100,000	100,000	2.1070	financing		capital				,0.10	00 1,07 0
		Corporation	10001140105						innanenig		oupitui					
1 Spi	pirox Cayman	Spirox	Other	Y	144,968	138,195	138,195	4.70%	Short-term	-	Operating	-	_	-	556,883	779,636
	Corporation	Technology	receivables	_	,,				financing		capital				,	,
	corporation	(Shanghai)	10001/40105						innanenig		oupitui					
		Co., Ltd.														
2 Sha	hanghai Infinet	Spirox	Other	Y	27,036	-	_	4.70%	Short-term	-	Operating	-	_	-	76,610	76,610
	Technology Co.,	Technology	receivables	-	27,000				financing		capital				, 0,010	, 0,010
	Ltd.	(Shanghai)	recervations						interioring		cupitui					
_	2.01	Co., Ltd.														
3 HII	IBON	VESP	Other	Ν	140,000	-	-	4.70%	Short-term	-	Operating	-	_	-	351,401	351,401
	INVESTMENT	Technology	receivables		,				financing		capital					,
	CORPORATION	Corporation							8							
		Spirox	Other	Y	61,420	61,420	61,420	4.70%~7.3%	Short-term	-	Operating	-	_	-	351,401	351,401
		Internationa	receivables		- , -	- , -	- , -		financing		capital				, -	,
		l Limited							6							
		VESP	Other	Ν	156,030	-	-	4.70%	Short-term	-	Operating	-	_	-	351,401	351,401
		Technology	receivables		,				financing		capital				,	,
		Co., Ltd.							U							
		Spirox	Other	Y	96,645	15,355	15,355	4.70%	Short-term	-	Operating	-	_	-	351,401	351,401
		Cayman	receivables		,	,	,		financing		capital				,	,
		Corporation														
		Spirox	Other	Y	198,360	198,360	-	4.00%	Short-term	-	Operating	-	_	-	351,401	351,401
		Technology	receivables			•			financing		capital					
		(Shanghai)									_					
		Co., Ltd.														
4 VE	ESP Technology	VESP	Other	Y	47,099	-	-	4.70%	Short-term	-	Operating	-	_	-	-	-
	Corporation	Technology	receivables						financing		capital					
	-	Co., Ltd.									_					
		Global Future	Other	Y	47,904	-	-	3.00%	Short-term	-	Operating	-	_	-	-	-
		Investment	receivables						financing		capital					
		Limited									_					

Note 1: The numbers filled in are as follows:

(1) The Company is '0'.

(2) The subsidiaries are numbered in order starting from '1'.
 Note 2: Fill in the name of account in which the loans are recognised, such as receivables-related parties, current account with shareholders, prepayments, temporary payments, etc.

Note 3: The maximum balance of funds loaned to others in the current year.

Note 4: The nature of loans shall be filled in as a business transaction or a need for short-term financing.

Note 5: If the nature of loans is a business transaction, the transaction amount shall be filled in. The business transaction amount refers to the transaction amount between the creditor and the borrower in the most recent year. Note 6: If the nature of loans is a need for short-term financing, the reason and purpose of the loan shall be specified, such as repayment of loans, purchase of equipment, business turnover, etc.

(To be continued on the next page)

Table 1

Unit: In thousands of NT dollars, unless specified otherwise

(Continued from the previous page)

- Note 7:(1) The total amount of loans shall not exceed 40% of the Company's net worth; the total amount of loans to companies or entities that have short-term financing needs shall not exceed 30% of the Company's net worth; individual loans amount shall not exceed 15% of the Company's net worth.
 - (2) The Company's subsidiary Spirox Cayman Corp. ("SCC") is limited to a total loan amount of no more than 40% of the SCC's net worth. Loans lending to subsidiaries that directly and indirectly hold 100% of the voting shares, or to the parent company or subsidiaries of the parent company that directly and indirectly hold 100% of the voting shares, are not limited to the amount restrictions in the preceding paragraphs. However, the amount of individual loans is limited to no more than 50% of the SCC's net worth, and the total amount of loans is limited to no more than 70% of the Company's net worth.
 - (3) The Company's subsidiary Shanghai Infinet Technology Co., Ltd. ("Infinet") is limited to a total loan amount of no more than 40% of the Infinet's net worth to companies or entities that need short-term financing, and the amount of individual loans is no more than 40% of the Infinet's net worth. If a 100% owned subsidiary of Infinet's parent company needs short-term financing due to material procurements or operational turnover needs, the total amount of loans shall not exceed 50% of the Infinet's net worth, and the amount of individual loans shall not exceed 50% of the Infinet's net worth.
 - (4) The Company's subsidiary Spirox Technology (Shanghai) Co., Ltd. ("Spirox Shanghai") is limited to a total loan amount of no more than 40% of the Spirox Shanghai's net worth to companies or entities that need short-term financing, and the amount of individual loans is no more than 40% of the Spirox Shanghai's net worth. Loans lending to subsidiaries that directly and indirectly 100% of the voting shares owned by the parent company, the individual loan amount is limited to no more than 50% of the Spirox Shanghai's net worth. (5) The Company's subsidiary HIBON INVESTMENT CORPORATION ('HIBON') is limited to a total loan amount of no more than 40% of the HIBON's net worth to companies or entities that need short-term financing, and the amount of individual loans is no more than 40% of the HIBON's net worth.
- Note 8: The amounts of funds to be loaned to others which have been approved by the Board of Directors of a public company in accordance with Article 14, Item 1 of "Regulations Governing Loaning of Funds and Making of Endorsements/Guarantees by Public Companies" should be included in its published balance of loans to others at the end of the reporting period to reveal the risk of loaning the public company bears, even though they have not yet been appropriated. However, this balance should exclude the loans repaid when repayments are done subsequently to reflect the risk adjustment. In addition, if the Board of Directors of a public company has authorized the Chairman to loan funds in instalments or in revolving within certain lines and within one year in accordance with Article 14. Item 2 of the "Regulations" Governing Loaning of Funds and Making of Endorsements/Guarantees by Public Companies", the published balance of loanis of the reporting period should also include these lines of loaning approved by the Board of Directors, and these lines of loaning should not be excluded from this balance even though the loans are repaid subsequently, for taking into consideration that they could be loaned again thereafter.
- Note 9: Bright Future Cayman Limited, a subsidiary of the Company, disposed all 75.59% shares of its subsidiary, VESP Technology Co., Ltd. on November 16, 2022, and completed the amendment registration on December 29, 2022. The above disposal of shares caused the Company loss of control over VESP Technology Co., Ltd., Global Future Investment Limited and VESP Technology Corporation, and since December 29, 2022 they are no longer subsidiaries of the Company's funds lent to Global Future Investment Limited and VESP Technology Corporation were recovered in February and March, 2022, respectively.

SPIROX CORPORATION Endorsements/Guarantees Provided For the Year Ended December 31, 2022

		Endorsee/Guaran	tee	Limit on				Amount of	Ratio of	Maximum	Guarantee		Guarantee
No. (Note 1)	Name of endorser/ guarantor	Company name	Relationship (Note 2,8,9)	endorsements/guarantees amount provided to each	Maximum amount endorsed/guaranteed during the period (Note 4)	Ending Balance o endorsements/ guarantees (Note 5)	f Amount actually drawn (Note 6)	Amount of endorsements/ guarantees collateralized by Property	accumulated endorsement/ guarantee to net equity per latest financial statements	endorsements/ Guarantees amount allowable (Note 3)	provided by parent	Guarantee provided by a subsidiary (Note 7)	provided to subsidiaries in Mainland China (Note 7)
0	Spirox Corporation	Spirox International Limited	2	\$ 1,390,160	\$ 257,720	\$ 245,680	\$ 93,933	\$ -	8.84%	\$ 1,390,160	Y	N	N
		Spirox Technology (Shanghai) Co., Ltd.	2	1,390,160	250,588	199,656	38,711	117,619	7.18%	1,390,160	Y	Ν	Y
		VESP Technology Corporation (Note11)	2	-	354,430	337,420	143,509	-	12.14%	-	Ν	N	Ν
		Maximo (Shanghai) Trading Co.	2	-	540,720	132,240	-	-	4.76%	-	Ν	Ν	Y
		VESP Technology Co., Ltd. (Note10)	2	-	132,020	127,540	71,227	-	4.59%	-	Ν	N	Y
		Jetek Technology Corp.	2	1,390,160	45,000	45,000	13,432	-	1.62%	1,390,160	Y	Ν	Ν
		Global Future Investment Limited	2	-	55,410	-	-	-	-	-	Ν	N	Ν
1	Spirox Technology (Shanghai) Co., Ltd.	VESP Technology Co., Ltd.	4	-	67,590	66,120	18,073	-	2.38%	-	Ν	N	Y

Note 1: The numbers filled in for the endorsements/guarantees provided by the company or subsidiaries are as follows:

(1) The Company is '0'.

(2) The subsidiaries are numbered in order starting from '1'.

Note 2: Relationship between the endorser/guarantor and the party being endorsed/guaranteed is classified into the following seven categories; fill in the number of category each belongs to: (1) Having business relationship.

(2) The endorser/guarantor parent company directly or indirectly owns more than 50% voting shares of the endorsed/guaranteed company.

(3) The endorsed/guaranteed parent company directly or indirectly owns more than 50% voting shares of the endorser/guarantor subsidiary.

- (4) The parent company directly or indirectly owns more than 90% voting shares of the companies that make endorsements/guarantees for each other.
- (5) Due to joint venture, all capital contributing shareholders make endorsements/guarantees to the endorsed/guaranteed company in proportion to its ownership.
- (6) The parent company fulfills its constructual obligations by providing mutual endorsements/guarantees for another company in the same industry or for joint builders for purpose of undertaking a construction project.
- (7) Companies in the same industry provide among themselves joint and several security for a performance guarantee of a sales contract for pre-construction homes pursuant to the Consumer Protection Act for each other.
- Note 3: Spirox Corporation's endorsement/guarantee limit for a single enterprise shall not exceed 50% of the net worth of Spirox Corporation's latest balance sheets. For subsidiaries that directly or indirectly hold 100% of the voting shares, the endorsement/guarantee amount shall not exceed 50% of the net worth of Spirox Corporation's latest balance sheets. Spirox Shanghai's endorsement/guarantee limit for subsidiaries that directly or indirectly hold non-100% of the voting shares shall not exceed 50% of the net worth of Spirox Shanghai's latest balance sheets, and that for a single enterprise shall not exceed 20% of the net worth of Spirox Shanghai's latest balance sheets.
- Note 4: The maximum balance of endorsements/guarantees for others in the current year.
- Note 5: As of the end of the year, any of endorsement/guarantee contract signed by the Company with the bank or the amount of the bill was approved, the Company began to bear the endorsement or guarantee responsibility; other related endorsements/guarantees shall be included in the balance of endorsements and guarantees.
- Note 6: The actual usage amount of the endorsed/guaranteed company within the scope of the endorsement/guarantee balance shall be filled in.
- Note 7: Y' shall be filled in only for the endorsements/guarantees of the listed (OTC-listed) parent company to its subsidiaries, the subsidiaries to the listed (OTC-listed) parent company and the locations in the Mainland China. Note 8: The Company had loss of control over Maximo (Shanghai) Trading Co. on January 19, 2022, therefore it was derecognized from the subsidiaries of the Company and transferred to an affiliated enterprise. As an affiliate, it is not qualified for
- endorsement/guarantee, the Company has implemented the improvement plan of endorsement/guarantees on December 30, 2022, and reported it to the Board of Directors on January 11, 2023. Note 9: Bright Future Cayman Limited, a subsidiary of the Company, disposed of all 75.59% shares of its subsidiary, VESP Technology Co., Ltd. on November 16, 2022, and completed the amendment registration on December 29, 2022. The above disposal of shares caused the Company loss of control over VESP Technology Co., Ltd., Global Future Investment Limited and VESP Technology Corporation, since December 29, 2022 they are no longer subsidiaries of the Company and not qualified for endorsement/guarantee. The Company's improvement plan for VESP Technology Co., Ltd. and VESP Technology Co., Ltd. were continuously reported to the Board of Directors on January 11 and March 23, 2023. Of which, the Company's endorsement/guarantee amount for VESP Technology Corporation had been submitted to the Board of Directors on March 23, 2023 for the full recovery. In addition, the Company's endorsement/guarantee amount for VESP Technology Co., Ltd. had been submitted to the Board of Directors on March 23, 2023 to recover USD 2 million (NT\$61,420 thousand), and the balance amount of RMB 15 million (NT\$66,120 thousand) is subject to the alteration of improvement plan schedule. Spirox Technology (Shanghai) Co., Ltd.'s endorsement/guarantee amount for VESP Technology Co., Ltd. had been reported to the Board of Directors on March 23, 2023 to change the improvement plan schedule.

Table 2

Unit: In thousands of NT dollars, unless specified otherwise

SPIROX CORPORATION Marketable Securities Held December 31, 2022

				December 31, 2022					
Holding company name	Type and name of marketable securities	Relationship with the holding company	Financial statement account	Number of shares	Carrying amount (Foreign currencies in Thousands)	Percentage of Ownership	Fair va (Foreign cu in Thous	arrencies (ands)	Note
Spirox Corporation	SILICON-BASED MOLECULAR	_	Non-current financial assets measured at	4,000,000	\$ 3,560	10.69%	\$	3,560	_
	SENSORING TECHNOLOGY CO., LTD., stock		fair value through other comprehensive income						
	National Petroleum Co., Ltd., stock	_	Non-current financial assets measured at fair value through other comprehensive income	293,000	15,090	0.09%		15,090	_
HIBON INVESTMENT CORPORATION	Spirox Corporation, stock	Parent company of HIBON INVESTMENT CORPORATION	Non-current financial assets measured at fair value through other comprehensive income	355,030	8,787	0.30%		8,787	-
	DIGITIMES INC., stock	_	Non-current financial assets measured at fair value through other comprehensive income	315,000	14,729	1.60%		14,729	_
Spirox Cayman Corporation	Xjet Ltd., stock	_	Non-current financial assets measured at fair value through other comprehensive income	40,970	USD 4.10	0.24% of common stock	USD	4.10	—
	Movella, Inc., stock	_	Non-current financial assets measured at fair value through other comprehensive income	704,994	USD 451.20	8.06% of Series B preferred stock	USD	451.20	—
	Movella, Inc., stock	_	Non-current financial assets measured at fair value through other comprehensive income	176,248	USD 112.80	1.34% of Series C preferred stock	USD	112.80	—
	PATH, stock	—	Non-current financial assets measured at fair value through profit or loss	870	USD 11.06	-	USD	11.06	_
	PTON, stock	_	Non-current financial assets measured at fair value through profit or loss	1,430	USD 11.35	-	USD	11.35	_
Spirox Technology (Shanghai) Co., Ltd.	Union Semiconductor (Hefei) Co., Ltd., stock	_	Non-current financial assets measured at fair value through profit or loss	17,000,000	RMB 146,710	2.04%	RMB	146,710	—

Note: Renamed from Mcube Inc. to Movella Inc., and effective from September 20, 2021.

Table 3

Unit: In thousands of NT dollars, unless specified otherwise

SPIROX CORPORATION Total Purchases From or Sales to Related Parties Amounting to At Least NT\$100 Million or 20% of the Paid-in Capital For the Year Ended December 31, 2022

Table 4

Company name	Related party	Relationship		Transact	on details		Transactions with terms different from others (Note 1)			otes/accounts receiva	Note (Note 2)	
			Purchase/ sale	Amount	% to total	Payment terms	Unit price	Payment terms	End	ing balance	% to total	(Note 2)
Spirox International	Spirox Technology	Same ultimate parent	Sales	\$ 150,906	7.30%	Net 60 days	\$ -	—	\$	241,718	47.75%	
Limited	(Shanghai) Co., Ltd.	company				from the end of						
						the month						
VESP Technology Co.,	Spirox Technology	Same ultimate parent	Sales	\$ 283,489	13.71%	Net 60 days	\$ -	—	\$	128,750	25.43%	Note 4
Ltd.	(Shanghai) Co., Ltd.	company				from the end of						
						the month						

Note 1: If terms of related party transactions conditions are different from third-party transactions, the differences and reasons shall be stated in the columns of unit price and payment terms.

Note 2: In case related-party transaction terms involve advance receipts (prepayments) transactions, explain in the note the reasons, contractual provisions, related amounts, and differences in types of transactions compared to third-party transactions.

Note 3: Paid-in capital refers to the paid-in capital of the parent company. If the issuer's share has no par value or the par value per share is not NT\$10, the transaction amount requirement of 20% of the paid-in capital shall be calculated on the basis of 10% of the equity attributable to the owner of the parent company on the balance sheet.

Note 4: Bright Future Cayman Limited, a subsidiary of the Company, disposed all 75.59% shares of its subsidiary, VESP Technology Co., Ltd. on November 16, 2022, and completed the amendment registration on December 29, 2022. The above disposal of shares caused the Company loss of control over VESP Technology Co., Ltd., Global Future Investment Limited and VESP Technology Corporation, and since December 29, 2022 they are no longer subsidiaries of the Company.

Unit: In thousands of NT dollars, unless specified otherwise

SPIROX CORPORATION Receivables from Related Parties Amounting to At Least NT\$100 Million or 20% of the Paid-in Capital December 31, 2022

Table 5

					Turnover rate		Ove	rdue	Amount	t received in	Allowand	e for
Company name	Related Party	Relationship	Endi	ing balance	(Note 1) Amount		Amount	Actions taken	subsequent period (Note 2)		impairmer	
Spirox Corporation	Spirox Technology	Subsidiary	\$	237,908	21.48%	\$	235,549	_	\$	7,674	\$	-
	(Shanghai) Co., Ltd.											
Spirox International Limited	Spirox Technology	Same ultimate		241,718	75.14%		207,860	—		17,305		-
	(Shanghai) Co., Ltd.	parent company										

Note 1: Other accounts receivable - related parties are not included in the calculation of turnover rate.

Note 2: The amount received in subsequent period as of March 23, 2023.

Unit: In thousands of NT dollars, unless specified otherwise

SPIROX CORPORATION Name, Location and Related Information of the Investees (excluding investees in Mainland China) For the Year Ended December 31, 2022

Table 6

					Investme	nt amour	ıt	Balance	at the end of the	he period			Decomized	
Investor	Investee	Location	Major businesses and products		nber 31, 2022		mber 31, 2021	Shares (in thousands)	Percentage of ownership (%)	Carrying amount		t income (loss) f the investee	Recognized investment income (loss) (Note 1)	Note
Spirox Corporation	HIBON INVESTMENT CORPORATION	Taiwan	General investment	\$	393,272	\$	393,272	53,000,000	100	\$ 869,116	\$	153,537	\$ 156,194	
	VESP Technology Corporation	Taiwan	IC verification service		-		200,000	-	-	-	(79,835)	(18,085)	(Note 3 and 4)
HIBON INVESTMENT CORPORATION	Spirox Cayman Corporation BEYOND ENGINEERING CORP.	Cayman Islands Taiwan	General investment Electronic material retailing		222,847 1,472		308,641 57,499	9,000,000 397,296	60 100	665,015 (1,402)) (333,436 6,597)	333,436 (Note 2)	
	Spirox Cayman Corporation Jetek Technology Corp.	Cayman Islands Taiwan	General investment Semiconductor test equipment sales and solution provision		197,406 64,357		228,272 64,357	6,000,000 3,000,000	40 100	445,506 43,407		333,436 4,563	(Note 2) (Note 2)	
Spirox Cayman Corporation	Spirox International Limited	Hong Kong	International trade	USD	7,751	USD	7,751	60,147,500	100	88,383	(5,409)	(Note 2)	
	Spirox Corporation U.S.A.	America	Agency of semiconductor equipment and warehousing logistics	USD	1,674	USD	1,674	8,000	100	5,049	(666)	(Note 2)	
VESP Technology Co., Ltd.	Bright Future Cayman Limited Global Future Cayman Limited		General investment General investment	USD	9,549 -	USD	5,970	66,039,392	87.08	318,718	(316,741 63,853)	(Note 2) (Note 2)	(Note 4)
Global Future Cayman Limited	VESP Technology Corporation	Taiwan	IC verification service		-		-	-	-	-	(79,835)	(Note 2)	(Note 3 and 4)
Hefei Spirox Tech Corporation	Excellent Future Limited	Cayman Islands	General investment		-		-	-	100	-		-	-	

Note 1: The investment income (losses) recognized in the current period have been considered the impact of unrealized gains and losses from intercompany transactions.

Note 2: The income of the investee company has been included in its investment company, and will not be expressed separately here to avoid confusion.

Note 3: It was an adjustment of the Group's organizational structure. Since March 31, 2022, 100% of the equity has been transferred from Spirox Corporation to Global Future Cayman Limited.

Note 4: Bright Future Cayman Limited, a subsidiary of the Company, disposed all 75.59% shares of its subsidiary, VESP Technology Co., Ltd. on November 16, 2022, and completed the amendment registration on December 29, 2022. The above disposal of shares caused the Company loss of control over VESP Technology Co., Ltd., Global Future Investment Limited and VESP Technology Corporation, and since December 29, 2022 they are no longer subsidiaries of the Company.

Unit: In thousands of NT dollars, unless specified otherwise

SPIROX CORPORATION Information on Investment in Mainland China For the Year Ended December 31, 2022

				Accumulated	Investment flo per	ows during the	Accumulated outflow					
Investee company	Main businesse and products	Total amount of paid-in capital (Foreign currencies in Thousands)	Method of investment (Note 1)	outflow of investment from Taiwan as of January 1, 2022 (Foreign currencies in Thousands)	Outflow	Inflow	of investment from Taiwan to Mainland China as of December 31, 2022 (Foreign currencies in Thousands)	Net income (loss) of investee as of December 31, 2022	Ownership through direct or indirect investment	Investment income (loss) for the year ended December 31, 2022(Note 2)	Carrying value as of December 31, 2022	Accumulated inward remittance of earnings as of December 31, 2022
(Shanghai) Co.,	Development, design, production and sales	\$ 205,065	2 (Spirox Cayman Corporation)	\$ 205,065	\$ -	\$ -	\$ 205,065	\$ 87,168	100%	\$ 92,908 (Note 2(2)B)	\$ 285,746	\$ -
Ltd. Shanghai Infinet Technology Co., Ltd.	of IC software Computer parts, computer testing, electronic	51,952	1	51,952	-	-	51,952	(25,837)	100%	(25,837) (Note 2(2)B)	153,220	-
	components Fast moving consumer goods agency and	134,937	2 (Spirox Cayman Corporation)	137,520	-	-	137,520	(123,770)	-	(3,007) (Note 2(2)C)	-	-
e	distribution IC verification service	429,380	2 (Bright Future Cayman Limited)	180,000	-	-	180,000	(155,770)	-	(127,824) (Note 2(2)B)	-	-
Hefei Spirox Tech Corporation	Development, design, production and sales of IC software	4,648	3 (Shanghai Infinet Technology Co., Ltd.)	-	-	-	-	(28,377)	91.73%	(26,041) (Note 2(2)B)	106,654	-

Accumulated investment in Mainland China as of December 31, 2022 (Foreign currencies in Thousands)	Investment amounts authorized by Investment Commission, MOEA (Foreign currencies in Thousands)	Upper limit on investment authorized by the Investment Commission, MOEA
\$ 574,537	\$ 951,654	\$ 1,668,192

Note 1: Investment methods are classified into the following three categories; fill in the number of category each case belongs to:

(1) Direct investment in the Mainland China.

(2) Indirect investment in Mainland China through companies registered in a third region (the investment companies in the third region shall be specified).(3) Others.

Note 2: In the column of investment income or loss for the year ended December 31, 2022:

(1) It should be indicated if the investee was still in the incorporation arrangements and had not yet any profit or loss during this period.

(2) Indicated the basis for investment profit or loss recognition in the number of one of the following four categories:

A. Financial statements are audited and attested by an international accounting firm which has cooperative relationship with accounting firm in R.O.C.

B. Financial statements are audited and attested by R.O.C. parent company's CPA.

C. Financial statements are prepared by the internal and not audited by an accountant.

D. Financial statements are audited by an accountant

Note 3: New Taiwan Dollar is presented in this table.

Table 7

Unit: In thousands of NT dollars, unless specified otherwise

SPIROX CORPORATION Information of Major Shareholders December 31, 2022

Table 8

	Shares	
Name of major shareholders	Total Shares Owned	Ownership Percentage
Qin, Jia-qi	12,479,000	10.50%
Ji-pin Investment Co., Ltd.	9,766,000	8.22%
Jun-yue Investment Co., Ltd.	8,835,000	7.44%
Xi-wei Investment Co., Ltd.	8,330,000	7.01%
MPI CORPORATION	7,000,000	5.89%

- Note 1: The major shareholders' information was derived from the data that the Company issued common shares (including treasury shares) and preference shares in dematerialized form which were registered and held by the shareholders above 5% on the last operating date of each quarter and was calculated by Taiwan Depository & Clearing Corporation. The share capital which was recorded in the financial statements may differ from the actual number of shares issued in dematerialized form because of a different calculation basis.
- Note 2: If the aforementioned data contains shares which were held in trust by the shareholders, the data disclosed is the settlor's separate account for the fund set by the trustee. As for the shareholder who reports share equity as an insider whose shareholding ratio is greater than 10% in accordance with Securities and Exchange Act, the shares include the self-owned shares and shares held in trust, and at the same time, the shareholder has the power to decide how to allocate the trust assets. The information on the reported share equity of insider is provided in the "Market Observation Post System".

Spirox Corporation

Chairman : Peter Chin







Spirox Corporation

No. 95, Shuiyuan St., Hsinchu City 300042, Taiwan TEL 886 3 573 8099 FAX 886 3 573 7799 www.spirox.com